

DS GASOLINE ILLUSTRATED PARTS LIST



4152 WASHINGTON ROAD P.O. Box 204658 AUGUSTA, GEORGIA 30917-4658 USA

TELEPHONE: 706-863-3000

TELEX 54-5444

FACSIMILE: 706-860-7231

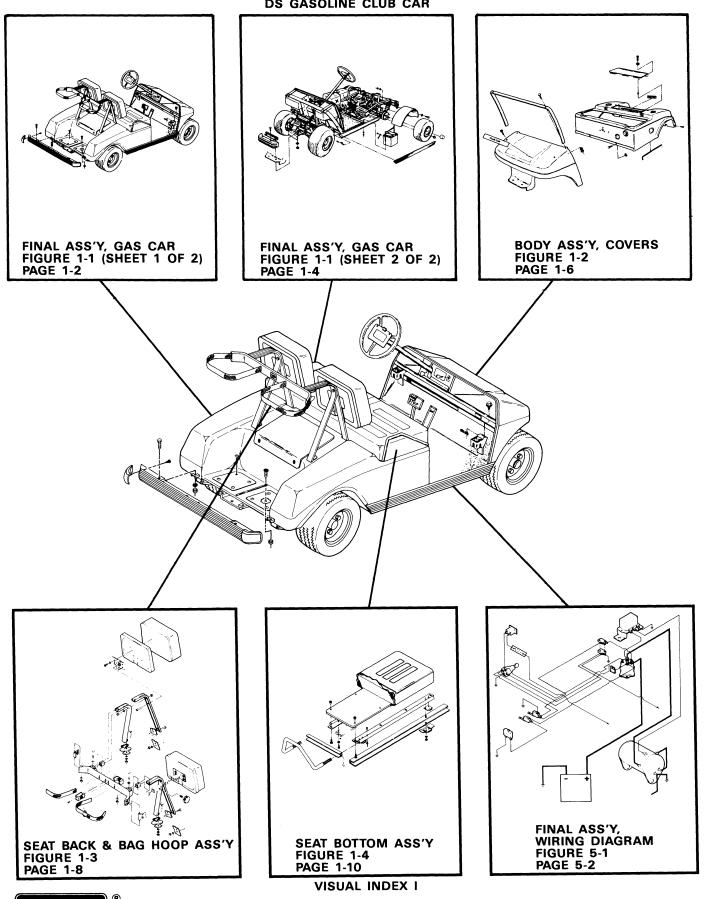
MANUAL NUMBER 1014475 ISSUE DATE OCTOBER 1991 1091D1091A

WARNING

This manual to be used for identification and ordering of service parts only. Be sure to read and use the maintenance and service manual for any repair.

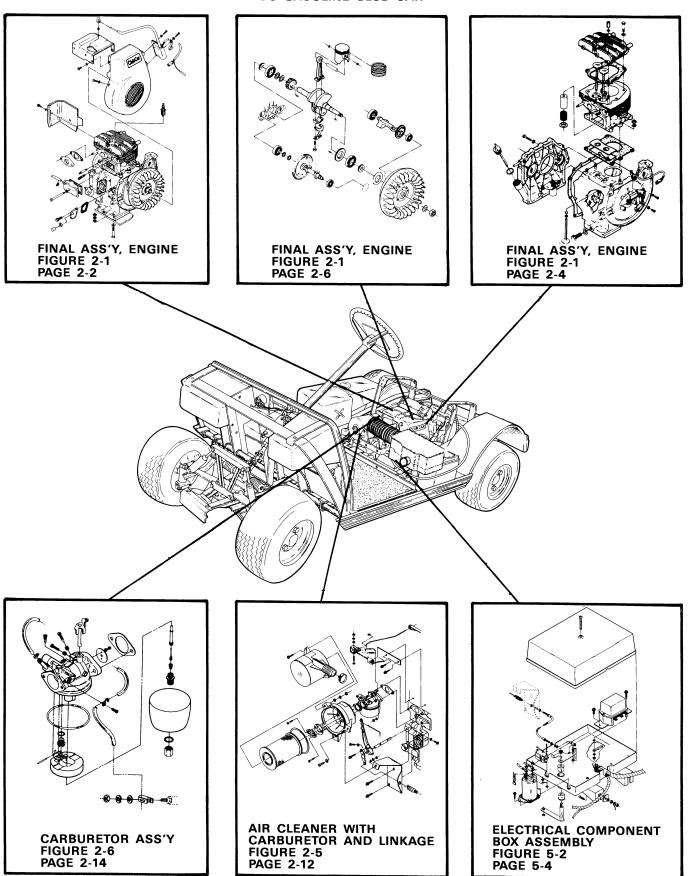
CONTENTS

VISUAL IND	EX	iii
	TRIM GROUP SECTI . Final Assembly, Gas Car. Sheet 1 of 2	ON I 1-2
		-
		1-3
	. Final Assembly, Gas Car. Sheet 2 of 2	1-4
		1-5
	Body Assembly, Covers — Front and Rear	1-6
	One Deal and Deallem Assemble	1-7
•	3. Seat Back and Bag Hoop Assembly	1-8 1-9
•	Coat Pottom and Armrost Assambly	1-10
	l. Seat Bottom and Armrest Assembly	1-10
·		1-11
POWER TRA	AIN GROUP SECTION	II NO
Figure 2-1	. Final Assembly, Engine	2-2
Listing		2-3
Figure 2-1	. Final Assembly, Engine	2-4
Listing		2-5
Figure 2-1	. Final Assembly, Engine	2-6
		2-7
Figure 2-2	2. Drive Clutch	2-8
•		2-9
Figure 2-3	B. Driven Clutch	2-10
		2-10
-	1. Muffler Assembly	2-11
		2-11
- ,	5. Air Cleaner W/Carburetor and Linkage	2-12
	J	2-13
	6. Carburetor Assembly	2-14
	J	2-15
	7. Generator/Starter	2-16
	<u></u>	2-17
	B. Transmission Assembly	2-18
]	2-18
•	9. Drive Unit	2-20
•]	
	10. F & R Shifter Assembly	
]	
	11. Inner Frame Assembly	
	12. Fuel System Assembly	
	12. Fuel System Assembly	
		2-21
	ON AND STEERING GROUP SECTION	
Figure 3-	1. Steering Column Assembly	3-2
Listing]	3-3
Figure 3-	1. Steering Assembly	
Listing	9	
	2. Front Suspension Assembly	
	g	
•	3. Rear Suspension Assembly	
Listin	g	3-9
RRAKE SY	STEM AND PEDAL GROUP SECTION	ON IV
	1. Brake Cluster, Right Hand and Left Hand	
l ietin	9	4-3
	2. Brake Pedal and Cable Assembly	
•	Q	
	3. Accelerator Pedal Assembly	
Listin	g	4-7
	AL SYSTEM SECT	
Figure 5	1. Final Assembly, Wiring Diagram, Gas Car	5-2
Listin	9	5-3
	-2. Electrical Component Box Assembly	
Listin	g	. 5-9
ACCESSOI	RIES SECTI	ON V
		ON: 1/1
	ANCE AND SERVICE TOOLS SECTION	in Vi



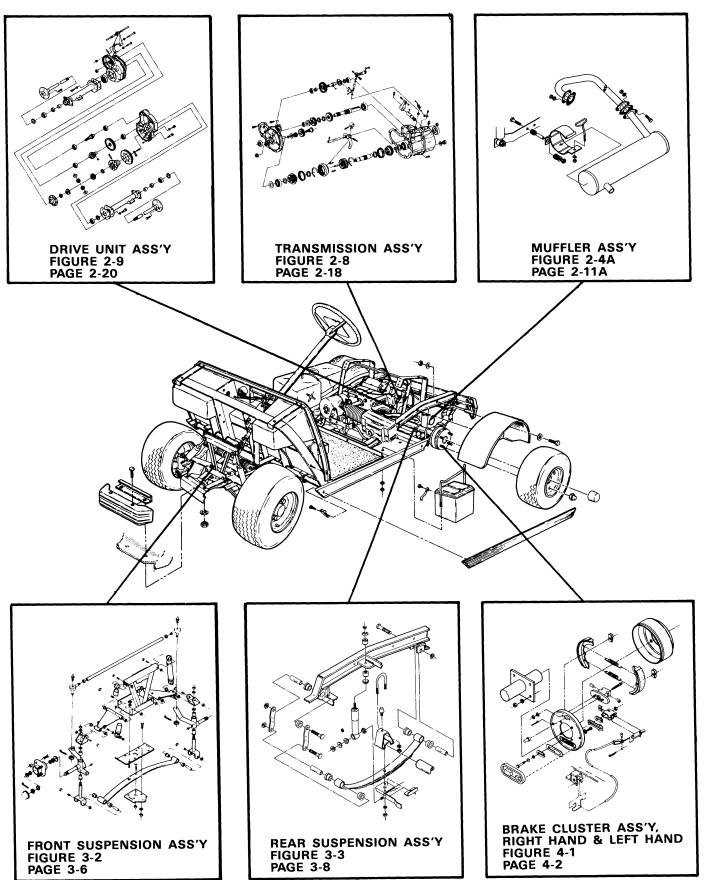






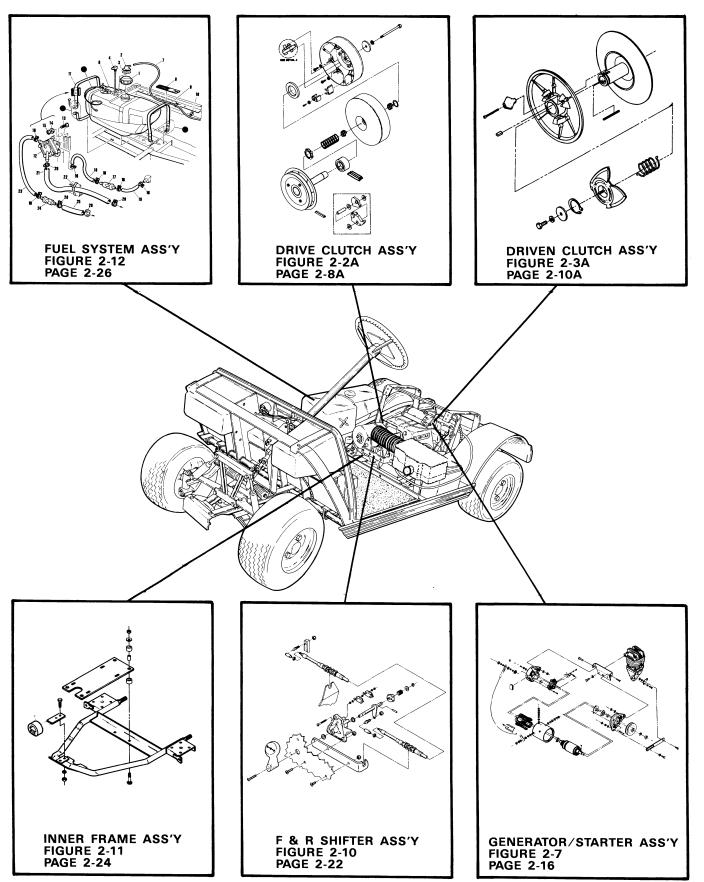
VISUAL INDEX II





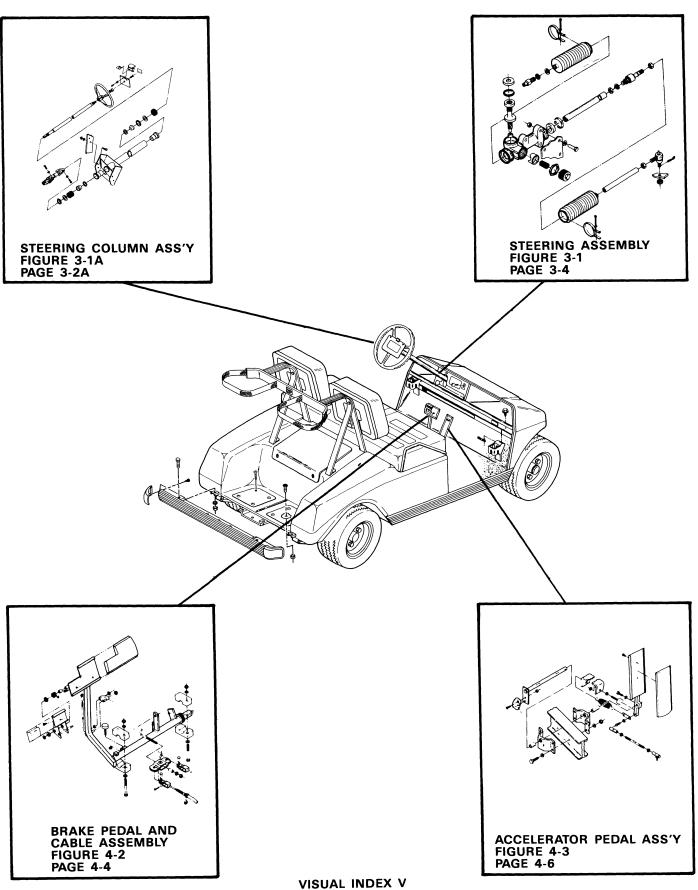






VISUAL INDEX IV

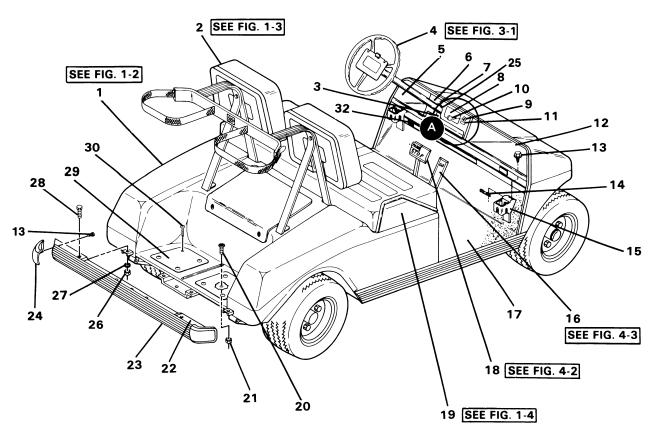




ClubCar ®

DS GASOLINE

Section I BODY AND TRIM GROUP



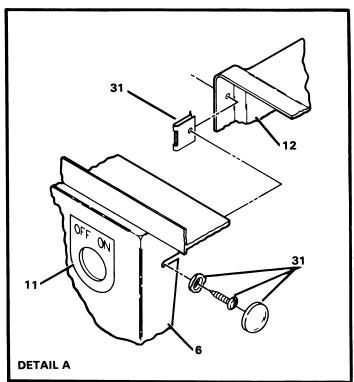


FIGURE 1-1. FINAL ASSEMBLY, GAS CAR. SHEET 1 OF 2. SEE LIST 1-1.

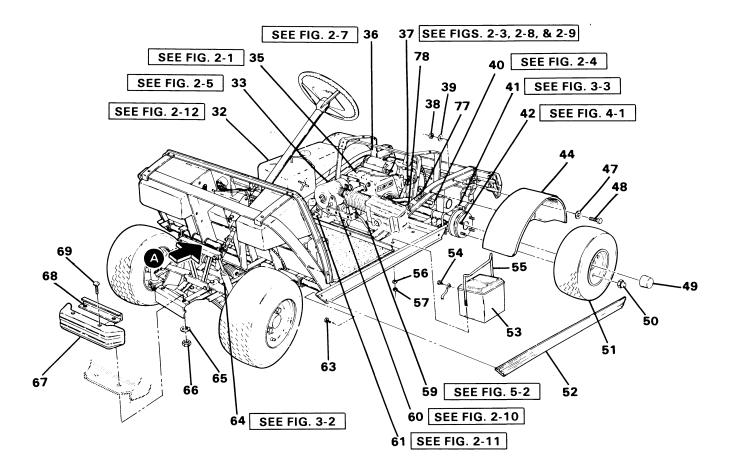


FINAL ASSEMBLY, GAS CAR

FIGURE-	DART	UNITS	
ITEM NUMBER	PART NUMBER	PER ASM	DESCRIPTION
		Aom	1 2 3 4
1 -	NO #	1	FINAL ASSEMBLY, GAS CAR
		1	FOR ILLUSTRATION, SEE FIGURE 1-1
- 1	NO #	1	BODY ASSEMBLY, COVERS, FRONT AND REAR
			FOR DETAIL BREAKDOWN, SEE FIGURE 1-2
- 2	NO #	1	SEAT BACK AND BAG HOOP ASSEMBLY
			FOR DETAIL BREAKDOWN, SEE FIGURE 1-3
- 3	1012499	1	STEERING COLUMN BOOT
- 4	NO #	1	STEERING ASSEMBLY
			FOR DETAIL BREAKDOWN, SEE FIGURE 3-1
- 5	1013980	1	DASH COMPONENT, LEFT (TAN)
- 5	1013344	1	DASH COMPONENT, LEFT (BLACK)
- 6	1013977	1	CENTER DASH PANEL WITH OIL LIGHT OPENING (TAN)
- 6	1013340	1	CENTER DASH PANEL WITH OIL LIGHT OPENING (BLACK)
- 7	1016630	1	OIL LIGHT
- 8	1013390	1	DECAL, GOLF ETIQUETTE
- 9	1012415	1	SWITCH, KEY
			INCLUDES ITEM 10
- 10	1012505	PAIR	KEY
- 11	1012530	1	DECAL, ON/OFF
- 12	1013979	1	DASH COMPONENT, RIGHT (TAN)
- 12	1013343	1	DASH COMPONENT, RIGHT (BLACK)
- 13	1010545	6	SCREW - 1/4"-14 X 3/4" HEX WASHER HEAD
- 14	1013421	2	TWIN SPEED NUT 1/4-20
- 15	1013422	2	CUP HOLDER
4.0			INCLUDES ITEMS 13 AND 14
- 16	NO #	1	ACCELERATOR PEDAL ASSEMBLY
17	1015000	1 .	FOR DETAIL BREAKDOWN, SEE FIGURE 4-3
- 17 - 18	1015032		MAT, FLOOR
-, 10	NO #	1 1	BRAKE PEDAL AND CABLE ASSEMBLY
- 19	NO #		FOR DETAIL BREAKDOWN, SEE FIGURE 4-2
- 13	NO #	1	SEAT BOTTOM AND ARMREST ASSEMBLY
- 20	8251	2	FOR DETAIL BREAKDOWN, SEE FIGURE 1-4
- 21	8233	2	SCREW, PHILLIPS TRUSS HEAD, 1/4-20 LOCKNUT, NYLON, 1/4-20
- 22	1013901		REAR BUMPER ASSEMBLY
	1010001	'	INCLUDES ITEMS 23 THRU 28
- 23	1013900	1 1	GUARD, REAR BUMPER
- 24	1011086	2	BUMPER END CAPS
- 25	1014738	1 1	BACK UP STRIP
- 26	7473	4	LOCKNUT, 5/16-28 UNC
- 27	1241	4	FLATWASHER, 5/16
- 28	1014826	4	BOLT, CARRIAGE, 5/16-18 UNC X 1"
- 29	1014392	2	MAT, BAG WELL
- 30	1010434	8	FASTENER, PLASTIC BARREL
- 31	1013986	2	SNAP WASHER KIT (BROWN)
- 31	1014645	2	SNAP WASHER KIT (BLACK)
- 32	1014883	1 1	DASH WARNING DECAL
- 33	1016335	2	POP RIVET 1/4" X 3/4" (END CAP MOUNT)
- 33	1010335		FOR RIVEL 1/4" X 3/4" (END CAP MOUNT)







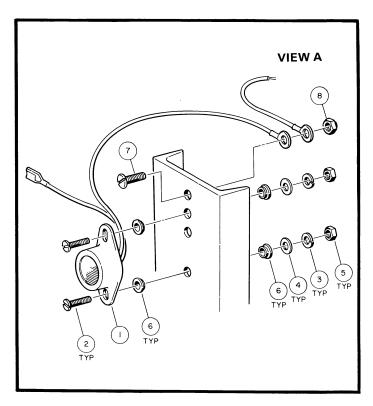


FIGURE 1-1. FINAL ASSEMBLY, GAS CAR. SHEET 2 OF 2. SEE LIST 1-1.

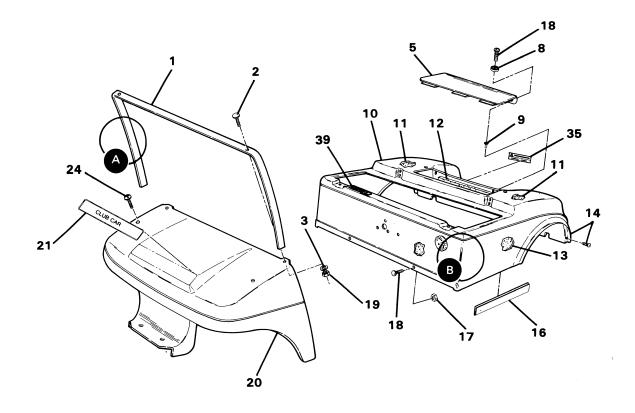


FINAL ASSEMBLY, GAS CAR

FIGURE- ITEM	PART	UNITS	DESCRIPTION
NUMBER	NUMBER	PER ASM	1 2 3 4
- 32	NO #	1	FUEL SYSTEM ASSEMBLY
]			FOR DETAIL BREAKDOWN, SEE FIGURE 2-12
- 33	NO #	1	AIR CLEANER WITH CARBURETOR AND LINKAGE
			FOR DETAIL BREAKDOWN, SEE FIGURE 2-5
- 35	NO #	1	ENGINE, FINAL ASSEMBLY
- 36	NO #	1	FOR DETAIL BREAKDOWN, SEE FIGURE 2-1 GENERATOR/STARTER
1 30	NO #	1 '	FOR DETAIL BREAKDOWN, SEE FIGURE 2-7
- 37	NO #	1 1	TRANSMISSION, DRIVEN CLUTCH AND DRIVE UNIT
"		1	FOR DETAIL BREAKDOWN, SEE FIGURES 2-3, 2-8, AND 2-9
- 38	1028	6	NUT, 1/4-20 HEX
- 39	451	6	LOCKWASHER, 1/4
- 40	NO #	1	MUFFLER ASSEMBLY
1 1		1	FOR DETAIL BREAKDOWN, SEE FIGURE 2-4
- 41	NO #	1	REAR SUSPENSION ASSEMBLY
1 1	NO "		FOR DETAIL BREAKDOWN, SEE FIGURE 3-3
- 42	NO #	1	BRAKE CLUSTER
- 44	1013103	2	FOR DETAIL BREAKDOWN, SEE FIGURE 4-1 FENDER, INNER
- 47	332	6	FLATWASHER, 1/4"
- 48	304	6	BOLT, 1/4-20x1" HEX
- 49	1012186	2	SEAL, DUST
- 50	1010984	16	NUT, LUG 1/2-20
- 51	1015705-01	4	TIRE AND WHEEL ASSEMBLY, BEIGE (STANDARD RIB)
- 51	1015705-02	4	TIRE AND WHEEL ASSEMBLY, BEIGE (POWER RIB)
- 51	1015705-03	4	TIRE AND WHEEL ASSEMBLY, BEIGE (TERRA TRACTION)
- 51	1015705-04	4	TIRE AND WHEEL ASSEMBLY, BEIGE (WHITE WALL TERRAGARD)
- 51	1015705-05	4	TIRE AND WHEEL ASSEMBLY, BEIGE (TERRAGARD)
- 52	1013983	2	BUMPER, SIDE GUARD
- 53	1012328	1	BATTERY, 12V
- 54 - 55	1012404 1013882	2	BOLT, 3/8-16x3/8" HEX HOLD DOWN, BATTERY
- 56	1013882	2	FLATWASHER, 1/4"
- 57	8233	2	LOCKNUT, 1/4-20 NYLON
- 59	NO #	1 1	ELECTRICAL COMPONENT BOX ASSEMBLY
1			FOR DETAIL BREAKDOWN, SEE FIGURE 5-2
- 60	NO #	1	F & R SHIFTER ASSEMBLY
1			FOR DETAIL BREAKDOWN, SEE FIGURE 2-10
- 61	NO #	1	INNER FRAME ASSEMBLY
	4040047		FOR DETAIL BREAKDOWN, SEE FIGURE 2-11
- 63	1012047	8	SCREW, #8-32 SELF TAPPING
- 64	NO #	1 '	FRONT SUSPENSION ASSEMBLY FOR DETAIL BREAKDOWN, SEE FIGURE 3-2
- 65	7174	2	LOCKWASHER, 5/16
- 66	1242	2	NUT, 5/16-18 HEX
- 67	1011977	1	BUMPER
- 68	1012204	1	BUMPER PLATE
- 69	1010435	2	CARRIAGE BOLT, 5/16
- 70	8056	2	SCREW, #4-40 X 3/4" ROUND HEAD MACHINE SCREW
- 71	1015558	1	BUZZER, 12V REVERSE
- 72	8058	4	LOCKWASHER, #4 HELICAL SPRING
- 73	8057	2 4	NUT, #4-40 HEX NUT FLATWASHER, #4
- 76 77	1012431 1013394	1	FRAME GROUND WARNING DECAL
- 77 - 78	1013394	1 1	BATTERY DANGER LABEL
- 79	1015707	li	WHEEL RIM (BEIGE) - SERVICE PARTS
- 80	1014771	1 1	WHEEL RIM (WHITE) - SERVICE PARTS
- 81	1016141	4	#4 NYLON SHOULDER WASHER
- 82	1015720	1	#6-32 X 1/2" PAN HEAD MACHINE SCREW
- 83	1011229	1	#6-32 "K" LOCKNUT
1			







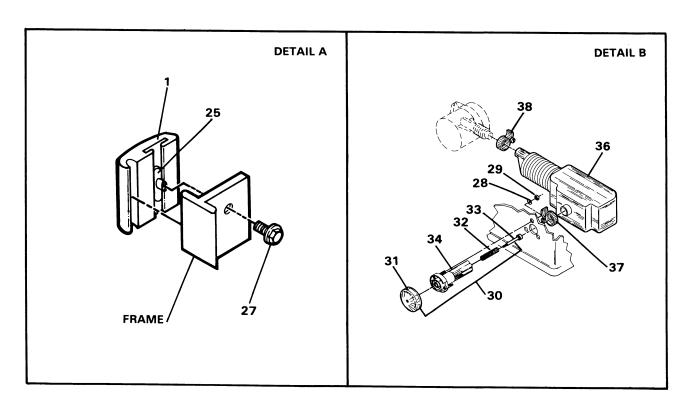


FIGURE 1-2. BODY ASSEMBLY, COVERS - FRONT AND REAR. SEE LIST 1-2.



BODY ASSEMBLY, COVERS — FRONT AND REAR

FIGURE-		UNITS	
ITEM	PART Number	PER	DESCRIPTION
NUMBER	NOMBER	ASM	1 2 3 4
2 -	NO #	1 1	BODY ASSEMBLY, COVERS — FRONT AND REAR
		<u> </u>	FOR ILLUSTRATION, SEE FIGURE 1-2
- 1	1011014	1	COWL TRIM
- 2	1010435	2	CARRIAGE BOLT, 5/16-18 UNC-2A
- 3	1241	2	5/16 FLATWASHER
- 5	1013140	1	ACCESS PANEL
- 5	1013032	1	ACCESS PANEL (BLACK)
- 8	1012581	2	NYLON CUP WASHER
- 9	1015525	2	1/4-20 BLIND NUT
- 10	1012782-01	1	BODY ASSEMBLY (BEIGE)
10	1010700 00	1	INCLUDES ITEMS 11, 12, AND 13
- 10	1012782-02	1	BODY ASSEMBLY (WHITE)
- 10	1010700 00		INCLUDES ITEMS 11, 12, AND 13
- 10	1012782-03	1	BODY ASSEMBLY (NON STANDARD)
- 10	1012702 04		INCLUDES ITEMS 11, 12, AND 13
- 10	1012782-04	1	BODY ASSEMBLY (GRAY)
- 10	1012054-01		INCLUDES ITEMS 11, 12, AND 13
- 10	1013054-01	1	BODY ASSEMBLY WITH TAILLIGHT OPENING (BEIGE)
- 10	1013054-02	1 . 1	INCLUDES ITEMS 11, 12, AND 13
	1013034-02	1	BODY ASSEMBLY WITH TAILLIGHT OPENING (WHITE)
- 10	1013054-03	1	INCLUDES ITEMS 11, 12, AND 13
	1013034-03	'	BODY ASSEMBLY WITH TAILLIGHT OPENING (NON STANDARD)
- 10	1013054-04	1	INCLUDES ITEMS 11, 12, AND 13
	1010004-04	'	BODY ASSEMBLY WITH TAILLIGHT OPENING (GRAY)
- 11	1015420	2	INCLUDES ITEMS 11, 12, AND 13
- 12	1015423	1	SOUND INSULATION
- 13	1015419	1 1	SOUND INSULATION SOUND INSULATION
- 14	1013350		FENDER TRIM KIT, BEIGE
- 14	1013351	1 1	FENDER TRIM KIT, BEIGE FENDER TRIM KIT, BLACK
- 16	1011306	2	VINYL TRIM
- 17	8233	2	LOCKNUT, 1/4-20 NYLON
- 18	8251	4	SCREW, 1/4-20 x 1.00 PHILLIPS HEAD
- 19	7473	2	LOCKNUT, 5/16-18 UNC-2B
- 20	1015123-01	1	COWL (BEIGE)
- 20	1015123-02	1	COWL (WHITE)
- 20	1015123-03	1	COWL (NON STANDARD)
- 20	1015123-04	1	COWL (GRAY)
- 20	1016225-01	1	COWL WITH HEADLIGHT OPENING (BEIGE)
- 20	1016225-02	1	COWL WITH HEADLIGHT OPENING (WHITE)
- 20	1016225-03	1	COWL WITH HEADLIGHT OPENING (NON STANDARD)
- 20	1016225-04	1	COWL WITH HEADLIGHT OPENING (GRAY)
- 21	1014198	1	NAME PLATE KIT
- 24	7251	2	SCREW, 5/16-18 X 1.00 PHILLIPS HEAD TRUSS
- 25 - 27	1011394	1	SLAB BASE "T" NUT PACKAGE (4 PIECES)
- 27	1011017	6	FLANGE LOCK SCREW
- 28 - 29	183	3	FLATWASHER, #10 PLAIN
- 30	1013061	3	LOCKNUT, #10-32 NYLON
- 30	1012638	1	CHOKE ASSEMBLY
- 31	1012629	1	INCLUDES ITEMS 31, 32, 33, AND 34
- 32	1012623	1 1	CHOKE COVER CHOKE COMPRESSION SPRING
- 33	1012634	1	CHOKE SHOULDER SCREW
- 34	1012630	1	CHOKE BASE
- 35	1013392	1	WARNING: MOVING PARTS DECAL
- 36	1013733	1	AIR INTAKE EXPANSION CHAMBER
- 37	1012349	1	HOSE CLAMP, 2-3/4"
- 38	1012348	1	AIR INTAKE HOSE CLAMP, 2"
- 39	1013395	1	GASOLINE TANK DANGER LABEL
Ì			





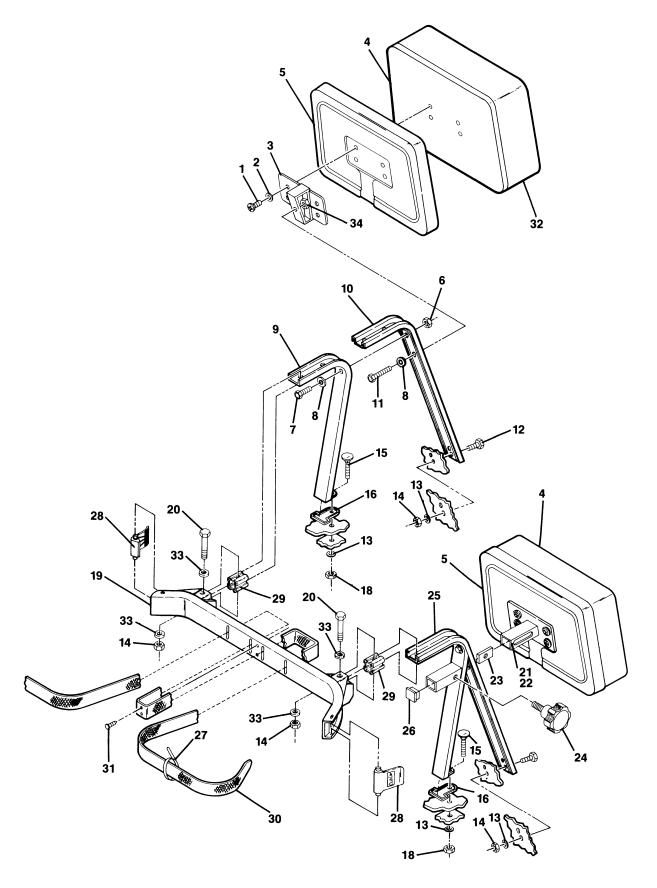


FIGURE 1-3. SEAT BACK AND BAG HOOP ASSEMBLY. SEE LIST 1-3.



SEAT BACK AND BAG HOOP ASSEMBLY

FIGURE-	PART	UNITS	
ITEM NUMBER	NUMBER	PER ASM	1 2 3 4 DESCRIPTION
3 -	NO #		
3 -	NO #	1	BAG HOOP AND SEAT BACK ASSEMBLY
- 1	0240		FOR ILLUSTRATION, SEE FIGURE 1-3
- 2	8248 8304	8	SCREW, 1/4-20 x 3/4"
- 3	1011716	8	LOCKWASHER, 1/4" INTERNAL TOOTH
- 4	1015651-01	2	PLATE MOUNTING ASSEMBLY
•	1013031-01	2	SEAT BACK ASSEMBLY — THICK BUNN (BUFF WITH TAN CAP) INCLUDES ITEM 5
- 4	1015651-02	2	SEAT BACK ASSEMBLY — THICK BUNN (WHITE WITH BLACK CAP)
- 4	1015651-03	2	INCLUDES ITEM 5 SEAT BACK ASSEMBLY — THICK BUNN (NON-STANDARD WITH BLACK CAP)
- 4	1015651-04	2	INCLUDES ITEM 5
	10.000.01		SEAT BACK ASSEMBLY — THICK BUNN (WHITE WITH BEIGE CAP)
- 5	1011231	2	INCLUDES ITEM 5 CAP, SEAT BACK (BEIGE)
- 5	1013938	2	CAP, SEAT BACK (BEIGE) CAP, SEAT BACK (TAN)
- 5	1013335	2	CAP, SEAT BACK (IAN) CAP, SEAT BACK (BLACK)
- 6	8233	2	LOCKNUT, 1/4-20 NYLON
- 7	7847	2	
- 8	332	6	BOLT, HEX HEAD, 1/4-20 x 3/4" FLATWASHER, 1/4"
- 9	1011710	2	
- 10	1011708	2	KNEE BRACE WELD ASSEMBLY
- 11	1015521	2	MAIN SEAT BACK SUPPORT
- 12	1218	4	BOLT, HEX HEAD, 1/4-20 x 7/8"
- 13	1241	6	BOLT, HEX HEAD, 5/16-18 x 1-1/4"
- 14	7473	8	FLATWASHER, 5/16"
- 15	7818	2	LOCKNUT, 5/16-18 NYLON
- 16	1011706	2	BOLT, 5/16-18 x 1-1/2" CARRIAGE
- 18	1242	2	MOUNTING PAD
- 19	1013935	1	NUT, HEX, 5/16-18
	1010000	'	BAG HOOP ASSEMBLY
- 20	8935	2	INCLUDES ITEMS 28, 30 AND 31
- 21	1011794	A/R	BOLT, HEX HEAD, 5/16-18 x 2-1/4"
	1011754	A/ n	ADJUSTABLE SEAT BACK KIT (OPTION)
- 22	1011752	١ , ا	INCLUDES ITEMS 22-26
- 23	1010322	2	MOUNTING PLATE WELD ASSEMBLY
- 24	1010322	2 2	SEAT ADJUSTER LOCK
- 25	NO #		SEAT ADJUSTER KNOB
- 26	1011760	2	ADJUSTABLE SEAT BACK WELD ASSEMBLY (SEE ITEM 21)
- 27		2	TUBE PLUG
- 28	8639 1013754	1	TIE WRAP
- 28 - 29	1013754	2	BUCKLE SPACER PAC LICOR
- 30	1013884	2	SPACER, BAG HOOP
- 31	1010413	1	BELT STRAP ASSEMBLY
- 32		2	PLASTIC BARRELS (BLACK)
- 32	1015626-01	A/R	VINYL COVER - SEAT BACK (BUFF)
- 32	1015626-02	A/R	VINYL COVER - SEAT BACK (WHITE)
- 32	1015626-03	A/R	VINYL COVER - SEAT BACK (NON-STANDARD)
	1011697	4	FLATWASHER, 5/16"
- 34	1015661	2	1/4-20 FLANGE LOCKNUTS





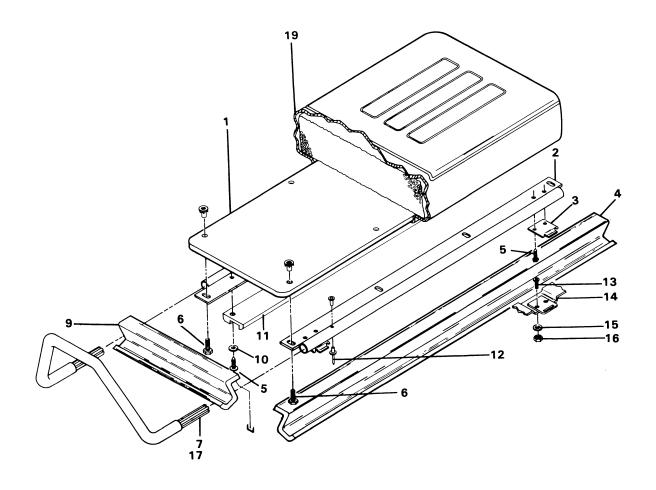


FIGURE 1-4. SEAT BOTTOM AND ARMREST ASSEMBLY. SEE LIST 1-4.



SEAT BOTTOM AND ARMREST ASSEMBLY

FIGURE-		110070	
ITEM	PART NUMBER	UNITS PER	DESCRIPTION
NUMBER		ASM	1 2 3 4
4 -	No. "		
4-	NO #	1	SEAT BOTTOM AND ARMREST ASSEMBLY
- 1	1015648-04	1	FOR ILLUSTRATION, SEE FIGURE 1-4
- 1	1015648-05	1 1	SEAT BOTTOM ASSEMBLY (BUFF)
- 1	1015648-06	1	SEAT BOTTOM ASSEMBLY (WHITE)
- 2	1015625	2	SEAT BOTTOM ASSEMBLY (NON STANDARD) BRACKET, SEAT SUPPORT
- 3	1011652	2	PLATE, SEAT SUPPORT
- 4	1012657	1	GASKET, SEAT (LONG)
- 5	1011451	9	SCREW, #12 TYPE AB
- 6	304	8	BOLT, 1/4-20 HEX
- 7	1011786	1	LEFT ARMREST ASSEMBLY
- 9	1012656	2	GASKET, SEAT (SHORT)
- 10	183	5	WASHER, #10 FLAT
- 11	1012597	1	BUMPER, SEAT
- 12	1012327	4	RIVET, 3/16 MATING
- 13	8251	4	SCREW, 1/4-20 PHILLIPS HEAD
- 14	1012412	2	PLATE, BODY HINGE
- 15	332	4	WASHER, 1/4 FLAT
- 16	8233	4	NUT, 1/4-20 NYLON LOCK
- 17	1011780	1	RIGHT ARMREST ASSEMBLY
- 19	1015627-01	A/R	VINYL COVER - SEAT BOTTOM (BUFF)
- 19	1015627-02	A/R	VINYL COVER - SEAT BOTTOM (WHITE)
- 19	1015627-03	A/R	VINYL COVER - SEAT BOTTOM (NON STANDARD)
- 20	1015670	1	ARMREST SEAT BOTTOM ASSEMBLY KIT
		. 1	INCLUDES ITEMS 2, 12, 7 AND 17
		1	
İ		1	
i			
		l l	
i			
		İ	
		i	
l		ł	
		ļ	
		J	
		1	
	1	ı	





Section II POWER TRAIN GROUP

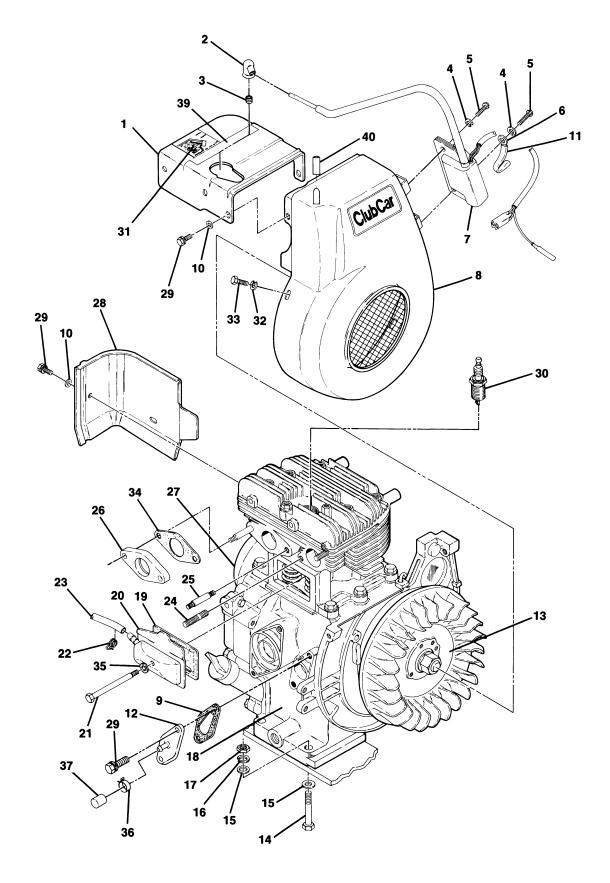


FIGURE 2-1. FINAL ASSEMBLY, ENGINE. SEE LIST 2-1.



FINAL ASSEMBLY, ENGINE

FIGURE-		UNITS	
ITEM NUMBER	PART NUMBER	PER ASM	DESCRIPTION
1 -	1013747	1	FINAL ASSEMBLY, ENGINE/WITH CARBURETOR
		ł	FOR ILLUSTRATION, SEE FIGURE 2-1
- 1	1013954	1	SHROUD
- 2	1012845	1	CAP, PLUG
- 3	1012844	1	SPRING
- 4	451	6	LOCKWASHER, 1/4
- 5	1015930	1	M6 X 25MM PAN HEAD SCREW
- 6	1012843	1	CLAMP
- 7	1015925	1	IGNITION COIL
- 8	1014533	1	HOUSING FAN
- 9	1013952	1	GASKET
- 10	332	5	FLATWASHER, 1/4
- 11	1012945	1	TUBE, WIRE CLAMP
- 12	1013953	1	COVER, PUMP
- 13	1012866	1 1	FLYWHEEL
- 14	8861	4	BOLT, 3/8-16 X 1-3/4
- 15	1011990	8	FLATWASHER, 3/8
- 16	357	4	LOCKWASHER, 3/8
- 17	706	4	NUT, HEX, 3/8-16
- 18	1013988	1	CRANKCASE ASSEMBLY KIT
			INCLUDES ITEMS 9, 12, 18, 29, 36, 37
- 19	1012846	1	GASKET
- 20	1012847	1	COVER, INSPECTION
- 21	1012853	1 1	BOLT, 6 X 70
- 22	1012849	1 1	CLIP
- 23	1012848	1 1	TUBE, RUBBER
- 24	1012889	2	STUD, 8 X 33
- 25	1012890	2	STUD, 6 X 38
- 26	1012887	1	INSULATOR
- 27	NO #	1 1	DRIVE CLUTCH
j			FOR DETAIL BREAKDOWN, SEE FIGURE 2-2
- 28	1012841	1	COVER, CYLINDER
- 29	1012529	7	BOLT WITH LOCKWASHER, 6 X 12
- 30	1012522	1	PLUG, SPARK
- 31	1012577	1	DECAL, ENGINE OIL
- 32	7174	4	LOCKWASHER, 5/16
- 33	1012891	4	BOLT, 8 X 16
- 34	1012509	1	GASKET
- 35	1012852	1 1	GASKET
- 36	1013746	1	CLAMP HOSE
- 37	1013818	1	SLEEVE CAP
- 38	1012537	1	ENGINE DECAL
- 39	1012577	1	DECAL, ENGINE OIL
- 40	1014532	1	TUBE, CLAMP
- 41	1015929	1	M6 X 20MM PAN HEAD SCREW (NOT SHOWN)
- 42	1015923	1 1	IGNITION RPM LIMITER (NOT SHOWN)
- 43	1015933	1 1	RPM LIMITER IGNITION KIT (NOT SHOWN)
			INCLUDES ITEMS 5, 7, 41 AND 42
		LL	





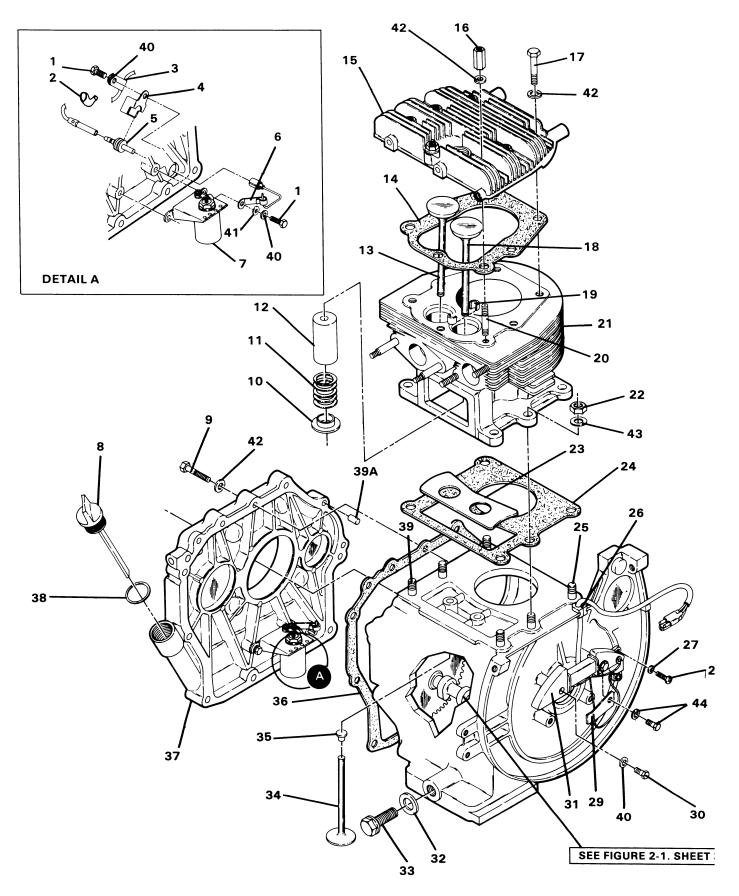


FIGURE 2-1. FINAL ASSEMBLY, ENGINE. SEE LIST 2-1.



FINAL ASSEMBLY, ENGINE

FIGURE-		T	
ITEM	PART NUMBER	UNITS	DESCRIPTION
NUMBER	NOMBER	ASM	1 2 3 4
1 -	NO #		FINAL ASSEMBLY, ENGINE
- 1	1010000		FOR ILLUSTRATION, SEE FIGURE 2-1.
- 2	1012909	3	BOLT, 6 X 14
- 3	1012945 1012981	2	TUBING
- 4	1012981	1	CLAMP
- 5	1012938	1	HOLDER CONNECTOR CORP
- 6	1012941	1	CONNECTOR, CORD CLAMP
- 7	1012984	1	OIL SENDING UNIT
- 8	1012523	1	GAUGE, OIL
- 9	1012895	9	BOLT, 8 X 38
- 10	1012864	2	SEAT, SPRING
- 11	1012525	2	SPRING, VALVE
- 12	1012983	1	GUIDE, EXHAUST VALVE
- 13	1012513	- 1	VALVE, INLET
- 14	1012511	1	GASKET, HEAD
- 15	1013963	1	HEAD, CYLINDER
- 16	1012857	1	NUT, LONG
- 17	1012899	6	BOLT, 8 X 45
- 18	1012514	1	VALVE, EXHAUST
- 19	1012863	2	COLLET, VALVE
- 20	1012926	1	STUD
- 21	1012512	1 1	CYLINDER ASSEMBLY
- 22	1012708	6	NUT, 10MM
- 23 - 24	1012858	1 1	PLATE, BREATHER
- 2 4 - 25	1012518	1 1	GASKET, CYLINDER
- 25 - 26	1012985	5	STUD
- 27	1012854 1012986	1	GROMMET
- 28	1012898	2	LOCKWASHER, M4
- 29	1012855	2 1	SCREW, 4 X 14 CLAMP
- 30	1012897		BOLT, 6 X 30
- 31	1012521	1 1	COIL EXCITING
- 32	1012861	1	GASKET
- 33	1012860	1 1	PLUG, MAIN DRAIN
- 34	1012865	2	TAPPET
- 35	1012947	A/R	CAP, TAPPET t = 2.7MM
- 35	1012948	A/R	CAP, TAPPET t = 2.9MM
- 35	1012949	A/R	CAP, TAPPET t = 3.15MM
- 35	1012950	A/R	CAP, TAPPET $t = 3.4MM$
- 35	1012951	A/R	CAP, TAPPET t = 3.65MM
- 36	1012519	1	GASKET
- 37	1012894	1	SIDE BASE
- 38	1012862	1	O-RING
- 39	1012927	1	STUD
- 39A	1012896	2	PIN, DOWEL
- 40 - 41	451	6	LOCKWASHER, 1/4
- 41	332 1241	2	FLATWASHER, 1/4
- 42 - 43	1241	9	FLATWASHER, 5/16
- 44	1011990 1012529	6 1	FLATWASHER, 3/8
	1012023	'	BOLT WITH LOCKWASHER, 6 X 12





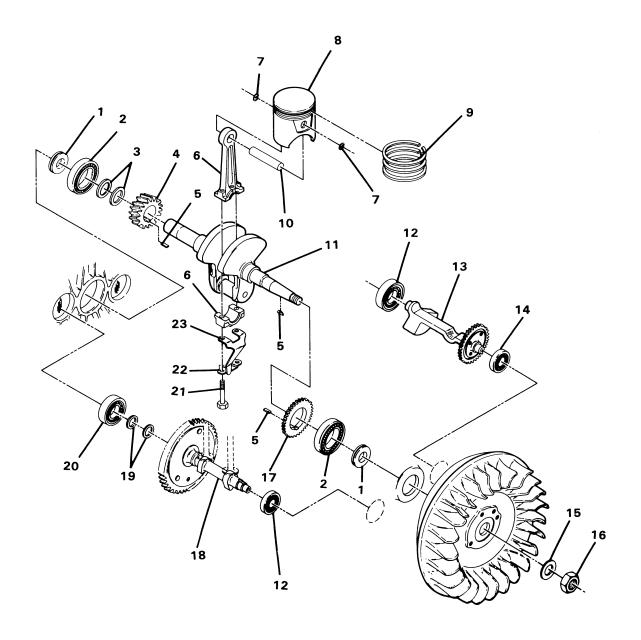


FIGURE 2-1. FINAL ASSEMBLY, ENGINE. SEE LIST 2-1.



FINAL ASSEMBLY, ENGINE

FIGURE-	LUNITO				
ITEM	PART NUMBER	UNITS PER	DESCRIPTION		
NUMBER		ASM	1 2 3 4		
1 -	NO #				
' -	NO #		FINAL ASSEMBLY, ENGINE		
- 1	1012524	١,	FOR ILLUSTRATION, SEE FIGURE 2-1.		
- 2	1012824	2	SEAL, OIL		
- 3	1012877	2 A/R	BEARING, BALL, 6306		
- 3	1012954	A/R	SHIM, t = 1.05MM SHIM, t = 1.40MM		
- 3	1012955	A/R	SHIM, t = 1.70MM		
- 4	1012872	1	GEAR, CRANK		
- 5	1012871	3	KEY		
- 6	1012517	1	CONNECTING ROD ASSEMBLY		
- 7	1012878	2	RING, SNAP		
- 8	1012515	1 1	PISTON, STANDARD		
- 8	1012958	A/R	PISTON, .25MM OVERSIZE		
- 8	1012959	A/R	PISTON, .50MM OVERSIZE		
- 9	1012516	1	PISTON RING SET, STANDARD		
- 9	1012960	A/R	PISTON RING SET, .25MM OVERSIZE		
- 9	1012961	A/R	PISTON RING SET, .50MM OVERSIZE		
- 10	1012879	1	PIN, PISTON		
- 11	1013989	1	CRANK SHAFT ASSEMBLY		
			INCLUDES ITEMS 4, 5 AND 17		
- 12	1012877	2	BEARING, BALL, 6203		
- 13	1013964	1	SHAFT COMPLETE		
- 14	1012884	1	BEARING, BALL, 6202		
- 15	1012886	1	Washer, 18mm		
- 16	1012885	1 1	NUT, LEFT HAND, 18MM		
- 17	1013990	1 1	GEAR, HELICAL		
- 18	1013965	1 1	CAM SHAFT COMPLETE		
- 19 10	1012875	A/R	SHIM, $t = 1.05MM$		
- 19 - 19	1012952	A/R	SHIM, $t = 1.40MM$		
- 20	1012953	A/R	SHIM, t = 1.70MM		
- 21	1012874 1012882	1 1	BEARING, BALL, 6306		
- 22	1012881	1	BOLT, CONNECTING ROD LOCKWASHER		
- 23	1012880	1 1	ARM, SPLASH		
	1012000	'	AIIWI, OF LASTI		
		1 1			
		1			
		i			
		1			
		1 1			
		1			
		L1			





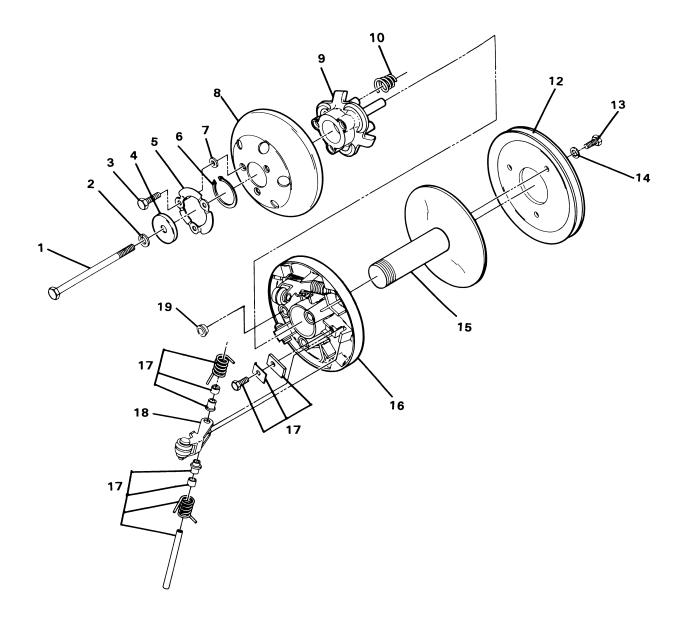


FIGURE 2-2. DRIVE CLUTCH. SEE LIST 2-2.



DRIVE CLUTCH

	T		DRIVE CLUTCH
FIGURE- ITEM NUMBER	PART NUMBER	UNITS PER ASM	DESCRIPTION 1 2 3 4
2 -	1012287	1	DRIVE CLUTCH
			FOR ILLUSTRATION, SEE FIGURE 2-2
- 1	1012441	1	BOLT, HEX HEAD, 3/8-24 X 5-1/2
- 2	357	1	LOCKWASHER, 3/8
- 3	7847	3	BOLT, HEX HEAD, 1/4-20 X 3/4
- 4	1012814	1	WASHER, RETAINING
- 5	1012815	1	RING, SCREW LOCK
- 6	1012816	1	RING, RETAINING
- 7	332	3	FLATWASHER, 1/4
- 8	1012818	1	PLATE, RAMP
- 9	1012819	1	SPIDER
- 10	1012820	3	SPRING, CONICAL
- 11 - 12	1012289	1	DRIVE BELT (NOT SHOWN)
- 12	1012824	1	SHEAVE, V BELT
- 13 - 14	1012825	3	BOLT, HEX HEAD, 5/16-18 X 5/8
- 14 - 15	7174	3	LOCKWASHER, 5/16
- 15 - 16	1012823 1012826	1	FIXED FACE AND HUB ASSEMBLY
- 10 - 17	1012829	1 1	MOVABLE FACE ASSEMBLY
- 18	1012828	1	RELEASE SPRING KIT
- 19	1012821	3	ROLLER ARM ASSEMBLY KIT SEAT, CONICAL SPRING
- 20	1012338	1	STARTER/GENERATOR BELT (NOT SHOWN)
	1012000	'	STATTER GENERATOR BELT (NOT SHOWN)
		1	
		1 1	
		1	
		1	





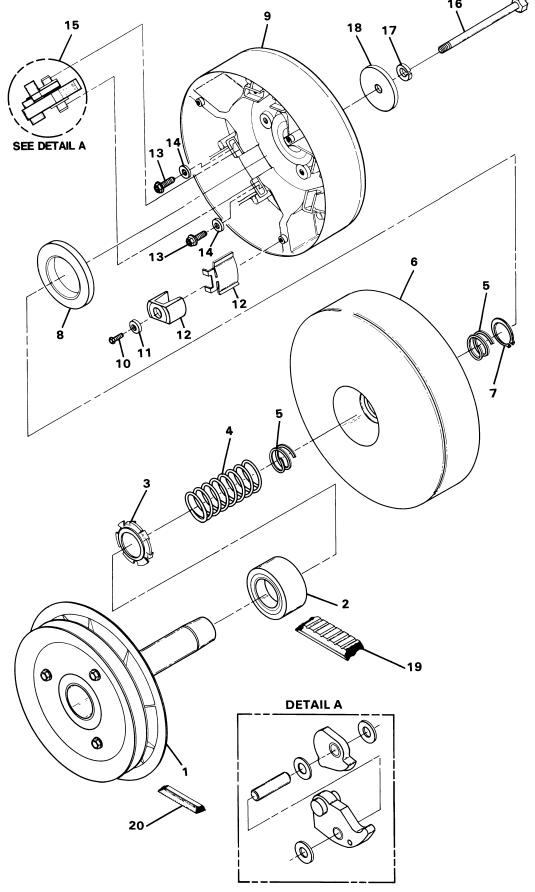


FIGURE 2-2A. DRIVE CLUTCH. SEE LIST 2-2A.



DRIVE CLUTCH

THE NUMBER PER ASM 12.3.4 DRIVE CLUTCH FOR ILLUSTRATION, SEE FIGURE 2-2A FIXED FACE — DRIVE FIXE	· · · · · · · · · · · · · · · · · · ·
FOR ILLUSTRATION, SEE FIGURE 2-2A FOR ILLUSTRATION, SEE FIGURE 2-2A FIXED FACE — DRIVE IDLER BEARING SPRING RETAINER SPRING — DRIVE CLUTCH MOVABLE FACE RETAINING RING THRUST WASHER DRIVE HUB 10 8450 3 #10-24 X 1/2" HEX HEAD SCREW 111 183 3 #10 FLATWASHER DRIVE CLUTCH BUTTON KIT INCLUDES ITEMS 10 AND 11 1/4-20 HEX HEAD WASHER FACE SCREW CLUTCH WASHER 15 1014455 1 DRIVE CLUTCH WEIGHT KIT INCLUDES ITEMS 13 AND 14 3/8-24 X 5-1/2" HEX BOLT 17 357 1 3/8" LOCKWASHER 18 808 1 3/8" TYPE B FLATWASHER 19 1014081 1 DRIVE BELT	
FOR ILLUSTRATION, SEE FIGURE 2-2A FIXED FACE — DRIVE 1 1014451	
- 1	
- 1	
- 3	
- 4	
- 5	
- 6	
- 7	
- 8	
- 9	
- 10 8450 3 #10-24 X 1/2" HEX HEAD SCREW - 11 183 3 #10 FLATWASHER - 12 1014453 1 DRIVE CLUTCH BUTTON KIT	
- 11	
- 12	
INCLUDES ITEMS 10 AND 11 - 13	
- 13	
- 14	
- 15	
INCLUDES ITEMS 13 AND 14 - 16	
- 16	
- 17 357 1 3/8" LOCKWASHER - 18 808 1 3/8" TYPE B FLATWASHER - 19 1014081 1 DRIVE BELT	
- 18 808 1 3/8" TYPE B FLATWASHER - 19 1014081 1 DRIVE BELT	
- 19 1014081 1 DRIVE BELT	
20 totage	
- 20 1014290 1 STARTER/GENERATOR BELT	
1 1	





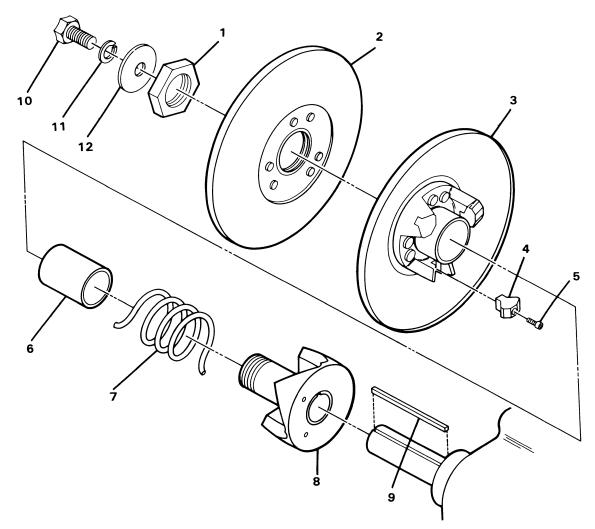


FIGURE 2-3. DRIVEN CLUTCH. SEE LIST 2-3.

FIGURE- ITEM NUMBER	PART NUMBER	UNITS PER ASM	DESCRIPTION 1 2 3 4
3 -	1012288	1	DRIVEN CLUTCH
		1	FOR ILLUSTRATION, SEE FIGURE 2-3
- 1	1012831	1	1 1/4"-12 NUT, HEX - LEFT HAND THREADS
- 2	1012832	1	FIXED FACE ASSEMBLY
- 3	1012833	1	MOVABLE FACE ASSEMBLY
			INCLUDES ITEMS 4, 5 AND 6
- 4	1012982	1	CAM BUTTON KIT
			INCLUDES ITEM 5
- 5	1012836	3	SCREW, SOCKET HEAD CAP, #8-32 X 3/4
- 6	1012834	1	BUSHING
- 7	1012837	1	SPRING
- 8	1012838	1	CAM AND HUB ASSEMBLY
- 9	1012455	1	KEY
- 10	7173	1	BOLT, HEX HEAD, 5/16-18 X 3/4
- 11	7174	1	LOCKWASHER, 5/16
- 12	1012571	1	FLATWASHER, HEAVY, 5/16



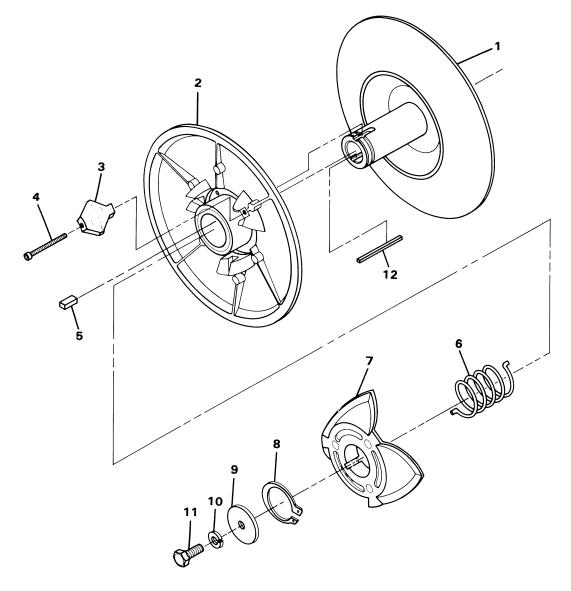


FIGURE 2-3A. DRIVEN CLUTCH. SEE LIST 2-3A.

FIGURE- ITEM NUMBER	PART NUMBER	UNITS PER ASM	DESCRIPTION
3A -	1014450	1	DRIVEN CLUTCH
		1 '	FOR ILLUSTRATION, SEE FIGURE 2-3A
- 1	1014458	1 1	FIXED FACE — DRIVEN
- 2	1014072	1	MOVABLE FACE
- 3	1014454	1	DRIVEN CLUTCH BUTTON KIT
			INCLUDES ITEM 4
- 4	1012836	3	#8-32 X 3/4" SOCKET HEAD CAP SCREW
- 5	1014078	1	KEY — SHORT
- 6	1014079	1	SPRING
- 7	1014077	1	CAM
- 8	1014080	1	RETAINING RING
- 9	1012571	1	5/16" HEAVY FLATWASHER
- 10	7174	1	5/16" LOCKWASHER
- 11	7173	1	5/16-18 X 3/4" HEX HEAD BOLT
- 12	1012455	1	SHAFT KEY





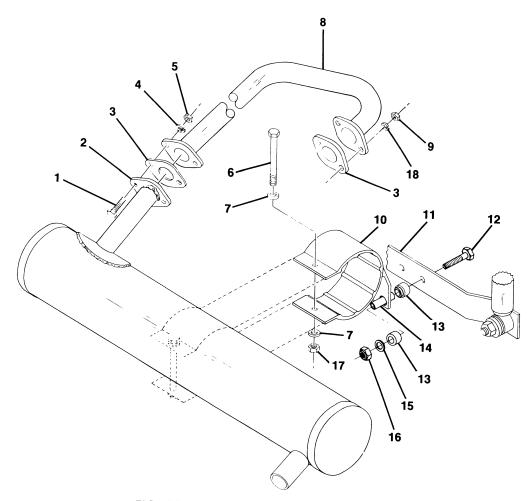


FIGURE 2-4. MUFFLER ASSEMBLY. SEE LIST 2-4.

FIGURE- ITEM NUMBER	PART NUMBER	UNITS PER ASM	DESCRIPTION 1 2 3 4
4 -	NO #	REF	MUFFLER ASSEMBLY
1 1			FOR ILLUSTRATION, SEE FIGURE 2-4
- 1	1010934	2	BOLT, 5/16-18 HEX
- 2	1013661	1	MUFFLER
- 3	1012510	2	EXHAUST GASKET
- 4	7174	2	LOCKWASHER, 5/16
- 5	1242	2	NUT, 5/16-18 HEX
- 6	1012462	1	BOLT, 1/4-20 HEX
- 7	332	2	Flatwasher, 1/4
- 8	1012314	1	EXHAUST HEADER
- 9	1012528	2	NUT, 8MM HEX
- 10	1014562	1	MUFFLER CLAMP
- 11	1012460	1	MUFFLER MOUNTING BAR
- 12	1010177	2	BOLT, 3/8-16 X 2" HEX
- 13	1012290	4	BUSHING, RUBBER
- 14	1012291	2	BUSHING, STEEL
- 15	808	2	Flatwasher, 3/8"
- 16	8754	2	NUT, NYLON LOCK 3/8-16
- 17	1108	1	DIMPLED LOCKNUT, 1/4-20
- 18	1013734	2	Lockwasher, 8mm

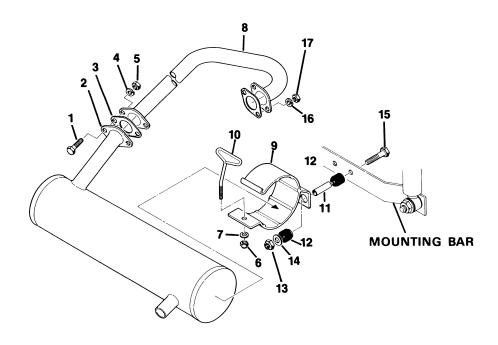


FIGURE 2-4A. MUFFLER ASSEMBLY. SEE LIST 2-4A.

FIGURE- ITEM NUMBER	PART NUMBER	UNITS PER ASM	DESCRIPTION
4A -	NO #	1	MUFFLER ASSEMBLY FOR ILLUSTRATION, SEE FIGURE 2-4A
- 1	1010934	2	BOLT, 5/16-18 HEX
- 2	1013661	1	MUFFLER
- 3	1012510	2	EXHAUST GASKET
- 4	7174	2	LOCKWASHER, 5/16
- 5	1242	2	NUT, 5/16-18 HEX
- 6	8233	1	1/4-20 NYLON LOCK NUT
- 7	332	1	FLATWASHER, 1/4
- 8	1012314	1	EXHAUST HEADER
- 9	1014744	1	CLAMP, MUFFLER
- 10	1014743	1	"T" BOLT
- 11	1012291	2	BUSHING, STEEL
- 12	1012290	2	BUSHING, RUBBER
- 13	8754	2	NUT, NYLON LOCK 3/8-16
- 14	808	2	3/8" TYPE "B" FLATWASHER
- 15	1010177	2	3/8-16 X 2 HEX BOLT
- 16	1013734	2	Lockwasher, 8mm
- 17	1012528	2	NUT, 8MM HEX





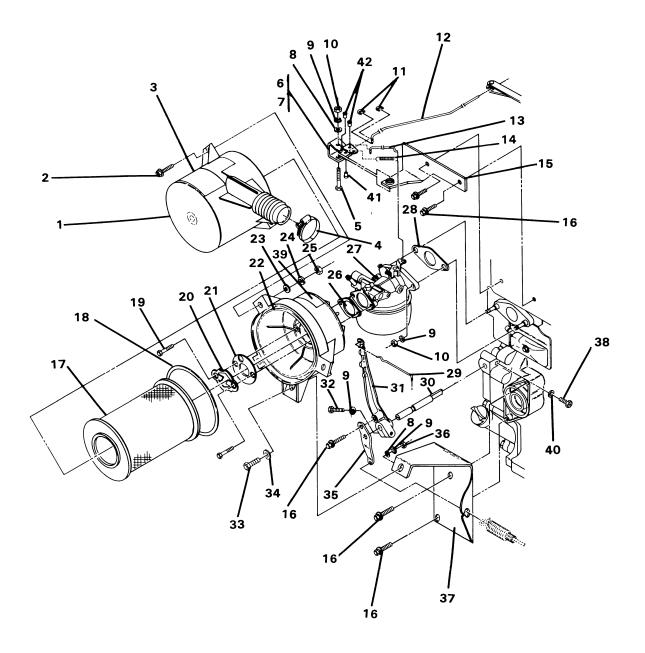


FIGURE 2-5. AIR CLEANER W/CARBURETOR AND LINKAGE. SEE LIST 2-5.



AIR CLEANER WITH CARBURETOR AND LINKAGE

FIGURE-		T	
ITEM NUMBER	PART NUMBER	UNITS PER ASM	DESCRIPTION 1 2 3 4
5 -	NO #		AIR CLEANED WITH CARRIDETOR AND HARVAGE
	.,,,,,,,,,,,,,,,,,,,,,,,,,,,,,,,,,,,,,,		AIR CLEANER WITH CARBURETOR AND LINKAGE FOR ILLUSTRATION, SEE FIGURE 2-5
- 1	1013388	1	AIR FILTER INLET COVER
	75,000	'	INCLUDES ITEM 3
- 2	1012126	3	#10-32 X 5/8" SCREW
- 3	1013393	1	GOVERNOR WARNING DECAL
- 4	1012348	1	HOSE CLAMP, 2"
- 5	1012933	1	BOLT, 6MM
- 6	1012910	1	LEVER ASSEMBLY
			INCLUDES ITEMS 6, 7, 8, 9, 10 AND 15
- 7	1012930	1	LEVER, THROTTLE PLATE PIVOT
			INCLUDES ITEMS 41 AND 42
- 8	332	1	FLATWASHER, 1/4"
- 9	451	5	LOCKWASHER, 1/4"
- 10	1012919	3	NUT, 6MM
- 11	1013064	2	E-RING
- 12	1012526	1	GOVERNOR ROD
- 13	1015531	1	GOVERNOR LINKAGE
- 14	1012912	1	SPRING
- 15	1012932	1	BRACKET, THROTTLE PLATE MOUNTING
- 16	1012909	5	BOLT, 6MM X 14MM HEX
- 17	1013379	1	AIR FILTER ELEMENT
- 18	1013380	1	O-RING GASKET
- 19	1012769	2	BOLT, 6MM X 14MM HEX
- 20	1013333	1	LOCKING PLATE
- 21	1013332	1 1	SUPPORT WASHER
- 22	1013387	1	AIR FILTER HOUSING BASE
			INCLUDES ITEM 39
- 23	183	3	#10 FLATWASHER
- 24	1016	3	#10 LOCKWASHER
- 25	7893	3	#10-32 HEX NUT
- 26	1012507	1	AIR INTAKE GASKET
- 27	1014541	1	CARBURETOR ASSEMBLY
			FOR DETAIL BREAKDOWN, SEE FIGURE 2-6.
- 28	1012509	1	CARBURETOR GASKET
- 29	1012907	1 1	GOVERNOR LINK
- 30	1012922	1	GOVERNOR SHAFT
- 31	1012905	1 1	GOVERNOR ARM (INSIDE)
- 32	1012908	1	BOLT, 6MM X 22MM HEX
- 33	7847	1 1	1/4-20 X 3/4 HEX BOLT
- 34	1011697	1	5/16" FLATWASHER
- 35	1012906	1	GOVERNOR ARM (OUTSIDE)
- 36	1028	1	1/4-20 HEX NUT
- 37	1013334	1:	AIR FILTER & ACCELERATOR BRACKET
- 38	1012900	1	BOLT-GOVERNOR SHAFT
- 39	1012533	1	SERVICE DECAL
- 40	1012901	1	GASKET, GOVERNOR SHAFT BOLT
- 41	1013991	1 1	BUSHING
- 42	1012931	2	BUSHING





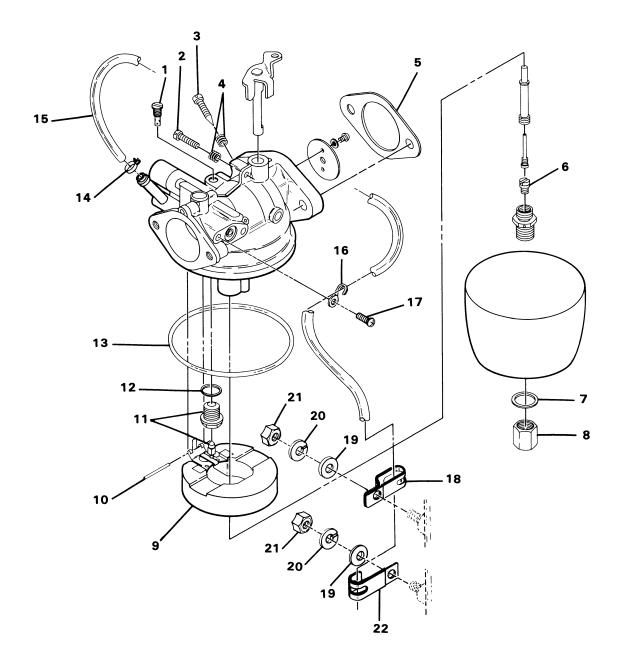


FIGURE 2-6. CARBURETOR ASSEMBLY. SEE LIST 2-6.

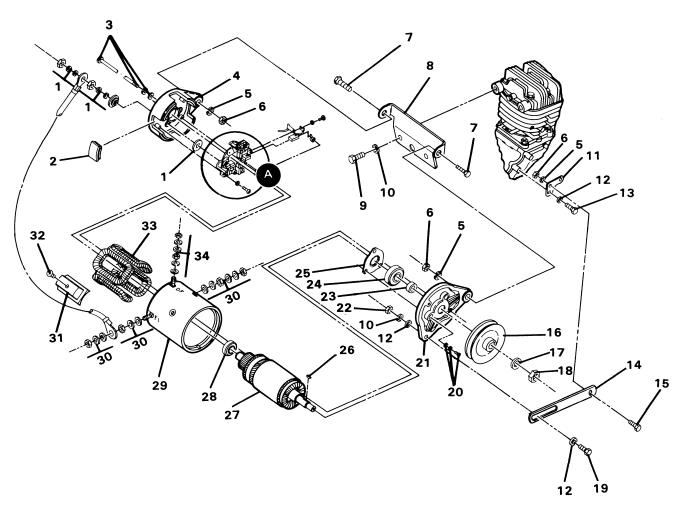


CARBURETOR ASSEMBLY

FIGURE- ITEM	PART	UNITS	
NUMBER	NUMBER	ASM	DESCRIPTION 1 2 3 4
6 -		1	CARBURETOR ASSEMBLY
		'	FOR ILLUSTRATION SEE FIGURE 2-6.
-	1012974	1	CARBURETOR REBUILD KIT
			INCLUDES ITEMS 1 THRU 8, 12 AND 13
- 1	1012786	1	JET, PILOT
- 2	1012787	1	SCREW, IDLE STOP
- 3	1012788	1	SCREW, PILOT
- 4	1012789	2	SPRING
- 5	1012509	1	GASKET
- 6	1012795	A/R	JET, MAIN 92.5
- 6	1012962	A/R	JET, MAIN 90.0
- 6	1012963	A/R	JET, MAIN 87.5 SEE MAINTENANCE AND
- 6	1012964	A/R	JET, MAIN 85.0 SERVICE MANUAL FOR
- 6	1013213	A/R	JET, MAIN 82.5 PROPER JET SELECTION
- 6	1013359	A/R	JET, MAIN 80.0
- 6	1013879	A/R	JET, MAIN 77.5
- 7	1012796	1 1	GASKET
- 8	1012797	1	NUT
- 9	1012794	1 1	FLOAT
- 10	1012793	1	PIN, FLOAT
- 11 - 12	1012791	1	NEEDLE VALVE ASSEMBLY
- 12 - 13	1012792	1 1	GASKET
- 13 - 14	1012790	1 1	GASKET
- 15	1013746		HOSE CLAMP, FLAT SPRING TYPE
- 16	1013685 1013689	1 1	HOSE, BLACK
- 17	1013699		HOSE CLAMP, CARBURETOR RETAINER
- 18	1013700	1 1	SCREW, SELF TAP 4MM X 6MM
- 19	1241	2	CLAMP, HOSE RETAINER — LARGE 5/16 FLATWASHER
- 20	7174	2	5/16 LOCKWASHER
- 21	1012528	2	8MM NUT
- 22	1013701		CLAMP, HOSE RETAINER - SMALL
		1	OD WIT, HOSE REPAIRER - SWIALE
		1 1	
l			
İ			







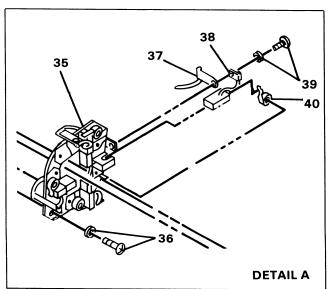


FIGURE 2-7. GENERATOR/STARTER. SEE LIST 2-7.



GENERATOR/STARTER

FIGURE-		1	
ITEM	PART NUMBER	UNITS PER	DESCRIPTION
NUMBER	·	ASM	1 2 3 4
7 -	1012316	1	GENERATOR/STARTER (COMPLETE)
			FOR ILLUSTRATION, SEE FIGURE 2-7
- 1	1012990	2	TERMINAL HARDWARE KIT (A1 AND A2)
- 2	1012991	4	BRUSH INSPECTION PORT COVER
- 3	1012992	2	BOLT, 6 X 180 CLAMP
- 4	1012993	1 1	COMMUTATOR END BELL
- 5	357	3	LOCKWASHER, 3/8
- 6	706	3	NUT, 3/8-16 HEX
- 7	705	9	CAP SCREW, 3/8-16 X 1-1/4" HEX HEAD
- 8	1014203	1	STARTER/GENERATOR MOUNTING BRACKET
- 9 10	1012442	2	CAP SCREW, 8 X 18 HEX HEAD
- 10	7174	2	LOCKWASHER, 5/16
- 11	1012928	1 1	STARTER/GENERATOR MOUNTING BRACKET (LOWER)
- 12	1241	3	Flatwasher, 5/16
- 13	1012929	2	BOLT, 8 X 43 HEX HEAD
- 14	1012335	1 1	STARTER/GENERATOR ADJUSTING BRACKET
- 15 16	1012463	1 1	BOLT, 3/8-16 X 7/8 HEX HEAD
- 16	1012341	1	PULLEY-STARTER/GENERATOR (GOLD COLOR)
164	1014000		FOR CARS WITH SERIAL NO. AG8801-135720 AND EARLIER)
- 16A	1014289	1 1	PULLEY-STARTER/GENERATOR (SILVER COLOR)
17	NO #		FOR CARS WITH SERIAL NO. AG8801-135721 AND LATER)
- 17 - 18	NO #		LOCKWASHER, M14, SEE ITEM 41
	NO #		NUT, M14 X 1.5 HEX, SEE ITEM 41
- 19	1015932		ROUND HEAD SQUARE NECK BOLT
- 20 - 21	NO #	3	SCREW, M5 X 18 (CROSS-RECESSED), SEE ITEM 41
- 21	1012999		END BELL-OUTPUT SHAFT
- 23	1242 1013000		NUT, 5/16-18 HEX
- 24	1013000	1 1	SPACER
- 25	1013001		BALL BEARING DOUBLE SEAL
- 26	1013002		BEARING RETAINER
- 27	1013003	$\begin{bmatrix} 1 \\ 1 \end{bmatrix}$	ARMATURE ACCEMBLY
- '	1013004	'	ARMATURE ASSEMBLY
- 28	1013005	1 1	INCLUDES ITEMS 23, 24, 25, AND 28
- 29	1013006		BALL BEARING DOUBLE SEAL
	1010000	1 ' 1	FRAME ASSEMBLY
- 30	1013007	2	INCLUDES ITEMS 30 THRU 34 TERMINAL HARDWARE KIT (F1 AND F2)
- 31	NO #	4	POLE PIECE
- 32	1013009	4	SCREW, POLE PIECE
- 33	1013010	1 1	FIELD COIL ASSEMBLY
- 34	1013017	1 1	TERMINAL HARDWARE KIT (DF)
- 35	1013011	1	BRUSH HOLDER
- 36	NO #	2	SCREW, M5 X 16, SEE ITEM 41
- 37	1013013	2	CROSSOVER LEAD
- 38	1014699	1	BRUSH PACKAGE
- 39	1013014	4	SCREW, M4 X 10, SEE ITEM 41
- 40	1013016	4	BRUSH SPRING
- 41	1013018	1 1	PULLEY NUT AND SCREW KIT
			INCLUDES ITEMS 17, 18, 20, 36 AND 39
		<u> </u>	





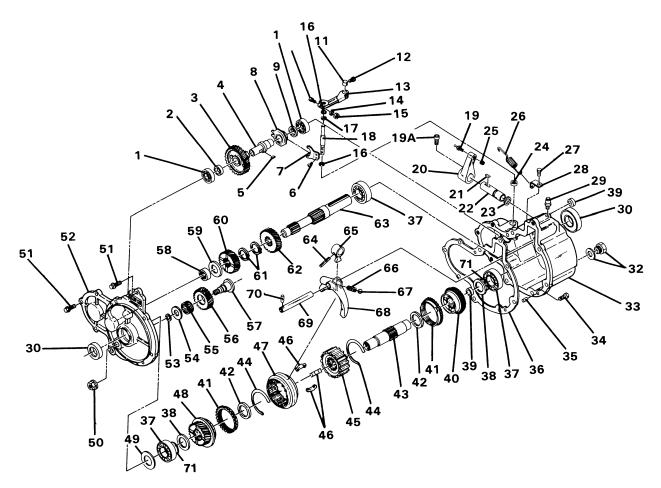


FIGURE 2-8. TRANSMISSION ASSEMBLY. SEE LIST 2-8.

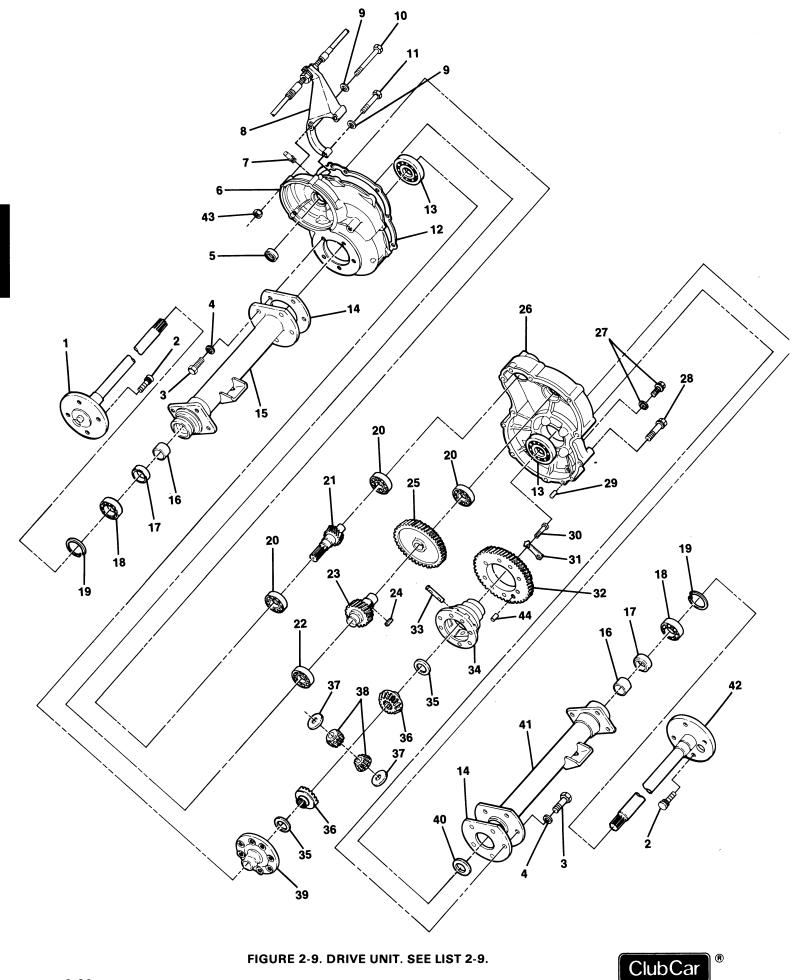
FIGURE- ITEM NUMBER	PART NUMBER	UNITS PER ASM	DESCRIPTION 1 2 3 4
8 -	1013624	1	TRANSMISSION ASSEMBLY
			FOR ILLUSTRATION, SEE FIGURE 2-8
- 1	1012761	2	BALL BEARING
- 2	1012759	1	SPACER-THICK
- 3	1012755	1	GOVERNOR GEAR, 41 TOOTH
- 4	1012756	1	GOVERNOR SHAFT
- 5	1012760	1	GOVERNOR SHAFT KEY
- 6	1012764	2	SCREW, M4 X O.7 X 6MM
- 7	1012763	1	GOVERNOR ARM, INTERNAL
- 8	1012757	1	GOVERNOR SLEEVE
- 9	1012758	1	SPACER-THIN
- 10	1012769	1	BOLT, M6 X 1 X 25MM HEX
- 11	1012772	1	GOVERNOR ARM PIVOT
- 12	1012773	1	BOLT, M5 X O.8 X 10MM HEX
- 13	1012768	1	GOVERNOR ARM, EXTERNAL
- 14	332	1	Washer, flat
- 15	1012919	1	NUT, M6 X 1
- 16	1012766	2	SNAP RING
- 17	1012765	1	WASHER
- 18	1012762	1	GOVERNOR ARM SHAFT
- 19	1010954	1	BALL STUD

TRANSMISSION ASSEMBLY CONTINUED

	<u> </u>	T	THANSWISSION ASSEMBLY CONTINUED
FIGURE- ITEM	PART NUMBER	UNITS	DESCRIPTION
NUMBER	NOMBER	ASM	1 2 3 4
- 19A	1012602	1	CAP SCREW, SOCKET HEAD, 10-24 X 3/8"
- 20	1012414	1	TRANSMISSION SHIFTER ARM, OUTSIDE
- 21	1012753	1	SHIFTER SHAFT KEY
- 22	1012751	1	SHIFTER SHAFT
- 23	1012754	1	O-RING
- 24	1012767] 1	OIL SEAL
- 25	8717	1	LOCKNUT, 1/4-28 NYLON
- 26	1012776	1	GOVERNOR SPRING
- 27	1012775	1	BOLT, M6 X 1 X 10MM HEX
- 28	1012774	1	SPRING BRACKET
- 29	1012711	1	BREATHER
- 30	1012714	2	OIL SEAL
- 32	1013759	1	DRAIN PLUG WITH GASKET
- 33	1013960	1	GEAR CASE
- 34	1012719	1	BOLT, M6 X 1 X 14MM HEX
- 35	1012710	2	DOWEL PIN
- 36	1012717	1	CASE GASKET
- 37	7336	3	BALL BEARING
- 38	1012744	2	THRUST WASHER
- 39	1012735	2	PLUG
- 40	1012736	1	GEAR ASSEMBLY, 36 TOOTH
- 41	1012742	2	SYNCHRONIZER RING
- 42	1012743	2	THRUST WASHER
- 43	1012734	1	OUTPUT SHAFT
- 44	1012741	2	SYNCHRO SPRING
- 45	1012738	1	CLUTCH HUB
- 46	1012740	3	SYNCHRO INSERT
- 47	1012739	1	SLEEVE
- 48	1012737	1	GEAR ASSEMBLY, 34 TOOTH
- 49	1012783	A/R	SHIM 0.2MM
- 49	1012784	A/R	SHIM 0.1MM
- 50	1012733	1	FLANGE NUT, M12 X 1.25
- 51	1012718	4	BOLT, M6 X 1 X 20MM HEX
- 52	1012715	1	COVER
- 53	1012732	1	O-RING
- 54	1012730	1	THRUST WASHER
- 55	1012731	1 1	NEEDLE BEARING
- 56	1012729	1	REVERSE IDLER GEAR
- 57 50	1012728		IDLER SHAFT
- 58 - 59	1012716	1	NEEDLE BEARING
- 59 - 59	1012723	A/R	THRUST WASHER, 3.0MM
- 59 - 59	1012724	A/R	THRUST WASHER, 3.3MM WHITE
- 60	1012725	A/R	THRUST WASHER, 3.6MM YELLOW
- 60 - 61	1012722 1012727	1	GEAR, 25 TOOTH
- 62		2	SNAP RING
- 62 - 63	1012721 1012720	1 1	GEAR, 27 TOOTH
- 63 - 64	1012720	1 1	INPUT SHAFT
- 65	1012752		ROLL PIN
- 66	1012748	1 1	SHIFTER ARM LEVER, INSIDE SHIFTER SPRING
- 67	1012748	1 1	SHIFTER BALL
- 68	1012747		SHIFTER BALL SLEEVE SHIFT ARM
- 69	1012746		SHIFT ROD
- 70	1012749		ROLL PIN
- 71	1016338	2	BELLEVILLE SPRING
. ,	.5.15555		STEED OF THIS







DS GASOLINE

DRIVE UNIT

9 - 1013664 1 DRIVE UNIT INCLUDES ALL ITEMS EXCEPT 8, 9, 10, 11 AND 43 FOR ILLUSTRATION, SEE FIGURE 2-9 1 1013787 1 INCLUDES ITEMS 2, 16, 18 AND 19 1	FIGURE- ITEM NUMBER	PART NUMBER	UNITS PER ASM	DESCRIPTION
NCLUDES ALL ITEMS EXCEPT 8, 9, 10, 11 AND 43			1 2011	1234
INCLUDES ALL ITEMS EXCEPT 8, 9, 10, 11 AND 43	9 -	1013664	1	DRIVE UNIT
FOR ILLUSTRATION, SEE FIGURE 2-9 1 1013787 8 LUG STUD 2 1013787 8 LUG STUD 3 1013780 10 BOLT (10 X 30) 10 1013781 10 COKWASHER - 6 1013775 1 IOLOWASHER - 7 1012711 1 BREATHER PLUG - 8 1013866 1 SHIFT CABLE SUPPORT BRACKET KIT INCLUDES ITEMS 9, 10, 11 AND 43 1 10 1013872 2 INCLUDES ITEMS 9, 10, 11 AND 43 1 10 1013872 2 INCLUDES ITEMS 9, 10, 11 AND 43 1 11 1012462 1 INCLUDES ITEMS 9, 10, 11 AND 43 1 11 1013788 1 GASKET - 10 1013788 1 GASKET - 11 1013788 1 GASKET - 15 1013789 2 GASKET AXLE TUBE - 16 1013788 2 GASKET AXLE TUBE - 16 1013788 2 BUSHING (FOR DRIVE UNIT SERIAL NO. 6100217 AND EARLIER) - 16 1013788 2 BUSHING (FOR DRIVE UNIT SERIAL NO. 6071277 AND EARLIER) - 16 1013788 2 BUSHING (FOR DRIVE UNIT SERIAL NO. 6071278 AND LATE) - 16 1013788 2 BUSHING (FOR DRIVE UNIT SERIAL NO. 6071278 AND LATE) - 17 1013794 2 AUGULT TYPEC - 10 1013795 1 BUSHING (FOR DRIVE UNIT SERIAL NO. 6071278 AND LATE) - 18 1011291 2 COUTER AXLE TUBE BEARING - 19 1013792 2 CIRCLIP, TYPEC - 20 7335 3 INPUT GEAR BEARING - 11 INTERMEDIATE GEAR BEARING - 11 INTERMEDIATE GEAR BEARING - 11 INTERMEDIATE GEAR BEARING - 11 INTERMEDIATE GEAR LARGE - 26 1013767 1 INTERMEDIATE GEAR LARGE - 27 1013798 2 FILL PLUG WITH GASKET - 28 1013763 10 PLUT GEAR - 30 1013771 2 PLUT GEAR - 30 1013771 2 PLUT GEAR - 41 1013781 A/R - 41 1014210 1 A/R CARLET LINE - 42 1013786 1 PLUT GEAR - 43 B233 3 INTERMEDIATE GEAR CASE — ILEFT HAND - 41 1013781 A/R - 41 1014210 1 A/R CARLET LINE - 42 1013786 1 PLUT GEAR - 43 B233 3 INTERMEDIATE GEAR PIGHT HAND - 44				
- 1				
- 2 1013787 8 LUG STUD 10 1013790 10 10 LOCKWASHER NPUT SHAFT OIL SEAL GEAR CASE — RIGHT HAND SEATHER PLUG SHEATHER PLUG SHEATHER PLUG SHEATHER PLUG SHEATHER PLUG SHEATHER PLUG SHIPT CABLE SUPPORT BRACKET KIT INCLUDES ITEMS 9, 10, 11 AND 43 1.4" FLATWASHER 1.4* FLATWASHER 1.4* FLATWASHER 1.4* 20 X 3.1-2" HEX BOLT 1.10 1013782 2 1.4* 20 X 3.1-2" HEX BOLT 1.10 1013788 2 GASKET AXLE TUBE BEARING GASKET AXLE TUBE ASSEMBLY — RIGHT HAND (FOR DRIVE UNIT SERIAL NO. 6100217 AND EARLIER) SUSHINIG (FOR DRIVE UNIT SERIAL NO. 60071277 AND EARLIER) SUSHINIG (FOR DRIVE UNIT SERIAL NO. 60071277 AND EARLIER) SUSHINIG (FOR DRIVE UNIT SERIAL NO. 60071277 AND EARLIER) SUSHINIG (FOR DRIVE UNIT SERIAL NO. 60071278 AND LATER) SUSHINIG (FOR DRIVE UNIT SERIAL NO. 60071278 AND LATER) SUSHINIG (FOR DRIVE UNIT SERIAL NO. 60071278 AND LATER) SUSHINIG (FOR DRIVE UNIT SERIAL NO. 60071278 AND LATER) SUSHINIG (FOR DRIVE UNIT SERIAL NO. 60071278 AND LATER) SUSHINIG (FOR DRIVE UNIT SERIAL NO. 6071278 AND LATER) SUSHINIG (FOR DRIVE UNIT SERIAL NO. 6071278 AND LATER) SUSHINIG (FOR DRIVE UNIT SERIAL NO. 6071278 AND LATER) SUSHINIG (FOR DRIVE UNIT SERIAL NO. 6071278 AND LATER) SUSHINIG (FOR DRIVE UNIT SERIAL NO. 6071278 AND LATER) SUSHINIG (FOR DRIVE UNIT SERIAL NO. 6071278 AND LATER) SUSHINIG (FOR DRIVE UNIT SERIAL NO. 60071278 AND LATER) SUSHINIG (FOR DRIVE UNIT SERIAL NO. 60071278 AND LATER) SUSHINIG (FOR DRIVE UNIT SERIAL NO. 60071278 AND LATER) SUSHINIG (FOR DRIVE UNIT SERIAL NO. 6007127 AND EARLIER) SUSHINIG (FOR DRIVE UNIT SERIAL NO. 6007127 AND EARLIER) SUSHINIG (FOR DRIVE UNIT SERIAL NO. 6007127 AND EARLIER) SUSHINIG (FOR DRIVE UNIT SERIAL NO. 6007127 AND EARLIER) SUSHINIG (FOR DRIVE UNIT SERIAL NO. 6007127 AND EARLIER) SUSHINIG (FOR DRIVE UNIT SERIAL NO. 6007127 AND EARLIER) SUSHINIG (FOR DRIVE UNIT SERIAL NO. 6007127 AND EARLIER) SUSHINIG (FOR DRIVE UNIT SERIAL NO. 6007127 AND EARLIER) SUSHINIG (FOR DRIVE UNIT SERIAL NO.	- 1	1013785	1	
- 3			l	INCLUDES ITEMS 2, 16, 18 AND 19
- 4				LUG STUD
- 5				BOLT (10 X 30)
- 6 1013756 1 GEAR CASE — RIGHT HAND 1013711 1 1 1 1 1 1 1 1 1				
- 7	- 1			
- 8 1013866 1 SHIFT CABLE SUPPORT BRACKET KIT INCLUDES ITEMS 9, 10, 11 AND 43 1				
10 1013872 2 1/4" FLATIVASHER 1 1/4" LO X 3-1/2" HEX BOLT 1 1012462 1 1/4" 20 X 3-1/2" HEX BOLT 1 1012462 1 1/4" 20 X 3-1/2" HEX BOLT 1 1013788 1 1 1013789 2 6ASKET AXLE TUBE BEARING 1 1013788 1 AXLE TUBE ASSEMBLY — RIGHT HAND (FOR DRIVE UNIT SERIAL NO. 6100218 AND LATER) BUSHING (FOR DRIVE UNIT SERIAL NO. 6071277 AND EARLIER) BUSHING (FOR DRIVE UNIT SERIAL NO. 6071277 AND EARLIER) BUSHING (FOR DRIVE UNIT SERIAL NO. 6071278 AND LATER) BUSHING (FOR DRIVE UNIT SERIAL NO. 6071278 AND LATER) BUSHING (FOR DRIVE UNIT SERIAL NO. 6071278 AND LATER) BUSHING (FOR DRIVE UNIT SERIAL NO. 6071278 AND LATER) BUSHING (FOR DRIVE UNIT SERIAL NO. 6071278 AND LATER) BUSHING (FOR DRIVE UNIT SERIAL NO. 6071278 AND LATER) BUSHING (FOR DRIVE UNIT SERIAL NO. 6071278 AND LATER) BUSHING (FOR DRIVE UNIT SERIAL NO. 6071278 AND LATER) BUSHING (FOR DRIVE UNIT SERIAL NO. 6071278 AND LATER) BUSHING (FOR DRIVE UNIT SERIAL NO. 6071278 AND LATER) BUSHING (FOR DRIVE UNIT SERIAL NO. 6071278 AND LATER) BUSHING (FOR DRIVE UNIT SERIAL NO. 6071278 AND LATER) BUSHING (FOR DRIVE UNIT SERIAL NO. 6071278 AND LATER) BUSHING (FOR DRIVE UNIT SERIAL NO. 6071278 AND LATER) BUSHING (FOR DRIVE UNIT SERIAL NO. 6071274 AND EARLIER) BUSHING (FOR DRIVE UNIT SERIAL NO. 6100218 AND LATER) BUSHING (FOR DRIVE UNIT SERIAL NO. 6100217 AND EARLIER) BUSHING (FOR DRIVE UNIT SERIAL NO. 6100218 AND LATER) BUSHING (FOR DRIVE UNIT SERIAL NO. 6100218 AND LATER) BUSHING (FOR DRIVE UNIT SERIAL NO. 6100218 AND LATER) BUSHING (FOR DRIVE UNIT SERIAL NO. 6100218 AND LATER) AXLE TUBE BEARING INTERNEDIATE GEAR CASE — RIGHT HAND FURTHER ORDER FURTHER ORD				
- 9 332 6 1/4" FLATWASHER 1 1/4-20 X 4" HEX BOLT 1 1012462 1 1 1/4-20 X 3" HEX BOLT 1/4 HEX BOLT 1 1/4-20 X 3" HEX BOLT 1 1/4-	· ° 1	1013600	'	
- 10	- 9	332	۱	
- 11				· ·
-12 1013758 1 1 GASKET -13 7330 2 1 INNER AXLE, TUBE BEARING -14 1013789 2 GASKET — AXLE TUBE -15 1013783 1 AXLE TUBE ASSEMBLY — RIGHT HAND (FOR DRIVE UNIT SERIAL NO. 6100217 AND EARLIER) -16 1013788 2 BUSHING (FOR DRIVE UNIT SERIAL NO. 6100218 AND LATER) -16 1014207 1 AXLE TUBE ASSEMBLY — RIGHT HAND (FOR DRIVE UNIT SERIAL NO. 6010217 AND EARLIER) -17 1013794 2 BUSHING WITH GROOVE IN END (FOR DRIVE UNIT SERIAL NO. 6071277 AND EARLIER) -18 1011291 2 CUTER AXLE TUBE BEARING -19 1013792 2 CURCLIP, TYPEC -20 7335 3 INPUT GEAR BEARING -21 1013764 1 INTERMEDIATE GEAR BEARING -22 7336 1 INTERMEDIATE GEAR — SMALL -24 1013780 1 KEY, SUNK -25 1013765 1 INTERMEDIATE GEAR — LARGE -26 1013757 1 GEAR CASE — LEFT HAND -27 1013759 2 FILL PLUG WITH GASKET -28 1013763 10 BOLT (6 X 50) -29 1012710 2 PIN, DOWEL -30 1013779 8 BOLT (6 X 50) -31 1013772 1 DIFFERENTIAL FIN -33 1013772 1 DIFFERENTIAL FIN -34 1013768 1 DIFFERENTIAL GEAR -35 1013773 2 PLATE, THRUST (DIFFERENTIAL GEAR) -36 1013771 2 DIFFERENTIAL GEAR -41 1013784 1 DIFFERENTIAL GEAR -41 1013786 1 DIFFERENTIAL GEAR -41 1013786 1 DIFFERENTIAL GEAR -41 1013786 1 DIFFERENTIAL GEAR -41 1013786 1 DIFFERENTIAL GEAR -41 1013786 1 DIFFERENTIAL GEAR -41 1013786 1 DIFFERENTIAL GEAR -41 1013786 1 DIFFERENTIAL GEAR -41 1013786 1 DIFFERENTIAL GEAR -41 1013786 1 DIFFERENTIAL GEAR -41 1013786 1 DIFFERENTIAL GEAR -41 1013786 1 DIFFERENTIAL GEAR -41 1013786 1 DIFFERENTIAL GEAR -41 1013786 1 DIFFERENTIAL GEAR -41 1013786 1 DIFFERENTIAL GEAR -41 1013786 1 DIFFERENTIAL GEAR -41 1013786 1 DIFFERENTIAL GEAR -41 1013786 1 DIFFERENTIAL GEAR -42 1013786 1 DIFFERENTIAL GEAR -43 8233 3 3 144-20 NYLON LOCKNUT				
- 13			1	
- 14	- 13			
15	- 14			
FOR DRIVE UNIT SERIAL NO. 6100217 AND EARLIER	- 15	1013783	1	
15A				
- 16	- 15A	1014209	1	
- 166				(FOR DRIVE UNIT SERIAL NO. 6100218 AND LATER)
- 17			2	BUSHING (FOR DRIVE UNIT SERIAL NO. 6071277 AND EARLIER)
-17	1	1014207	1	BUSHING WITH GROOVE IN END (FOR DRIVE UNIT SERIAL NO. 6071278 AND LATER)
- 19	The state of the s			AXLE SHAFT OIL SEAL
- 20				
- 21	i i			
- 22	- 1			
1013766				· ·
1			1	
1013765				
- 26				
- 27				
- 28			1	
- 29	- 28			
- 30	- 29	1012710	2	
1	- 30	1013779	8	BOLT (8 X 37)
- 33	- 31	1013782	4	PLATE, LOCK
- 34		1013767	1	OUTPUT GEAR
- 35	1			
- 36				
- 37			•	·
- 38	1			
- 39				· · · · · · · · · · · · · · · · · · ·
- 40	1			
- 41				
(FOR DRIVE UNIT SERIAL NO. 6100217 AND EARLIER) - 41A				
- 41A 1014210 1 AXLE TUBE ASSEMBLY — LEFT HAND (FOR DRIVE UNIT SERIAL NO. 6100218 AND LATER) - 42 1013786 1 AXLE ASSEMBLY, LEFT INCLUDES ITEMS 2, 16, 18 AND 19 - 43 8233 3 1/4-20 NYLON LOCKNUT		.010704	1 '	
(FOR DRIVE UNIT SERIAL NO. 6100218 AND LATER) - 42	- 41A	1014210	1	
- 42 1013786 1 AXLE ASSEMBLY, LEFT INCLUDES ITEMS 2, 16, 18 AND 19 - 43 8233 3 1/4-20 NYLON LOCKNUT			1	
INCLUDES ITEMS 2, 16, 18 AND 19 - 43 8233 3 1/4-20 NYLON LOCKNUT	- 42	1013786	1	,
- 43 8233 3 1/4-20 NYLON LOCKNUT	1			•
- 44 1014193 1 PIN, DOWEL	- 43	8233	3	
	- 44	1014193	1	
	j		1	
			1	
	i		1	





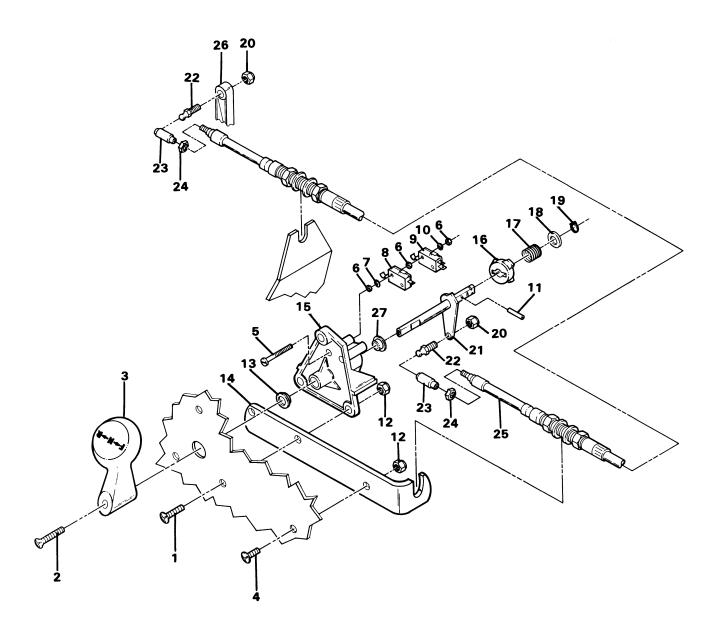


FIGURE 2-10. F&R SHIFTER ASSEMBLY. SEE LIST 2-10.



F&R SHIFTER ASSEMBLY

FIGURE- ITEM	PART	UNITS	DESCRIPTION
NUMBER	NUMBER	ASM	1 2 3 4
10 -	NO #	1 1	F&R SHIFTER ASSEMBLY
		1	FOR ILLUSTRATION, SEE FIGURE 2-10
- 1	8251	3	SCREW, 1/4-20 X 1.00" PHILLIPS HEAD
- 2	1013198	1	#8-32 PHILLIPS MACHINE SCREW
- 3	1012987	1	F&R HANDLE
- 4	8248	1	SCREW, 1/4-20 X 3/4" PHILLIPS HEAD
- 5	1012594	2	SCREW, #4-40 X 1.00" MACHINE
- 6	8057	6	NUT, #4-40 UNC HEX
- 7	1012431	2	FLATWASHER, #4
- 8	1014808	1	LIMIT SWITCH
- 9	1014807	1	LIMIT SWITCH
- 10	8058	2	LOCKWASHER, #4
- 11	1013591	1	1/8" ROLL PIN
- 12	8233	4	LOCKNUT, 1/4-20 NYLON
- 13	1032	1	NYLON BUSHING
- 14	1012254	1	CABLE SUPPORT BRACKET
- 15	1013898	1	F&R SHIFTER BASE
- 16	1014089	1	NEUTRAL LOCK-OUT CAM KIT
		1	INCLUDES ITEM 18
- 17	1013590	1	SPRING — F&R CAM
- 18	1014065	1	FLATWASHER-DELRIN
- 19	1013589	1	RETAINING RING
- 20	8717	2	LOCKNUT, 1/4-28 NYLON
- 21	1013587	1	F&R BELL CRANK WELDMENT
- 22	1010954	2	BALL STUD, 1/4-28 UNF X .25
- 23 - 24	1012333	2	BALL JOINT
- 2 4 - 25	7893 1013085	2	NUT, #10-32 UNF HEX
- 25	1013065	1	TRANSMISSION SHIFT CABLE
- 26	1012414	1	INCLUDES ITEMS 23 AND 24 TRANSMISSION SHIFT LEVER
- 27	7049	1	NYLON BUSHING
	7043	1 '	NILON BOSHING
			1





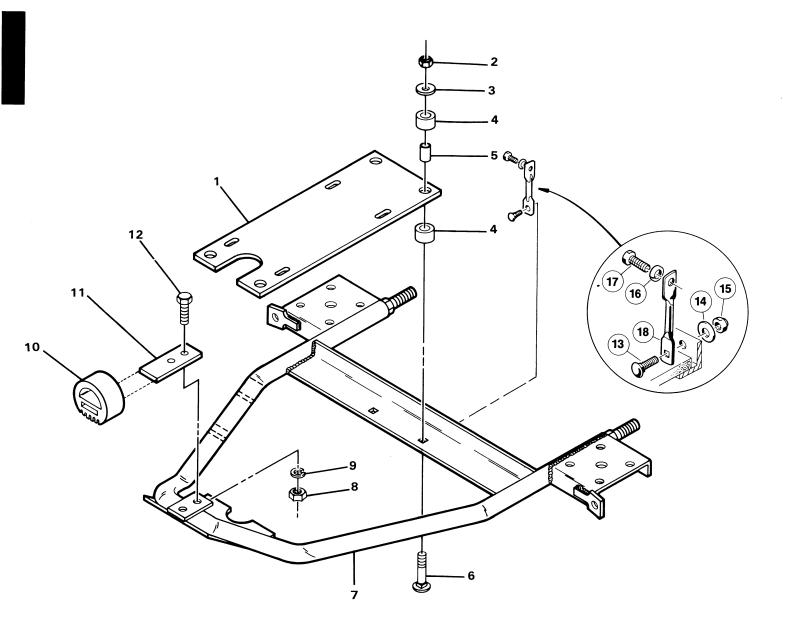


FIGURE 2-11. INNER FRAME ASSEMBLY. SEE LIST 2-11.



INNER FRAME ASSEMBLY

FIGURE-	Γ	T	INNER FRAME ASSEMBLY
ITEM NUMBER	PART NUMBER	UNITS PER ASM	DESCRIPTION 1 2 3 4
		1 7.0	
11 -	NO #	1	INNER FRAME ASSEMBLY
			FOR ILLUSTRATION, SEE FIGURE 2-11
- 1	1012168	1	ENGINE MOUNTING PLATE
- 2	8754	4	LOCKNUT, 3/8-16 NYLON
- 3	808	4	FLATWASHER, 3/8
- 4	1012290	8	ENGINE MOUNT
- 5	1012291	4	STEEL BUSHING
- 6	1012428	4	NECK BOLT, 3/8-16 ROUND HEAD SQUARE
- 7	1012161	1	INNER FRAME WELD ASSEMBLY
- 8 - 9	706	2	NUT, 3/8-16 HEX
- 10	357 1012164	2	LOCKWASHER, 3/8
- 11	1012164	1	INNER FRAME SNUBBER
- 12	320	1 2	BRACKET SNUBBER
- 13	1015932	1	BOLT, 3/8-16 HEX
- 14	1241	1 1	5/16-18 X 1 ROUND HEAD SQUARE NECK SCREW 5/16" DIAMETER FLATWASHER
- 15	7473	1 1	5/16-18 NYLON LOCKNUT
- 16	7174	1	5/16" DIAMETER LOCKWASHER
- 17	1010577	1	5/16-18 X 1-1/2" HEX HEAD SCREW
- 18	1016200	1	TRANSMISSION STRAP
		1 1	
		1 1	
		1 1	
		1 1	
		1 1	
		i i	
		1 1	
		1 1	
j			
		1 1	
]]	
]]	





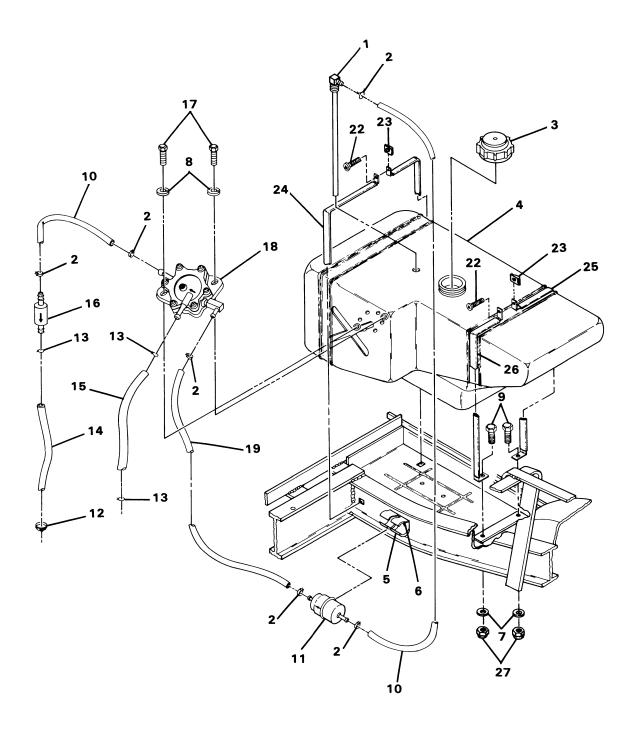


FIGURE 2-12. FUEL SYSTEM ASSEMBLY. SEE LIST 2-12.



FIGURE-	PART	UNITS	
ITEM NUMBER	NUMBER	PER	DESCRIPTION
		ASIM	1234
12 -	NO#	1	FUEL SYSTEM ASSEMBLY
	,,,,,,,,,,,,,,,,,,,,,,,,,,,,,,,,,,,,,,,	1 '	FOR ILLUSTRATION, SEE FIGURE 2-12
- 1	1012619	1	TUBE, FUEL PICK-UP
- 2	1013134	6	CLAMP, HOSE (RED)
- 3	1012306	1	CAP, FUEL TANK
- 4	1014159	1	FUEL TANK KIT
4.4			(FOR CARS WITH SERIAL NO. AG8706-112439 & EARLIER)
- 4A	1013970	1	FUEL TANK
- 5	1012410		(FOR CARS WITH SERIAL NO. AG8706-112440 & LATER)
- 6	1012418 7973	1	BRACKET, FUEL FILTER
- 7	332	2 2	RIVET, POP
- 8	451	2	FLATWASHER, 1/4" LOCKWASHER, 1/4"
- 9	7847	2	HEX HEAD BOLT, 1/4-20 x 3/4"
- 10	NO #	2	LINE, FUEL, 18" (SEE ITEM 20)
- 11	1012342	1 1	FUEL FILTER, LARGE
- 12	1013687	1	CLAMP, HOSE 3/8 "
- 13	1012649	3	CLAMP, HOSE SINGLE WIRE
- 14	NO #	1	LINE, FUEL 2-1/4" (SEE ITEM 21)
- 15	NO #	1	LINE, PULSE 16-1/4" (SEE ITEM 21)
- 16	1013684	1	FUEL FILTER, SMALL
- 17	1012124	2	BOLT, 1/4-20 x 1/2" HEX
- 18	1013630	1	IMPULSE FUEL PUMP
- 18A	1013762	A/R	IMPULSE FUEL PUMP REBUILD KIT (NOT SHOWN)
- 19	NO #	1	LINE, FUEL (13") (SEE ITEM 20)
- 20	1012293	A/R	CLEAR FUEL LINE (ORDER BY FEET ONLY)
- 21 - 22	1013692	A/R	BLACK FUEL LINE (ORDER BY FEET ONLY)
- 23	1011988 1014116	2	SCREW, 1/4-20 x 2" PHILLIPS TRUSS HEAD
- 24	1013972	2	NUT, 1/4-20 "U" TYPE FRONT FUEL STRAP ASSEMBLY
- 25	1013975		REAR INNER FUEL STRAP ASSEMBLY
- 26	1013974	lil	REAR OUTTER FUEL STRAP ASSEMBLY
- 27	8233	2	NYLON LOCKNUT, 1/4-20
		-	20011101, 17 1 20
		1 1	
		1	
į		1 1	
		1 1	
İ		1 1	
ļ			





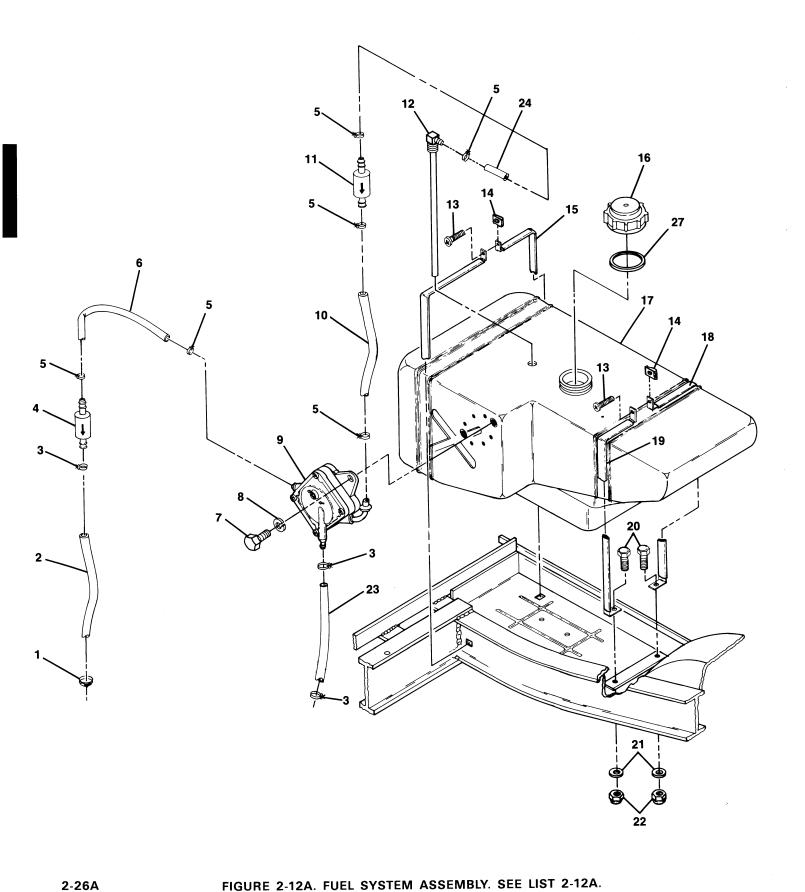


FIGURE 2-12A. FUEL SYSTEM ASSEMBLY. SEE LIST 2-12A.



FIGURE- ITEM NUMBER	PART NUMBER	UNITS	DESCRIPTION	
		ASM	1 2 3 4	
12A -	NO #	1	FUEL SYSTEM ASSEMBLY	
		'	FOR ILLUSTRATION, SEE FIGURE 2-12A	
- 1	1013687	1	CLAMP, HOSE 3/8"	
- 2	NO#	1	LINE, FUEL, 2-1/4" (SEE ITEM 26)	
- 3	1012649	3	CLAMP, HOSE SINGLE WIRE	
- 4	1014522	1	FUEL FILTER, SECONDARY	
- 5	1013134	6	CLAMP, HOSE (RED)	
- 6 `	NO #	1	LINE, FUEL, 18" (SEE ITEM 25)	
- 7	1012124	2	BOLT, 1/4-20 X 1/2" HEX	
- 8	451	2	LOCKWASHER, 1/4"	
- 9	1014523	1	IMPULSE FUEL PUMP	
- 9A	1014524	A/R	IMPULSE FUEL PUMP REBUILD KIT (NOT SHOWN)	
- 10	NO #	1	LINE, FUEL, 6" (SEE ITEM 25)	
- 11	1013684	1	FUEL FILTER, PRIMARY	
- 12	1012619	1	TUBE, FUEL PICK-UP	
- 13	1011988	2	SCREW, 1/4-20 X 2" PHILLIPS TRUSS HEAD	
- 14	1014116	2	NUT, 1/4-20 "U" TYPE	
- 15	1013972	1	FRONT FUEL STRAP ASSEMBLY	
- 16	1012306	1	CAP, FUEL TANK	
			INCLUDES ITEM 27	
- 17	1013970	1	FUEL TANK	
- 18	1013975	1	REAR INNER FUEL STRAP ASSEMBLY	
- 19	1013974	1	REAR OUTER FUEL STRAP ASSEMBLY	
- 20	7847	2	HEX HEAD BOLT, 1/4-20 X 3/4"	
- 21	332	2	FLATWASHER, 1/4"	
- 22	8233	2	NYLON LOCKNUT, 1/4-20	
- 23	NO #	1 1	LINE, PULSE (16-1/4") (SEE ITEM 26)	
- 24	NO #	1 1	LINE, FUEL (2") (SEE ITEM 25)	
- 25	1012293	A/R	CLEAR FUEL LINE (ORDER BY FEET ONLY)	
- 26	1013692	A/R	BLACK FUEL LINE (ORDER BY FEET ONLY)	
- 27	1014535	1	GASKET, FUEL TANK CAP	
l				
i				
1				
		1 1		





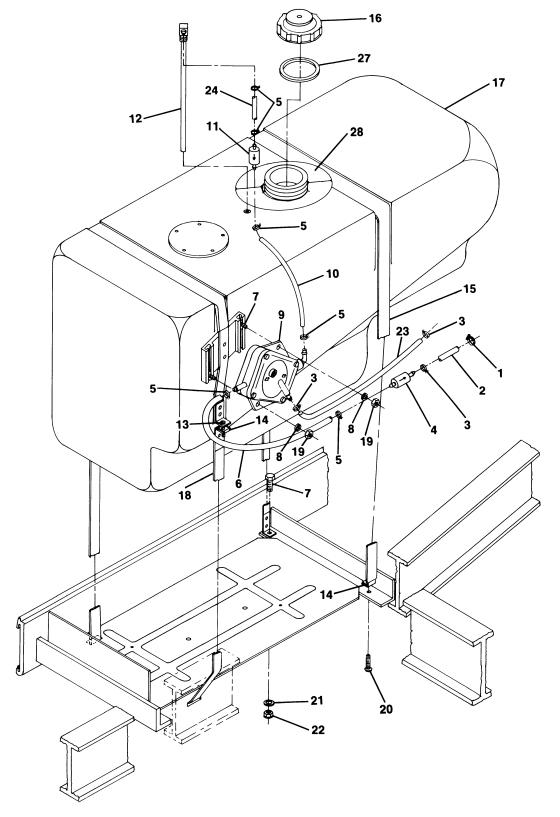


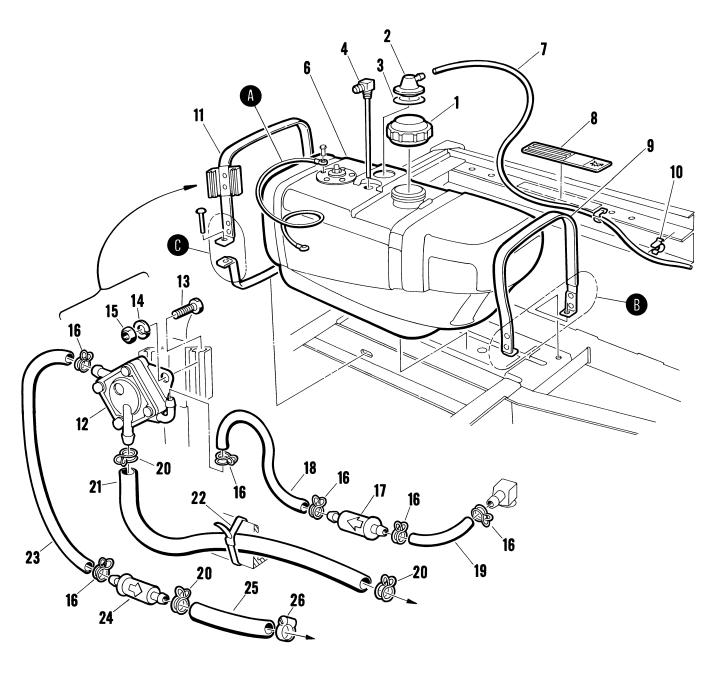
FIGURE 2-12B. FUEL SYSTEM ASSEMBLY. SEE LIST 2-12B.



FIGURE- ITEM NUMBER	PART NUMBER	UNITS PER ASM	DESCRIPTION
		ASM	1 2 3 4
12B -	NO #	1	FUEL SYSTEM ASSEMBLY
	,		FOR ILLUSTRATION, SEE FIGURE 2-12B
- 1	1013687	1	CLAMP, HOSE 3/8"
- 2	NO #	1	LINE, FUEL, (2-1/4") (SEE ITEM 26)
- 3	1012649	3	CLAMP, HOSE SINGLE WIRE
- 4	1014522	1	FUEL FILTER, SECONDARY
- 5	1013134	6	CLAMP, HOSE (RED)
- 6 - 7	NO #	1	LINE, FUEL, 18" (SEE ITEM 25)
- / - 8	7847	3	BOLT, 1/4-20 X 3/4" HEX
- 9	451 1014523	2	LOCKWASHER, 1/4"
- 9A	1014524	1 A/R	IMPULSE FUEL PUMP
- 10	NO #	1 1	IMPULSE FUEL PUMP REBUILD KIT (NOT SHOWN)
- 11	1013684	1	LINE, FUEL, 6" (SEE ITEM 25) FUEL FILTER, PRIMARY
- 12	1012619	1	TUBE, FUEL PICK-UP
- 13	1011988	2	SCREW, 1/4-20 X 2" PHILLIPS TRUSS HEAD
- 14	1014116	2	NUT, 1/4-20 % 2 PHILLIPS TRUSS HEAD
- 15	1014927	1	FRONT FUEL STRAP ASSEMBLY
- 16	1012306	1	CAP, FUEL TANK
			INCLUDES ITEM 27
- 17	1014499	1	FUEL TANK
- 18	1014928	1	REAR FUEL STRAP ASSEMBLY
- 19	1028	2	NUT, 1/4-20 HEX
- 20	1013176	1	1/4-20 X 2.50 PHILLIPS TRUSS HEAD SCREW
- 21 - 22	332	1	FLATWASHER, 1/4"
- 23	8233 NO #	1	NYLON LOCKNUT, 1/4-20
- 24	NO #	1 1	LINE, PULSE (16-1/4") (SEE ITEM 26)
- 25	1012293	A/R	LINE, FUEL (2") (SEE ITEM 25)
- 26	1013692	A/R	CLEAR FUEL LINE (ORDER BY FEET ONLY) BLACK FUEL LINE (ORDER BY FEET ONLY)
- 27	1014535	1	GASKET, FUEL TANK CAP
- 28	1015216	1 1	GAS TANK WARNING LABEL
			S. O. WARRING ENDEE
İ			
l			
l			
l			
l			
ľ			







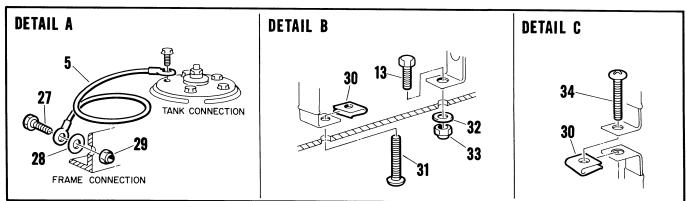


FIGURE 2-12C. FUEL SYSTEM ASSEMBLY. SEE LIST 2-12C.



FIGURE-		UNITS	
ITEM	PART NUMBER	PER	DESCRIPTION
NUMBER	HOMBER	ASM	1 2 3 4
12C -	NO #		FUEL SYSTEM ASSEMBLY
			FOR ILLUSTRATION, SEE FIGURE 2-12C
- 1	1015188	1	FUEL TANK CAP
- 2	1015143	1	FUEL TANK VENT
- 3	1015139	1	INSULATION GROMMET
- 4	1012619	1	FUEL PICK-UP TUBE
- 5	1015921	1	WIRE ASSEMBLY, #18 BLACK
- 6	1015498	1	FUEL TANK ASSEMBLY
		1	INCLUDES ITEMS 1 THRU 5 AND FUEL TANK
- 7	1015501	1	VENT FUEL LINE, 33"
- 8	1015476	1 1	DANGER DECAL
- 9	1014928	1	REAR FUEL STRAP ASSEMBLY
- 10	1015502	3	CLIP
- 11	1014927	1	FRONT FUEL STRAP ASSEMBLY
- 12	1014523	1	FUEL PUMP
- 13	7847	3	HEX HEAD BOLT, 1/4-20 X 3/4
- 14	451	2	LOCKWASHER, HEL SP, 1/4" DIAMETER
- 15	1028	2	HEX NUT,1/4-20
- 16	1013134	6	HOSE CLAMP (RED)
- 17	1013684	1 1	PRIMARY FUEL FILTER (WHITE)
- 18	NO #	1 1	FUEL LINE, 6"
			SEE ITEM 35
- 19	NO #	1	FUEL LINE, 2"
			SEE ITEM 35
- 20	1012649	3	HOSE CLAMP
- 21	NO #	1	FUEL LINE, 19-1/4"
1			SEE ITEM 36
- 22	8639	1	TIE WRAP (IF USED)
- 23	NO #	1 1	FUEL LINE, 22"
			SEE ITEM 35
- 24	1014522	1	SECONDARY FUEL FILTER (BLUE)
- 25	NO #	1	FUEL LINE,2-1/4"
		1 1	SEE ITEM 36
- 26	1013687	1 1	HOSE CLAMP, 3/8" DIAMETER
- 27	7173	1 1	HEX HEAD BOLT, 5/16-18 X 3/4
- 28	1011578	1 1	FLATWASHER, 5/16" DIAMETER
- 29	7473	1	NYLON LOCKNUT, 5/16-18
- 30	1014116	2	SPEED NUT,U-TYPE, 1/4-20
- 31	1013176	1	PH TR HEAD SCREW, 1/4-20 X 2-1/2
- 32	332	1	FLATWASHER, 1/4" DIAMETER
- 33	8233	1	NYLON LOCKNUT, 1/4-20
- 34	1011988	1 1	PH TR HEAD SCREW, 1/4-20 X 2
- 35	1012293	A/R	FUEL LINE
- 36	1013692	A/R	FUEL LINE
Ì	1014968		FUEL PUMP AND FILTER ASSEMBLY
		1 1	INCLUDES ITEMS 12, 16 THRU 21, AND 23 THRU 26
]		1	
			•
į			
j			
1			
Ī			
		1 1	
- 1]	





Section III SUSPENSION AND STEERING GROUP

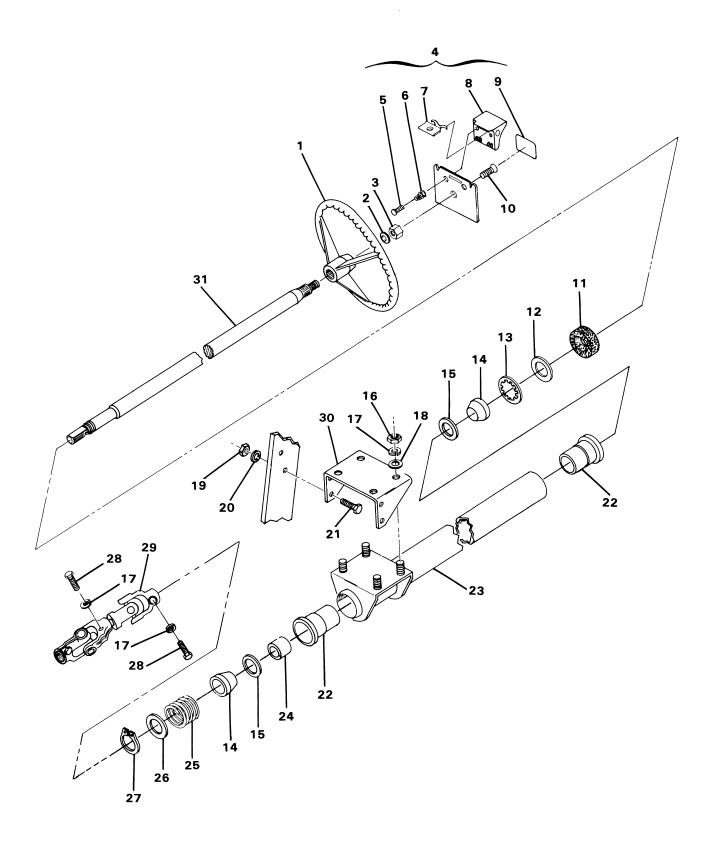


FIGURE 3-1. STEERING COLUMN ASSEMBLY. SEE LIST 3-1.



STEERING COLUMN ASSEMBLY

STEERING COLUMN ASSEMBLY						
FIGURE- ITEM NUMBER	PART NUMBER	UNITS PER ASM	DESCRIPTION 1 2 3 4			
1 -	NO #	1	STEERING COLUMN ASSEMBLY			
			FOR ILLUSTRATION, SEE FIGURE 3-1			
- 1	1012569	1	WHEEL, STEERING			
- 2	1010193	1	FLATWASHER, 5/8"			
- 3	7209	1	NUT, SCORECARD			
- 4	1013434	1	SCORECARD KIT			
- 5	1012565	١.,	INCLUDES ITEMS 5 THRU 9			
- 5 - 6	1012565	2	SCREW, PHILLIPS PAN HEAD, TAPPING			
- 0 - 7	1012566	2	SPRING, COMPRESSION			
- 8	1014260 1012504	1	CLIP-PENCIL HOLDER			
- 9	1012304	1 1	PENCIL HOLDER			
- 10	7216	1 1	OPERATING INSTRUCTIONS DECAL			
- 11	1012466	1	SCREW, FLAT HEAD 5/16-18			
- 12	1014211		COVER, DUST			
- 13	1014214	'	SEAL BEARING RING, RETAINING			
- 14	1014125	2	WEDGE			
- 15	1014213	2	BEARING			
- 16	1012528	4	NUT, 8MM X 1-1/4"			
- 17	7174	6	LOCKWASHER, 5/16"			
- 18	1241	4	FLATWASHER, 5/16"			
- 19	8754	4	LOCKNUT, 3/8-16			
- 20	334	4	FLATWASHER, 3/8"			
- 21	320	4	BOLT, HEX, 3/8-16			
- 22	1014126	2	BEARING SEAT			
- 23	1012603	1	COLUMN WELD ASSEMBLY			
- 24	1014212	1	SPACER			
- 25	1014217	1	SPRING			
- 26	1012604	1	WASHER			
- 27	1012605	1	SNAP RING			
- 28	1012830	2	BOLT, HEX, 8MM			
- 29	1013861	1	JOINT YOKE COMPOUND STEERING			
l			INCLUDES ITEMS 17 AND 28			
- 30	1013922	1	PLATE, STEERING MOUNTING			
- 31	NO #	1	SHAFT (SEE ITEM 32)			
- 32	1014268	1	STEERING COLUMN AND MOUNTING PLATE ASSEMBLY			
	4044040		INCLUDES ITEMS 11 THRU 18, 22 THRU 27, 30 AND 31			
- 33	1014216	A/R	STEERING COLUMN REBUILT KIT			
			INCLUDES ITEMS 11 THRU 15, 22, 24 AND 25			
ŀ						
1						
ı						
1						
į						
İ			j			
			l			
		L				





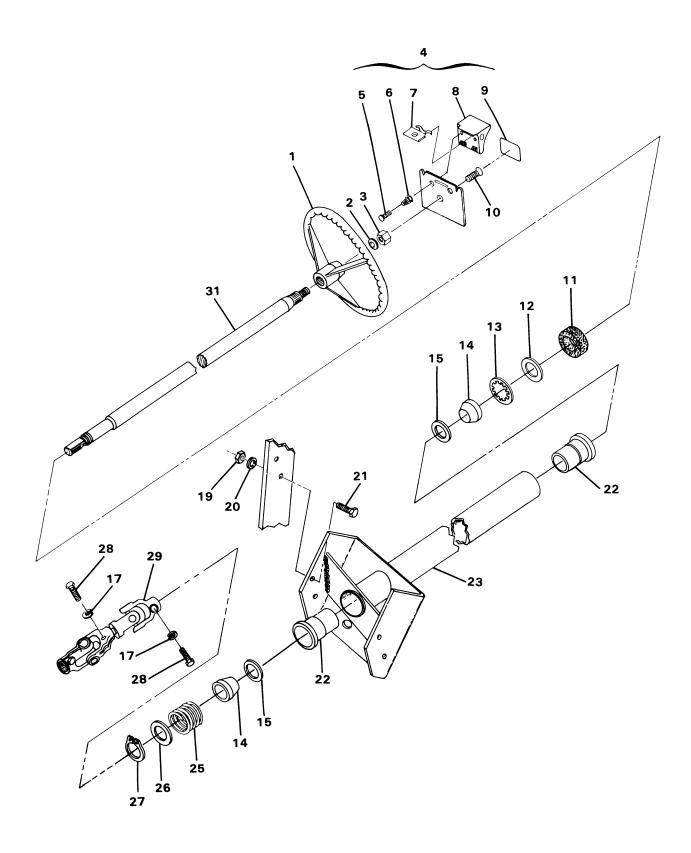


FIGURE 3-1A. STEERING COLUMN ASSEMBLY. SEE LIST 3-1A.



STEERING COLUMN ASSEMBLY

FIGURE- ITEM	PART	UNITS	
NUMBER	NUMBER	PER ASM	DESCRIPTION 1 2 3 4
1A -	NO #	1	STEERING COLUMN ASSEMBLY
		İ	FOR ILLUSTRATION, SEE FIGURE 3-1A
- 1	1012569	1	WHEEL, STEERING
- 2	1010193	1	FLATWASHER, 5/8"
- 3	7209	1	NUT, SCORECARD
- 4	1013434	1	SCORECARD KIT
_	4040	İ	INCLUDES ITEMS 5 THRU 9
- 5 - 6	1012565	2	SCREW, PHILLIPS PAN HEAD, TAPPING
- 6 - 7	1012566	2	SPRING, COMPRESSION
- <i>7</i> - 8	1014260	1 1	CLIP-PENCIL HOLDER
- 9	1012504	1 1	PENCIL HOLDER
- 10	1013389 7216	1	OPERATING INSTRUCTIONS DECAL
- 11	1012466	1	SCREW, FLAT HEAD 5/16-18
- 12	1014211	1 1	COVER, DUST
- 13	1014214		SEAL BEARING RING, RETAINING
- 14	1014125	2	WEDGE
- 15	1014213	2	BEARING
- 17	7174	2	LOCKWASHER, 5/16"
- 19	8754	4	LOCKNUT, 3/8-16
- 20	334	4	FLATWASHER, 3/8"
- 21	320	4	BOLT, HEX, 3/8-16
- 22	1014126	2	BEARING SEAT
- 23	NO #	1	COLUMN WELD ASSEMBLY
- 25	1014217	1	SPRING
- 26	1012604	1	WASHER
- 27	1012605	1	SNAP RING
- 28	1012830	2	BOLT, HEX, 8MM
- 29	1013861	1	JOINT YOKE COMPOUND STEERING
			INCLUDES ITEMS 17 AND 28
- 31	NO #	1	SHAFT (SEE ITEM 32)
- 32	1014268	1	STEERING COLUMN ASSEMBLY
- 33	1014040	1	INCLUDES ITEMS 11 THRU 15, 22 THRU 27, AND 31
- 33	1014216	A/R	STEERING COLUMN REBUILT KIT
			INCLUDES ITEMS 11 THRU 15, 22, 24 AND 25
		1	
		1	
		1	





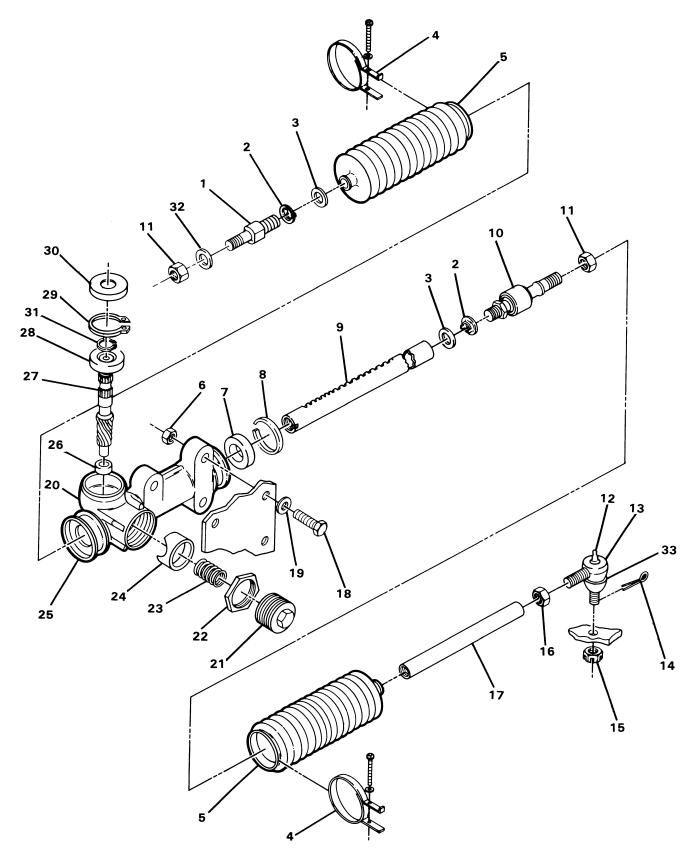


FIGURE 3-1. STEERING ASSEMBLY. SEE LIST 3-1.



STEERING ASSEMBLY

FIGURE-		UNITE					
ITEM	PART NUMBER	UNITS	DESCRIPTION				
NUMBER		ASM	1 2 3 4				
1 -	NO #	1	STEERING ASSEMBLY				
			FOR ILLUSTRATION, SEE FIGURE 3-1				
- 1	1013053	1	BOLT, STOPPER, 12MM				
- 2	1013040	2	Lockwasher, tie rod				
- 3	1013039	2	WASHER, TIE ROD STOPPER				
- 4	1013034	2	BAND, BELLOWS				
- 5	1013035	2	SEAL, DUST				
- 6	1010138	3	LOCKNUT, 3/8-16				
- 7	1013036	1 1	BUSHING, RACK				
- 8	1013037	1 1	RING, SNAP				
- 9	NO #	1 1	RACK, STEERING (SEE ITEM 20)				
- 10	1013041	1 1	END, RACK				
- 11	1013042	2	NUT, HEX, 12MM				
- 12	1010116	1	FITTING, GREASE				
- 13	7540	1	SOCKET, VERTICAL, LEFT HAND				
			INCLUDES ITEMS 12 AND 15				
- 14	1035	1	PIN, COTTER				
- 15	7602	1	NUT, HEX, SLOTTED, 3/8-24				
- 16	7555	1	NUT, LEFT HAND, JAM, 1/2-20				
- 17	1012467	1	LINK, DRAG				
- 18	1624	3	BOLT, HEX, 3/8-16				
- 19	334	3	FLATWASHER, 3/8				
- 20	0 1012452 1		STEERING GEAR BOX ASSEMBLY				
]			INCLUDES ITEMS 1 THRU 5, 7 THRU 11 AND 21 THRU 30				
- 21	1013043	1	SCREW, RACK GUIDE				
- 22	1013044	1 1	LOCKNUT, RACK SCREW				
- 23	1013045	1	SPRING, RACK GUIDE PRESSURE				
- 24	1013046	1 1	GUIDE, STEERING RACK				
- 25	1013047	1	BOX, STEERING GEAR				
- 26	1013048	1	BUSHING, PINION				
- 27	NO #	1 1	PINION, STEERING (SEE ITEM 20)				
- 28	1012884	1	BALL BEARING				
- 29	1013051	1	RING-RETAINING, INTERNAL				
- 30	1013052	1	DUST SEAL, STEERING PINION				
- 31	1013031	1	RING-RETAINING, EXTERNAL				
- 32	1013030	1	WASHER, END				
- 33	1011930	1 1	DUST SEAL				
		i i					
		1 1					
L							





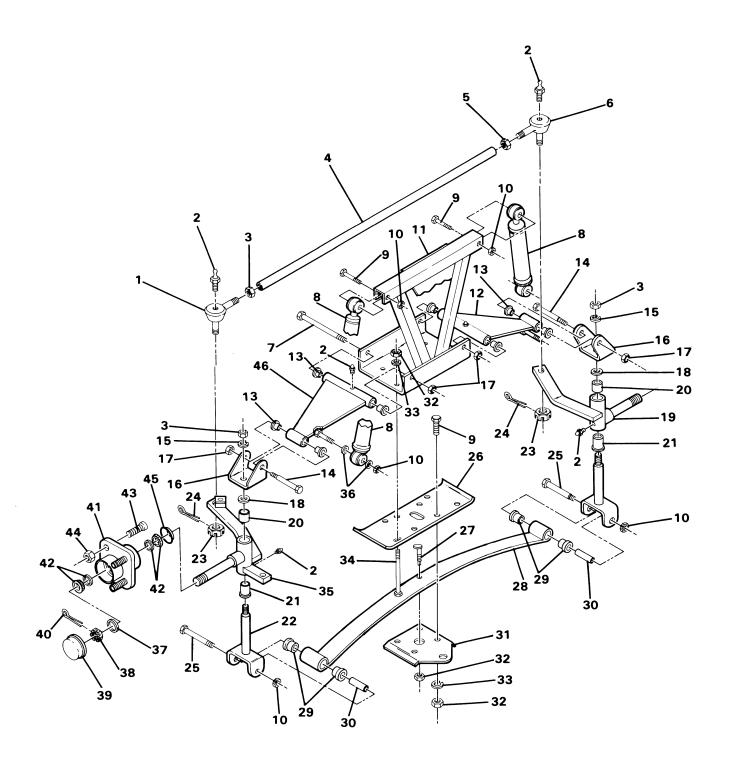


FIGURE 3-2. FRONT SUSPENSION ASSEMBLY. SEE LIST 3-2.



FRONT SUSPENSION ASSEMBLY

FIGURE-		1141170				
ITEM	PART NUMBER	UNITS	DESCRIPTION			
NUMBER		ASM	1 2 3 4			
2 -	NO #	1	FRONT SUSPENSION ASSEMBLY			
		1	FOR ILLUSTRATION, SEE FIGURE 3-2			
- 1	7539	1	JOINT, RIGHT HAND BALL			
			INCLUDES ITEM 23			
- 2 - 3	1015597	5	1/4-28 THREAD FORMING GREASE FITTING			
- 4	1308 1010219	3	NUT, 1/2-20 HEX			
- 5	7555	1 1	ROD, TIE			
- 6	7540	1	NUT, 1/2-20 LEFT HAND HEX			
	7540	ļ '	JOINT, LEFT HAND BALL INCLUDES ITEM 23			
- 7	1010126	2	BOLT, 3/8-16 SHOULDER HEX			
- 8	1014233	2	ABSORBER, SHOCK			
- 9	1624	6	BOLT, 3/8-16 HEX			
- 10	1010138	6	LOCKNUT, 3/8-16			
- 11	1012496	1	SHOCK SUPPORT WELD ASSEMBLY			
- 12	1015589	1	"A" PLATE SUBASSEMBLY (LEFT HAND)			
			INCLUDES ITEMS 2 AND 13			
- 13	7719	4	BUSHING, BRONZE			
- 14	1010125	2	BOLT, 3/8-16 SHOULDER HEX			
- 15	209	2	LOCKWASHER, 1/2			
- 16	1010117	2	CLEVIS, UPPER			
- 17	8754	4	LOCKNUT, 3/8-16 NYLON			
- 18	1010150	2	Washer, Thrust			
- 19	1010348	1	SPINDLE LEFT HAND ASSEMBLY			
			INCLUDES ITEMS 2, 20, AND 21			
- 20	8067	2	BUSHING, SPINDLE			
- 21	7048	2	BUSHING, 3/4 BRONZE			
- 22	1010121	2	KING PIN ASSEMBLY			
- 23	7602	2	NUT, 3/8-24 SLOTTED HEX			
- 24 - 25	1035	2	PIN, COTTER 3/32 X 1"			
- 25 - 26	8755 1010124	2	BOLT, 3/8-16 HEX			
- 27	8745	1 1	PLATE, FRONT SPRING MOUNTING			
- 28	1013867	1	ADJUSTER, FRONT SPRING ECCENTRIC			
	1010007	i ' i	SPRING, FRONT INCLUDES ITEMS 27 AND 32			
- 29	1015583	4	BUSHING, URETHANE			
- 30	1012303	2	BUSHING, 3/8 STEEL			
- 31	1014276	1	PLATE, FRONT SPRING RETAINER			
- 32	706	9	NUT, 3/8-16 HEX			
- 33	357	8	LOCKWASHER, 3/8			
- 34	1010200	4	BOLT, 3/8-16			
- 35	1010347	1	SPINDLE RIGHT HAND ASSEMBLY			
			INCLUDES ITEMS 2, 20 AND 21			
- 36	334	4	FLATWASHER, 3/8			
- 37	1010005	2	FLATWASHER, SPECIAL			
- 38	7840	2	NUT, 3/4-16 SLOTTED HEX			
- 39	1011887	2	COVER, DUST			
- 40 41	7910	2	PIN, COTTER 5/32 X 1"			
- 41	1011894	2	HUB ASSEMBLY			
- 42	1011202	,	INCLUDES ITEMS 42 AND 43			
- 42	1011393 1011304	4	BEARING, HUB PACKAGE (2 PIECES)			
- 43 - 44		8	STUD, LUG			
- 44 - 45	1011390 1013135	8 2	NUT, LUG			
- 45 - 46	1015135	1	SEAL, DUST "A" PLATE ASSEMBLY DIGHT HAND			
70	1010000	[' ["A" PLATE ASSEMBLY, RIGHT HAND INCLUDES ITEMS 2, 13 AND 29			
			MOLODEO HEIVIO 2, 10 AND 25			
Ll						





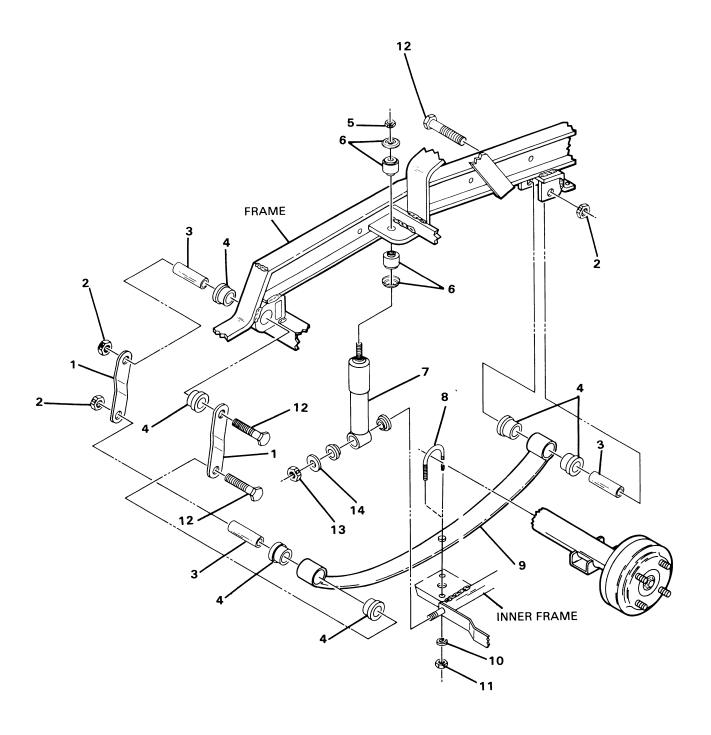


FIGURE 3-3. REAR SUSPENSION ASSEMBLY. SEE LIST 3-3.



REAR SUSPENSION ASSEMBLY

HEAR SUSPENSION ASSEMBLY						
FIGURE- ITEM NUMBER	PART NUMBER	UNITS PER ASM	DESCRIPTION 1 2 3 4			
3 -	NO #	1	REAR SUSPENSION ASSEMBLY			
	1012204	1	FOR ILLUSTRATION, SEE FIGURE 3-3			
- 1	1012304	4	REAR SPRING SHACKLE			
- 2 - 3	1010138 1012303	6	DIMPLED LOCKNUT, 3/8-16 UNC			
- 4	1012303	12	STEEL BUSHING URETHANE BUSHING			
- 5	1010145	2	NUT, 3/8-24 UNC HEX			
- 6	1011415	2	SHOCK ABSORBER CUSHION KIT			
- 7	1012781	1	SHOCK ABSORBER KIT			
·	1012701	1	INCLUDES ITEM 6			
- 8	1012180	2	"U" BOLT			
- 9	1012324	2	REAR SPRING			
- 10	357	4	LOCKWASHER, 3/8			
- 11	706	8	NUT, 3/8-16 UNC HEX			
- 12	8755	6	BOLT, HEX, 3/8-16 UNC X 3-3/8"			
- 13	1010188	2	DIMPLED LOCKNUT, 5/8-11			
- 14	1010193	2	FLATWASHER, 5/8			
		l				
		1				
		1				
		1				





Section IV BRAKE SYSTEM AND PEDAL GROUP

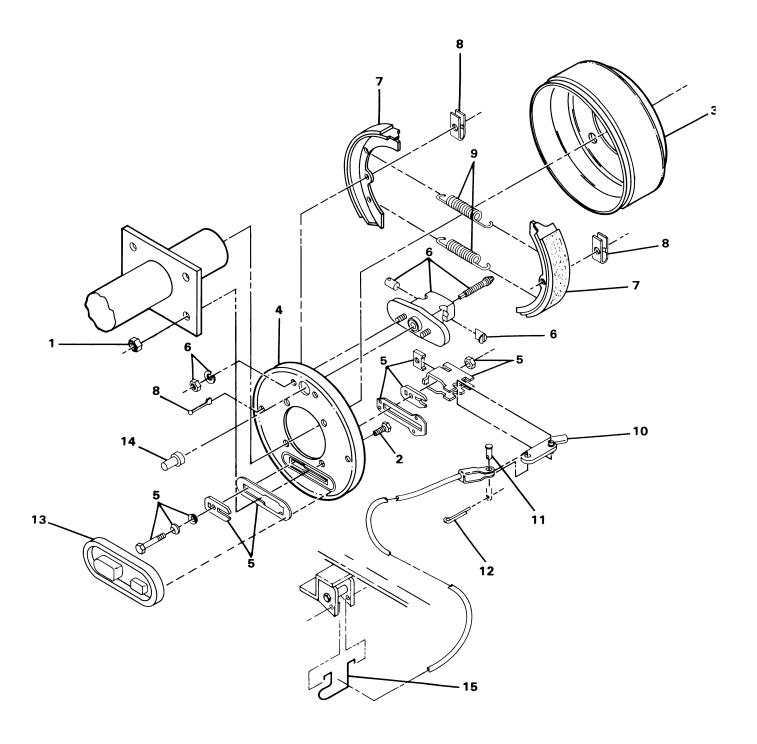


FIGURE 4-1. BRAKE CLUSTER, RIGHT HAND AND LEFT HAND. SEE LIST 4-1.



BRAKE CLUSTER, RIGHT HAND AND LEFT HAND

FIGURE-	B	UNITS	TARL CLOSTER, RIGHT HAND AND LEFT HAND		
ITEM NUMBER	PART NUMBER	PER ASM	DESCRIPTION		
		AUM	1234		
1 -	1011145	1	RIGHT HAND BRAKE CLUSTER COMPLETE		
			INCLUDES ITEMS 4 THRU 14		
	1011146	1	LEFT HAND BRAKE CLUSTER COMPLETE		
	ı		INCLUDES ITEMS 4 THRU 14		
			FOR ILLUSTRATION SEE FIGURE 4-1		
- 1	1013924	8	LOCKNUT, 5/16-24, GRADE 8		
- 2	1013923	8	BOLT, HEX HEAD, 5/16-24, GRADE 8		
	40444		(FOR CARS WITH DRIVE UNIT SERIAL NO. 6100217 AND EARLIER)		
- 2	1014153	8	BOLT, BRAKE CLUSTER MOUNTING		
- 3	1011107		(FOR CARS WITH DRIVE UNIT SERIAL NO. 6100218 AND LATER)		
- 4	1011137 1011494	2	DRUM, BRAKE		
- 4	1011154	1 1	PLATE BACKING, LEFT HAND		
- 5	1011165	1 1	PLATE BACKING, RIGHT HAND		
- 6	1011467	1 1	BRAKE ACTUATOR KIT		
Ĭ	1011407	1	ANCHOR BODY KIT		
- 7	1011463	1 1	INCLUDES ITEM 16		
- 8	1011466	1	BRAKE SHOE PACKAGE (4 PIECES) SHOE RETAINER KIT		
- 9	1011464	1 1	BRAKE SPRING PACKAGE		
- 10	1011297	2	ARM, BRAKE LEVER		
- 11	1010829	2	PIN, 5/16" CLEVIS		
- 12	1035	2	PIN, COTTER		
- 13	1010850	2	COVER, DUST		
- 14	1011303	2	CAP, ADJUSTMENT BOLT		
- 15	1013207	2	BRAKE CABLE HANGER		
ĺ					
		1 1			
1					
		1 1			
		1 1			
		1 1			
1					





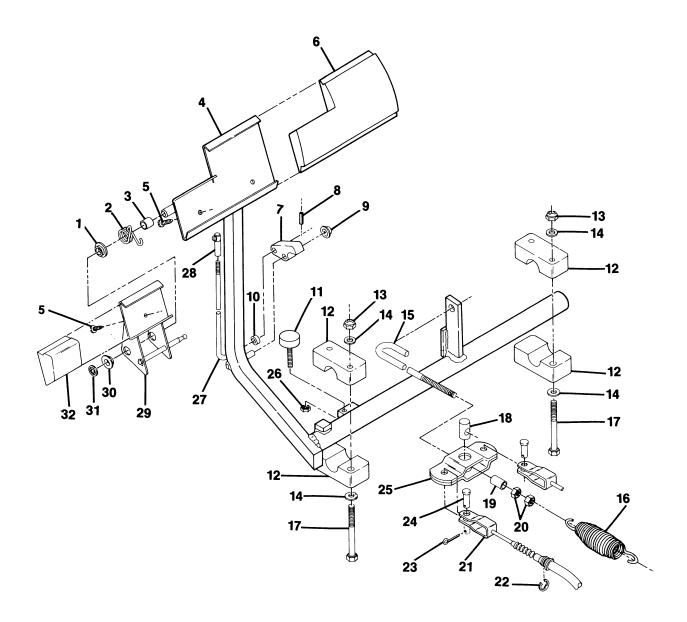


FIGURE 4-2. BRAKE PEDAL AND CABLE ASSEMBLY. SEE LIST 4-2.

ClubCar GASOLINE

BRAKE PEDAL AND CABLE ASSEMBLY

FIGURE- ITEM NUMBER	PART NUMBER	UNITS PER	DESCRIPTION
ROMBER		ASM	1234
2 -	NO #	1	BRAKE PEDAL AND CABLE ASSEMBLY
		'	FOR ILLUSTRATION SEE FIGURE 4-2
- 1	1032	2	NYLON BUSHING
- 2	1010933	1	TORSION SPRING
- 3	1010927	1	HILL BRAKE SPACER
- 4	1011406	1	BRAKE PEDAL KIT
			INCLUDES ITEMS 5 & 6
- 5	7716	6	SCREW, NO. 10-16 SHEET METAL
- 6	1013869	1	BRAKE PEDAL PAD
- 7	1016173	1	HILL BRAKE ROD AND PAWL KIT
			INCLUDES ITEMS 7 8, 9, 10 AND 27
- 8	1013591	1	1/8" ROLL PIN
- 9	1010877	1	NUT, 5/16 PUSH
- 10	1010805	1	HILL BRAKE ROD SLEEVE
- 11	1010878	1	BRAKE STOP
- 12	1011402	1	BRAKE MOUNTING BLOCK PACKAGE
- 13	7473	4	NUT, 5/16-18 NYLON LOCK
- 14	1241	8	WASHER, 5/16 FLAT
- 15	1010808	1 1	EQUALIZER ROD
- 16	1013532	1	SPRING, BRAKE RETURN TORSION
- 17	1010921	4	BOLT, 5/16-18 HEX
- 18	1010814	1 1	PIN, EQUALIZER PIVOT
- 19	1013855	1	SPACER EQUALIZER
- 20	1242	2	NUT, 5/16-18 HEX
- 21	1011403	2	BRAKE CABLE KIT
			INCLUDES ITEMS 22, 23, 24
- 22	1011779	4	RING, "E"
- 23	1035	2	PIN, COTTER
- 24	1010829	2	PIN, 5/16 CLEVIS
- 25	1010809	1	EQUALIZER WELD ASSEMBLY
- 26	1028	1	NUT, 1/4-20 HEX
- 27	1010804	1	ROD, HILL BRAKE
- 28	1010932	1 1	BALL JOINT, 1/4-28
- 29	1011418	1	HILL BRAKE KIT
1			INCLUDES ITEMS 1, 5, 29, 30, 31
- 30	1013876	1 1	NUT, 3/8 PUSH
- 31	1013870	1 1	PAD, HILL BRAKE
l			
l			
İ			





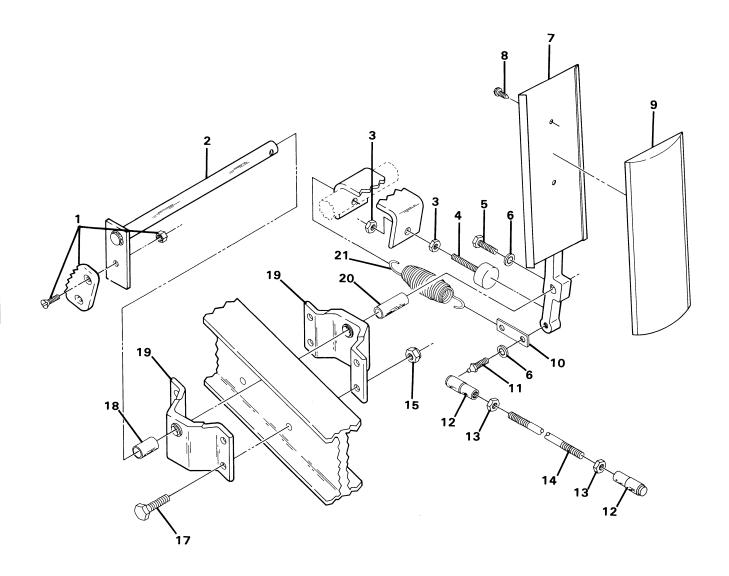


FIGURE 4-3. ACCELERATOR PEDAL ASSEMBLY. SEE LIST 4-3.



ACCELERATOR PEDAL ASSEMBLY

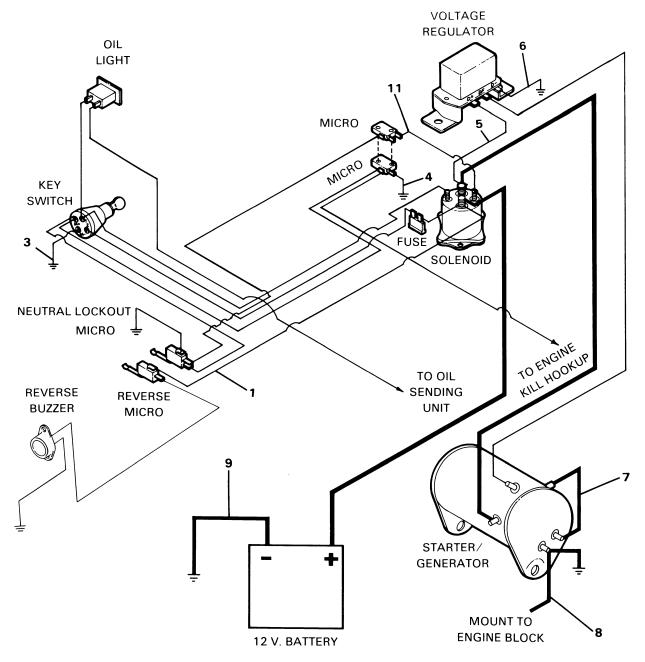
FIGURE-	PART	PART UNITS			
ITEM NUMBER	NUMBER	PER ASM	DESCRIPTION 1 2 3 4		
3 -	NO #	1	ACCELERATOR PEDAL ASSEMBLY		
			FOR ILLUSTRATION SEE FIGURE 4-3		
- 1	1011877	1	LATCH, HILL BRAKE		
- 2	1016116	1	ROD, ACCELERATOR PIVOT		
- 3	1028	2	NUT, 1/4-20 HEX		
- 4	1010878	1	STOP, BRAKE		
- 5	403	1	BOLT, 1/4-20 HEX		
- 6	8304	1	WASHER, 1/4" INT TOOTH LOCK		
- 7	1010969	1	ACCELERATOR PEDAL, ASSEMBLY		
- 8	7716	4	INCLUDES ITEMS 8, 9, 10, 11		
- 9	1013871	1	SCREW, #10-16 SHEET METAL PAD, ACCELERATOR		
- 10	1011691	1			
- 11	1010954	1	HANGER, ACCELERATOR PEDAL SPRING BALL STUD, 1/4-28		
- 12	1011734	2	BALL JOINT, 1/4-28 SPRING LOADED		
- 13	1011084	2	NUT, 1/4-28 JAM		
- 14	1012319	1	ROD, ACCELERATOR		
- 15	8233	4	LOCKNUT, 1/4-20 NYLON		
- 16	1012075	1	SPRING, EXTENSION		
- 17	7479	4	BOLT, 1/4-20 HEX		
- 18	1011699	1	SPACER, 1/2		
- 19	1011694	2	BRACKET, ACCELERATOR BEARING		
- 20	1011700	1	SPACER, ACCELERATOR		
		İ			
1					
j					
ļ					
1					







Section V ELECTRICAL SYSTEM



NOTE: ALL WIRES NOT LISTED ARE INCLUDED IN WIRE HARNESS P/N 1014118

FIGURE 5-1. FINAL ASSEMBLY, WIRING DIAGRAM, GAS CAR. SEE LIST 5-1.



FINAL ASSEMBLY, WIRING DIAGRAM, GAS CAR

FIGURE-	D4.D7	UNITS	
ITEM NUMBER	PART NUMBER	PER ASM	DESCRIPTION 1 2 3 4
		AUM	
1 -	NO #	1	FINAL ASSEMBLY WIRING DIAGRAM, GAS CAR
			FOR ILLUSTRATION SEE FIGURE 5-1
- 1	1014118	1	WIRE HARNESS
- 3	1012396	1	WIRE ASSEMBLY, #18 BLACK
- 4	1012397	1	WIRE ASSEMBLY, #18 BLACK
- 5	1012386	1	WIRE ASSEMBLY, #10 RED
- 6	1012388	1	WIRE ASSEMBLY, #10 BLACK
- 7	1012384	1	WIRE ASSEMBLY, #6 BLACK
- 8	1012385	1	WIRE ASSEMBLY, #6 BLACK
- 9 - 11	1012382	1	WIRE ASSEMBLY, #6 BLACK
-	1013600	1	WIRE ASSEMBLY, #18 ORANGE
		İ	
		İ	
		1	
		1	
		1	





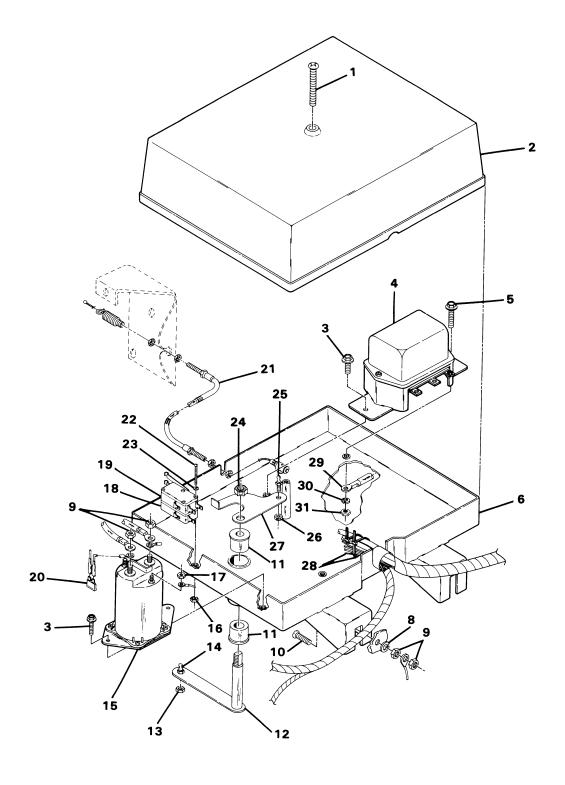


FIGURE 5-2. ELECTRICAL COMPONENT BOX ASSEMBLY. SEE LIST 5-2.



ELECTRICAL COMPONENT BOX ASSEMBLY

ITEM NUMBER	PART NUMBER	UNITS PER ASM	DESCRIPTION 1 2 3 4	
2 -	NO #	1	ELECTRICAL COMPONENT BOX WITH WIRE HARNESS	
			INCLUDES ALL ITEMS EXCEPT 8, 9, 10 AND 21	
Ì			FOR ILLUSTRATION SEE FIGURE 5-2	
- 1	1013176	1	SCREW PHILLIPS TRUSS HEAD, 1/4-20 X 2-1/2	
- 2	1012274	1	ELECTRICAL COMPONENT TRAY COVER	
- 3	1012285	3	1/4-20 UNC X 5/8 THREAD ROLLING SCREW	
- 4	1012422	1	VOLTAGE REGULATOR	
- 5	1013662	1	1/4-20 X 1-1/4 THREAD FORM SCREW	
- 6	1013073	1	ELECTRICAL COMPONENT BOX	
			INCLUDES ITEM 11	
- 8	7174	2	LOCKWASHER, 5/16	
- 9	1242	6	HEX NUT, 5/16-18	
- 10	1010435	2	CARRIAGE BOLT, 5/16-18 X 1.00	
- 11	7719	2	BRONZE BUSHING, 1/2 ID X 5/8 OD X 3/4 LONG	
- 12	1012269	1	ELECTRICAL BOX BELL CRANK SHAFT	
- 13	8717	1	INSERT LOCKNUT, 1/4-28 UNF NYLON	
- 14	1010954	1	BALL STUD, 1/4-28 UNF	
- 15	1013609	1	12 VOLT SOLENOID	
- 16	8057	2	HEX NUT, #4-40	
- 17	7893	2	HEX NUT, #10-32	
- 18	1014808	1 1	LIMIT SWITCH	
- 19	1014807	1	LIMIT SWITCH	
- 20	1012295	1	10 AMP FUSE	
- 21	1013158	1	ACCELERATOR CABLE	
- 22	1012594	2	MACHINE SCREW, #4-40 X 1-1/2	
- 23	8058	2	LOCKWASHER, #4	
- 24	1010138	1	DIMPLED LOCKNUT, 3/8-16 UNC	
- 25	1012353	1	BALL STUD, 1/4-28 UNF	
- 26	8449	1	DIMPLED LOCKNUT, 1/4-28	
- 27	1012272	1	ELECTRICAL BOX UPPER BELLCRANK	
- 28	8990	1	TIE WRAP	
- 29	1013663	1	GROUND WIRE ASSEMBLY	
- 30	451	1	1/4 LOCKWASHER	
- 31	1028	1	1/4-20 HEX NUT	
ļ				
- 1				
1				
- 1				
1				
1		1		





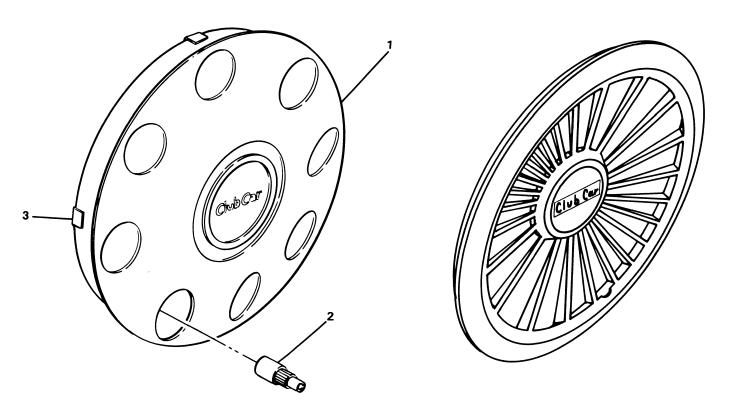


Section VI ACCESSORIES

ACCESSORIES INDEX

ACCESSORIES ILLUSTRATED

DESCRIPTION	PAGE NO.
Figure 6-1. Wheel Cover	6.2
Figure 6-2. Hake Holder	6-3
Figure 6-3. Sweater Basket	6-4
Figure 6-4. AM/FM Stereo Radio	6.5
Figure 6-5. Four-Passenger Conversion Kit	6-6
Figure 6-6. Sports Canopy Windshield	6-8
Figure 6-7. Canopy (4-Passenger)	6-10
rigure 6-8. Sports Canopy (Standard DS)	6-12
Figure 6-9. Iwo-Bag Attachment Kit (4-Passenger)	6-14
Figure 6-10. Four-Bag Attachment Kit (2-Passenger)	6-16
Figure 6-11. Irailer Hitch	6-18
Figure 6-12. Permanent Type Towing	6-20
Figure 6-13. Light Duty Tow Bar	6-22
Figure 6-14. Lighting Package	6-24
ACCESSORIES NOT ILLUSTRATE DESCRIPTION	IED PART NO.
Sandbucket Kit (Tan)	
_	1013173
Sandbucket Kit (Black)	1016049
Sandbucket Kit (Black) Number Decal - Rectangular	
Sandbucket Kit (Black)	
Sandbucket Kit (Black)	
Sandbucket Kit (Black) Number Decal - Rectangular Ice Chest Ashtray Kit Woodgrain Decal Kit	
Sandbucket Kit (Black) Number Decal - Rectangular Ice Chest Ashtray Kit Woodgrain Decal Kit Metallic Gold Pin Stripe Kit (50' Roll)	
Sandbucket Kit (Black) Number Decal - Rectangular Ice Chest Ashtray Kit Woodgrain Decal Kit Metallic Gold Pin Stripe Kit (50' Roll) Bagwell Protector Kit	
Sandbucket Kit (Black) Number Decal - Rectangular Ice Chest Ashtray Kit Woodgrain Decal Kit Metallic Gold Pin Stripe Kit (50' Roll) Bagwell Protector Kit Rear View Mirror Kit	1016049 1012173 1011933 1011230 1012091 1011179 1014725 1011524
Sandbucket Kit (Black) Number Decal - Rectangular Ice Chest Ashtray Kit Woodgrain Decal Kit Metallic Gold Pin Stripe Kit (50' Roll) Bagwell Protector Kit Rear View Mirror Kit Information Holder	1016049 1012173 1011933 1011230 1012091 1011179 1014725 1011524 1014825
Sandbucket Kit (Black) Number Decal - Rectangular Ice Chest Ashtray Kit Woodgrain Decal Kit Metallic Gold Pin Stripe Kit (50' Roll) Bagwell Protector Kit Rear View Mirror Kit Information Holder Snap-On Tee Holder	1016049 1012173 1011933 1011230 1012091 1011179 1014725 1011524 1014825 1013122
Sandbucket Kit (Black) Number Decal - Rectangular Ice Chest Ashtray Kit Woodgrain Decal Kit Metallic Gold Pin Stripe Kit (50' Roll) Bagwell Protector Kit Rear View Mirror Kit Information Holder Snap-On Tee Holder Hubodometer and Mounting Bracket	1016049 1012173 1011933 1011230 1012091 1011179 1014725 1011524 1014825 1013122 1010282
Sandbucket Kit (Black) Number Decal - Rectangular Ice Chest Ashtray Kit Woodgrain Decal Kit Metallic Gold Pin Stripe Kit (50' Roll) Bagwell Protector Kit Rear View Mirror Kit Information Holder Snap-On Tee Holder Hubodometer and Mounting Bracket Hourmeter Kit, 12 Volt	1016049 1012173 1011933 1011230 1012091 1011179 1014725 1011524 1014825 1013122 1010282 1013578
Sandbucket Kit (Black) Number Decal - Rectangular Ice Chest Ashtray Kit Woodgrain Decal Kit Metallic Gold Pin Stripe Kit (50' Roll) Bagwell Protector Kit Rear View Mirror Kit Information Holder Snap-On Tee Holder Hubodometer and Mounting Bracket Hourmeter Kit, 12 Volt Enclosure, Std. Car	1016049 1012173 1011933 1011230 1012091 101179 1014725 1014825 1013122 1010282 1013578 1013132
Sandbucket Kit (Black) Number Decal - Rectangular Ice Chest Ashtray Kit Woodgrain Decal Kit Metallic Gold Pin Stripe Kit (50' Roll) Bagwell Protector Kit Rear View Mirror Kit Information Holder Snap-On Tee Holder Hubodometer and Mounting Bracket Hourmeter Kit, 12 Volt Enclosure, Std. Car Enclosure, 4-Passenger	1016049 1012173 1011933 1011230 1012091 101179 1014725 1011524 1014825 1013122 1010282 1013578 1013132
Sandbucket Kit (Black) Number Decal - Rectangular Ice Chest Ashtray Kit Woodgrain Decal Kit Metallic Gold Pin Stripe Kit (50' Roll) Bagwell Protector Kit Rear View Mirror Kit Information Holder Snap-On Tee Holder Hubodometer and Mounting Bracket Hourmeter Kit, 12 Volt Enclosure, Std. Car Enclosure, 4-Passenger Scuffguard Kit	1016049 1012173 1011933 1011230 1012091 101179 1014725 1011524 1014825 1013122 1010282 1013578 1013132 1011517
Sandbucket Kit (Black) Number Decal - Rectangular Ice Chest Ashtray Kit Woodgrain Decal Kit Metallic Gold Pin Stripe Kit (50' Roll) Bagwell Protector Kit Rear View Mirror Kit Information Holder Snap-On Tee Holder Hubodometer and Mounting Bracket Hourmeter Kit, 12 Volt Enclosure, Std. Car Enclosure, 4-Passenger	1016049 1012173 1011933 1011230 1012091 101179 1014725 1014825 1013122 1010282 1013578 1013132 1011517 1014851



FIGURES 6-1A AND 6-1B. WHEEL COVERS (FLAT AND RIBBED SPORT). SEE LISTS 6-1A AND 6-1B.

FIGURE- ITEM NUMBER	PART NUMBER	UNITS PER ASM	DESCRIPTION 1 2 3 4
1A -	1012642	4	FLAT WHEEL COVER KIT INCLUDES ITEMS 1 AND 2
- 1	NO #	1	FLAT WHEEL COVER
- 2	1012641	1	AIR VALVE EXTENSION
- 3	1014452	A/R	HUBCAP CLIP
1B -	1014964	4	WHEEL COVER (RIBBED SPORT)
		1	

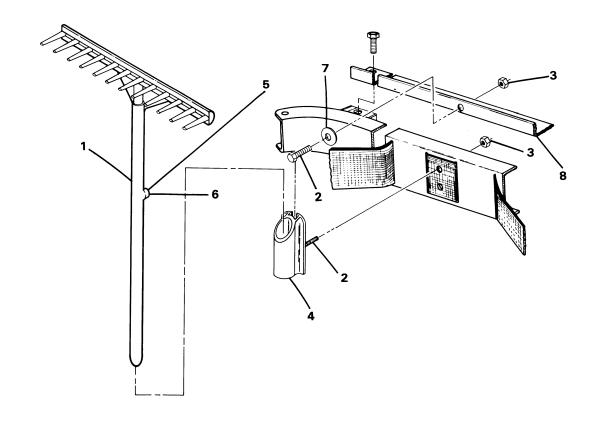


FIGURE 6-2. RAKE HOLDER. SEE LIST 6-2.

FIGURE- ITEM NUMBER	PART NUMBER	UNITS PER ASM	DESCRIPTION 1 2 3 4
2 -	1010408		RAKE AND RAKE HOLDER KIT INCLUDES ITEMS 1 THRU 4
- 1	1010236	1	RAKE ASSEMBLY
- 2	7847	2	BOLT 1/4-20 UNC x 3/4 HEX HEAD
- 3	8233	2	NUT, 1/4-20 LOCK
- 4	1013665	1	RAKE HOLDER KIT INCLUDES ITEMS 2 AND 3
- 5	1012565	1	#12 PHILLIPS HEAD SCREW
- 6	1010237	1	RAKE HANDLE STOP
- 7	1011697	1	Flatwasher, wide
- 8	1014402	1	MOUNTING BRACKET





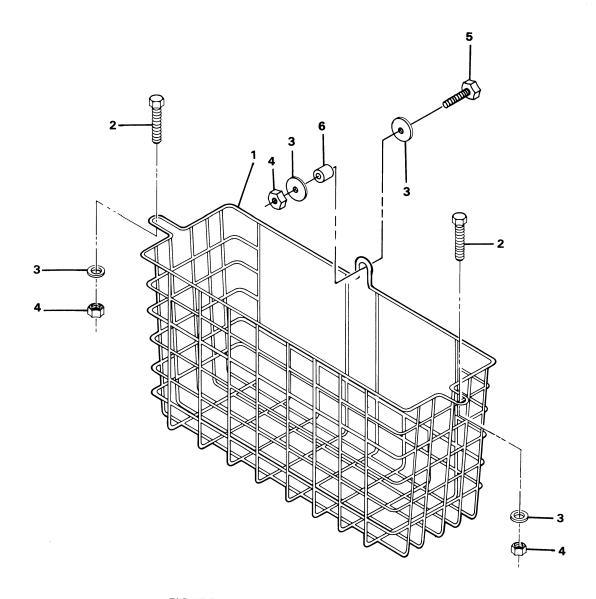


FIGURE 6-3. SWEATER BASKET. SEE LIST 6-3.

3 - 1014460 SWEATER BASKET KIT INCLUDES ITEMS 1 THRU 6 - 1 NO # 1 SWEATER BASKET - 2 304 2 BOLT, HEX HEAD 1/4-20 x 1" - 3 1011697 4 FLATWASHER, WIDE - 4 8233 3 LOCKNUT, NYLON, 1/4-20 - 5 8418 1 BOLT, HEX HEAD 1/4-20 x 1 1/2" - 6 1014482 1 SPACER	FIGURE- ITEM NUMBER	PART NUMBER	UNITS PER ASM	DESCRIPTION 1 2 3 4
	- 1 - 2 - 3 - 4 - 5	NO # 304 1011697 8233 8418	2 4 3 1	SWEATER BASKET KIT INCLUDES ITEMS 1 THRU 6 SWEATER BASKET BOLT, HEX HEAD 1/4-20 x 1" FLATWASHER, WIDE LOCKNUT, NYLON, 1/4-20 BOLT, HEX HEAD 1/4-20 x 1 1/2"



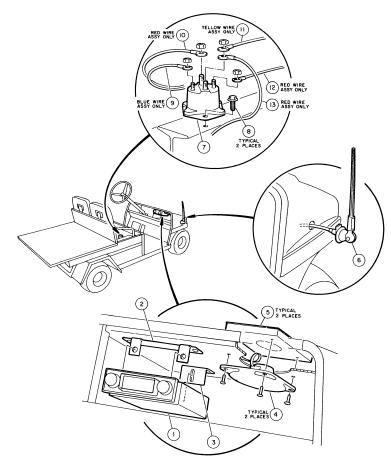
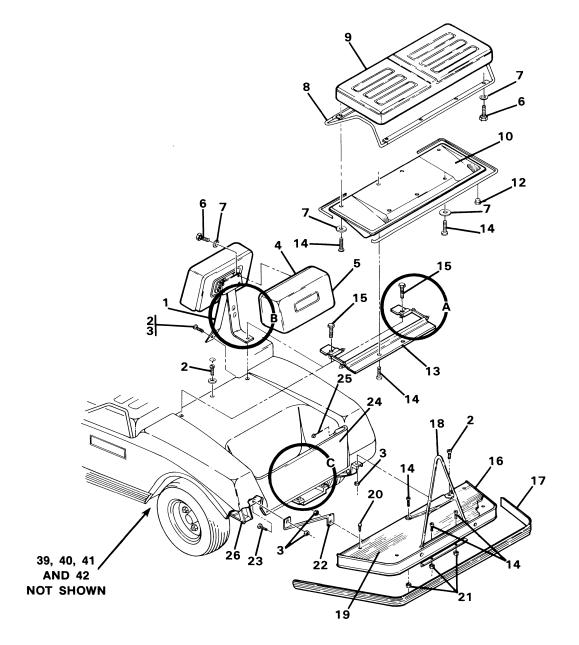


FIGURE 6-4. AM/FM STEREO RADIO. SEE LIST 6-4.

FIGURE- ITEM NUMBER	PART NUMBER	UNITS PER ASM	1 2 3 4 DESCRIPTION	•
4 -	1011658	1	AM/FM STEREO RADIO KIT INCLUDES ITEMS 1 THRU 23	
- 1	1015204	1	RADIO	
- 2	1015178	1 1	FRONT MOUNTING BRACKET	
- 3	1015176	1	REAR MOUNTING BRACKET	
- 4	1014534	1	SPEAKERS INCLUDES 2 SPEAKERS WITH MOUNTING HARDWARE	
- 5	1011696	2	SPEAKER INSULATION	
- 6	1015508	1	RADIO ANTENNA INCLUDES MOUNTING HARDWARE	
- 7	8016	1	SOLENOID	
- 8	1012285	2	HEX WASH HEAD SCREW, 1/4-20 X 5/8"	
- 9	1015206	1	BLUE WIRE ASSEMBLY, 63"	
- 10	1015183	1	RED WIRE ASSEMBLY, 62"	
- 11	1015184	1	YELLOW WIRE ASSEMBLY, 62"	
- 12	1015205	1	RED WIRE ASSEMBLY, 12"	
- 13	1015207	1 1	RED WIRE ASSEMBLY, 36"	
	NO #		MISC. INSTALLATION HARDWARE NOT SHOWN ON ILLUSTRATION	
- 14	1015185	2	WIRE NUT	
- 15	8104	2	SLOT ROUND HEAD SCREW, #10-32 X 3/4"	
- 16	183	3	FLATWASHER, #10	
- 17	8049	2	INTERNAL TOOTH LOCKWASHER, #10	
- 18	7893	2	HEX NUT, #10-32	
- 19	8248	2	PHILLIPS TRUSS HEAD SCREW, 1/4-20 X 3/4"	
- 20	1014306	2	WIDE FLATWASHER, 1/4" DIAMETER	
- 21	451	2	LOCKWASHER, 1/4" DIAMETER	
- 22	1028	2	HEX NUT, 1/4-20	
- 23	8990	4	WIRE TIE	







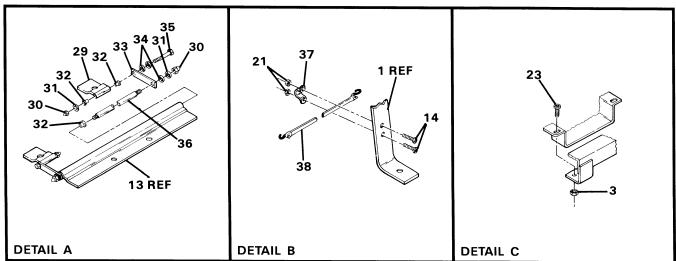


FIGURE 6-5. FOUR PASSENGER CONVERSION KIT. SEE LIST 6-5.



FOUR PASSENGER CONVERSION KIT

FIGURE-		UNITS	
ITEM NUMBER	PART NUMBER	PER	DESCRIPTION
		ASIM	1234
5 -	1014183	1	FOLID DASSENICED CONVERGION WE GUEST OF THE
-	1011513	i	FOUR PASSENGER CONVERSION KIT (BUFF SEAT)
- 1	1011182	2	FOUR-PASSENGER CONVERSION KIT (WHITE SEAT)
- 2	7410	2	SEAT BACK SUPPORT ASSEMBLY
- 3	7473	12	SCREW, PHILLIPS TRUSS HEAD, 5/16-18 x 1-1/4" LOCKNUT, NYLON, 5/16-18
- 4	1013938	4	SEAT BACK CAP (TAN)
- 4	1011231	4	SEAT BACK CAP (BEIGE)
- 4	1013335	4	SEAT BACK CAP (BLACK)
- 5	1015651-01	4	SEAT BACK ASSEMBLY (BUFF WITH TAN CAP)
- 5	1015651-02	4	SEAT BACK ASSEMBLY (WHITE WITH BLACK CAP)
- 5	1015651-03	4	SEAT BACK ASSEMBLY (NON-STANDARD WITH BLACK CAP)
- 5	1015651-04	4	SEAT BACK ASSEMBLY (WHITE WITH BEIGE CAP)
- 6	304	20	BOLT, HEX HEAD, 1/4-20 x 1"
- 7	8304	20	LOCKWASHER, INTERNAL TOOTH, 1/4"
- 8	1015671	1	ARMREST ASSEMBLY, SEAT BOTTOM KIT
- 9	1015648-01	1 1	SEAT BOTTOM ASSEMBLY (BUFF)
- 9	1015648-02	1	SEAT BOTTOM ASSEMBLY (WHITE)
- 9	1015648-03	1	SEAT BOTTOM ASSEMBLY (NON-STANDARD)
- 10	1011210	1	SEAT SUPPORT
- 12	1011389	1	RUBBER BUMPER PACKAGE
- 13	1011220	1	HINGE (LONG)
- 14	8251	14	SCREW, PHILLIPS TRUSS HEAD, 1/4-20 x 1"
- 15	1010577	2	BOLT, HEX HEAD, 5/16-18 x 1-1/2"
- 16	1011190	1	FOOTREST WELD ASSEMBLY
- 17	1011207	1	BUMPER GUARD
- 18	1011309	1	HANDRAIL
- 19	1014998	1	FOOTREST MAT
- 20	1010434	4	PLASTIC BARRELS
- 21	8233	7	LOCKNUT, NYLON 1/4-20
- 22	1011204	2	CONNECTING BAR
- 23	1218	8	BOLT, HEX HEAD, 5/16-18 x 1-1/4"
- 24	1011348	1	REAR PANEL
- 25	7532	4	POP RIVET, 3/16"
- 26	1014675	2	SPRING REAR (CRI, 4 PASS)
- 29	1011221	2	HINGE (SHORT)
- 30	1010628	4	NUT, CENTERLOCK CAP
- 31	1010695	6	CURVED SPRING WASHER
- 32	8028	6	NYLON BUSHING
- 33	1011224	2	HINGE LINKAGE ARM
- 34	332	2	FLATWASHER, 1/4"
- 35	1012159	2	BOLT, HEX HEAD, 1/4-20 x 2-3/4"
- 36	1011222	1	HINGE PIN (LONG)
- 37	1011235	2	CORD RÉTAINER
- 38	1011238	1	BUNGIE CORD — DIPPED
- 39	1014902	2	U-BOLT
- 40	1014549	2	BUMPER MOUNT NOT SHOWN
- 41	1014552	2	BUMPER
- 42	1014901	2	SPACER J
- 43 - 44	1016072 1241	1 12	36 VOLT SOLENOID (NOT INCLUDED IN KIT) {NOT SHOWN} 5/16" FLATWASHER





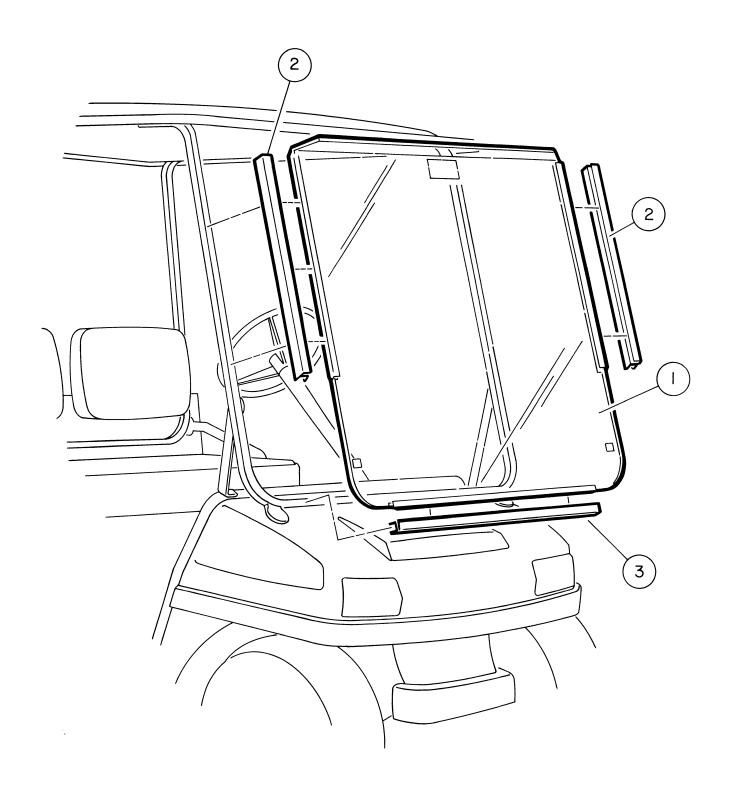


FIGURE 6-6. SPORTS CANOPY WINDSHIELD. SEE LIST 6-6.



SPORTS CANOPY WINDSHIELD

FIGURE- ITEM NUMBER	PART NUMBER	UNITS PER ASM	DESCRIPTION
ITEM		PER	SPORTS CANOPY WINDSHIELD KIT INCLUDES ITEMS 1 THRU 5 WINDSHIELD WINDSHIELD CHANNEL (SIDES) WINDSHIELD CHANNEL (BOTTOM) BUMPER VINYL SEALANT 30" (SEE ITEM 7) VINYL TRIM EXTRUSION (ORDER BY FEET ONLY) VINYL SEALANT 23" (SEE ITEM 7)





6-9

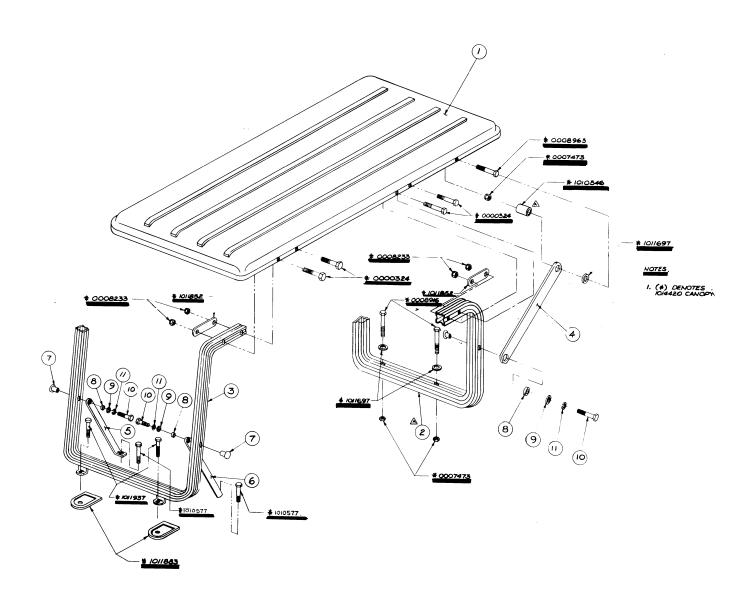


FIGURE 6-7. CANOPY (4-PASSENGER). SEE LIST 6-7.



CANOPY (4-PASSENGER)

TTEM NUMBER NUMBER PER ASM 1 2 3 7 - 1014434 1 FOL 1014898 1 FOL 1014899 1 CC 1 1014899 1 CC 1 1014419 1 RC 1011868 1 WC 1011868 1 WC 1011862 1 KC 1011865 1 KC 1011865 1 KC 1011865 1 KC 1011878 4 CC 1011878 4 CC 1011878 1 CC		UNITS	FIGURE-
7 - 1014434 1 FOUNT 1014898 1 FOUNT 1014899 1 CC 1 1014419 1 RC 1 1014899 1 CC 1 1014419 1 RC 1 1011938 2 RC 1 1011862 1 KC 1 1011865 1 KC 1 1011878 4 CC 1 1011878 4 CC 1 1011964 1 CC 1 1011964 1 CC 1 1011964 1 CC 1 1011965 1 CC 1 1011964 1 CC 1 1011965 1 CC 1 1011964 1 CC 1 1011965 1 CC 1 1011966 1 CC 1	DESCRIPTION	PER	ITEM
1014898 1 FOUL 1014423 1 C 1 1014899 1 C 2 1014419 1 R 3 1011868 1 W 4 1011938 2 R 5 1011862 1 K 6 1011865 1 K 7 1011878 4 C 8 1010237 4 B 9 1011964 4 1 - 10 1703 4 1 - 11 1011965 4 1,	4	ASM	 NUMBER
1014898 1 FOUL 1014423 1 C 1 1014899 1 C 2 1014419 1 R 3 1011868 1 W 4 1011938 2 R 5 1011862 1 K 6 1011865 1 K 7 1011878 4 C 8 1010237 4 B 9 1011964 4 1 - 10 1703 4 1 - 11 1011965 4 1,			 _
- 1	UR PASSENGER CANOPY KIT (BEIGE)	1	/ -
- 1	UR PASSENGER CANOPY KIT (WHITE)	1 1	,
- 2 1014419 1 R - 3 1011868 1 W - 4 1011938 2 R - 5 1011862 1 K - 6 1011865 1 K - 7 1011878 4 C - 8 1010237 4 B - 9 1011964 4 1 - 10 1703 4 1 - 11 1011965 4 1	CANOPY AND TRIM ASSEMBLY (BEIGE)		
- 3	CANOPY AND TRIM ASSEMBLY (WHITE)	1 1	
- 4 1011938 2 R - 5 1011862 1 K - 6 1011865 1 K - 7 1011878 4 C - 8 1010237 4 B - 9 1011964 4 1 10 1703 4 1 11 1011965 4 1.	REAR CANOPY BRACE	1 1	
- 5 1011862 1 K - 6 1011865 1 K - 7 1011878 4 C - 8 1010237 4 B - 9 1011964 4 1 10 1703 4 1 11 1011965 4 1.	VINSHIELD FRAME ASSEMBLY	1 1	
- 6 1011865 1 K - 7 1011878 4 C - 8 1010237 4 B - 9 1011964 4 1, - 10 1703 4 1, - 11 1011965 4 1,	REAR CANOPY BRACE KNEE BRACE — RIGHT	1 1	
- 7 1011878 4 C - 8 1010237 4 B - 9 1011964 4 1. - 10 1703 4 1. - 11 1011965 4 1.	NEE BRACE — LEFT	1 1	
- 8 1010237 4 B - 9 1011964 4 1, - 10 1703 4 1, - 11 1011965 4 1,	CAPPED TEENUT		
- 9 1011964 4 1. - 10 1703 4 1. - 11 1011965 4 1.	BUSHING	1 1	- 8
- 10 1703 4 1, - 11 1011965 4 1,	/4" FLATWASHER	1 1	- 9
- 11 1011965 4 1,	/4-20 X 1.5 HEX HEAD BOLT	1 1	ı .
	/4" LOCKWASHER	1 1	
	-PASSENGER MOUNTING HARDWARE KIT (* INDICATES ITEMS IN KIT)	1 1	- 12





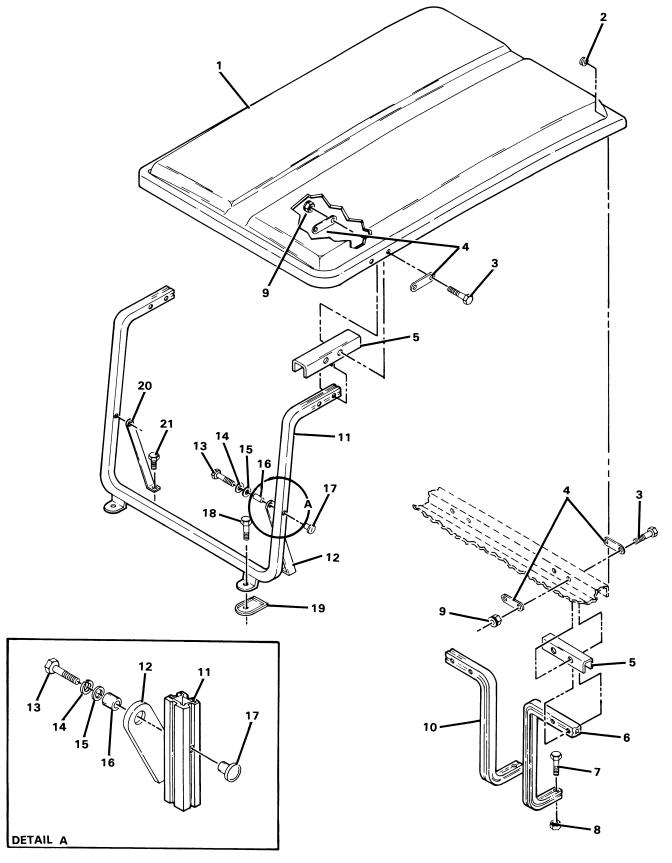


FIGURE 6-8. SPORTS CANOPY (STANDARD DS). SEE LIST 6-8.



SPORTS CANOPY (STANDARD DS)

FIGURE	FIGURE- UNITS UNITS				
ITEM NUMBER	PART NUMBER	UNITS PER ASM	DESCRIPTION 1 2 3 4		
8 -	1011886		SPORTS CANOPY (DS) KIT (BEIGE)		
	1014538		SPORTS CANOPY (DS) KIT (WHITE)		
			DOES NOT INCLUDE ITEMS 7 AND 8		
		1	FOR ILLUSTRATION, SEE FIGURE 6-10		
- 1	1011871	1	CANOPY ASSEMBLY (BEIGE)		
- 1	1014558	1	CANOPY ASSEMBLY (WHITE)		
- 2	1011942	2	MODIFIED GROMMET		
- 3	7311	8	BOLT, HEX HEAD, 1/4-20 x 2"		
- 4	1011852	8	CANOPY TRIM PLATE		
- 5	1012008	4	SIDE CANOPY SUPPORT		
- 6	1011855	1	LEFT REAR BRACE		
- 7	8916	2	BOLT, HEX HEAD, 5/16-18 x 2"		
- 8	7473	2	LOCKNUT, NYLON, 5/16-18		
- 9	8233	8	LOCKNUT, NYLON, 1/4-20		
- 10	1011856	1	RIGHT REAR BRACE		
- 11	1011868	1	WINDSHIELD FRAME ASSEMBLY		
- 12	1011865	1	KNEE BRACE — LEFT		
- 13	1703	2	BOLT, HEX HEAD, 1/4-20 x 1-1/2"		
- 14	1011964	2	LOCKWASHER, 1/4, STAINLESS STEEL		
- 15	1011965	2	FLATWASHER, 1/4, STAINLESS STEEL		
- 16	1010237	2	BUSHING		
- 17	1011878	2	CAPPED TEENUT		
- 18	1011937	2	BOLT, HEX HEAD, W/NYLON PATCH, 5/16-18 x 1-1/4"		
- 19	1011883	2	WINDSHIELD FRAME MOUNTING PAD		
- 20	1011862	1	KNEE BRACE — RIGHT		
- 21	1218	2	BOLT, HEX HEAD, 5/16-18 x 1-1/4"		
		1 1			
		1 1			
		1 1			





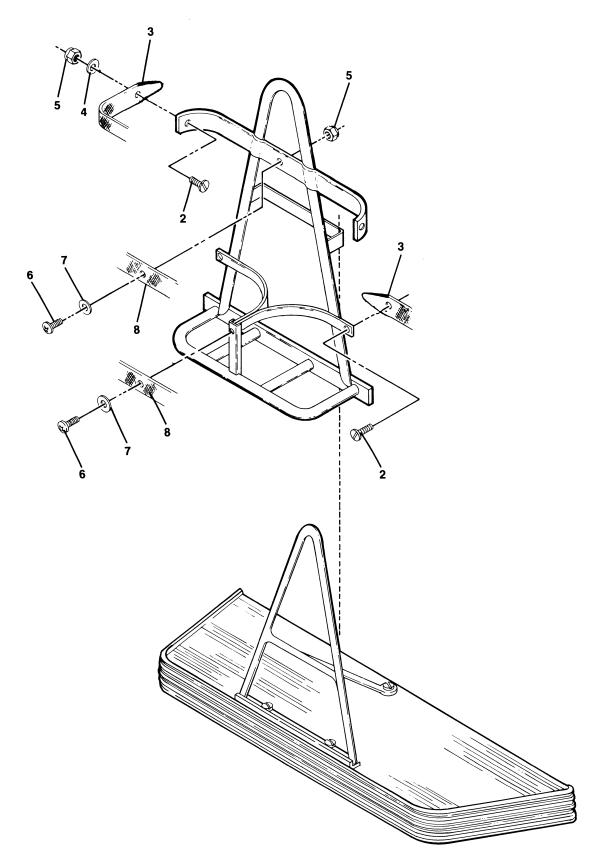


FIGURE 6-9. 2-BAG ATTACHMENT KIT (4-PASSENGER). SEE LIST 6-9.



2-BAG ATTACHMENT KIT (4-PASSENGER)

9 - 1011519 2-BAG ATTACHMENT KIT (4-PASSENGER) INCLUDES ALL ITEMS FOR ILLUSTRATION, SEE FIGURE 6-9 - 1 1011563 1 2-BAG ATTACHMENT WELD ASSEMBLY - 2 1107 4 SCREW, FLAT HEAD, 1/4-20 - 3 7935 4 BAG RACK STRAP	
INCLUDES ALL ITEMS FOR ILLUSTRATION, SEE FIGURE 6-9 - 1 1011563 1 2-BAG ATTACHMENT WELD ASSEMBLY - 2 1107 4 SCREW, FLAT HEAD, 1/4-20 - 3 7935 4 BAG RACK STRAP	
INCLUDES ALL ITEMS	
FOR ILLUSTRATION, SEE FIGURE 6-9 - 1	
- 1 1011563 1 2-BAG ATTACHMENT WELD ASSEMBLY - 2 1107 4 SCREW, FLAT HEAD, 1/4-20 - 3 7935 4 BAG RACK STRAP	
- 2 1107 4 SCREW, FLAT HEAD, 1/4-20 - 3 7935 4 BAG RACK STRAP	
, site intercental	
1 . 1 . 1	
- 4 332 4 FLATWASHER, 1/4 - 5 8233 6 LOCKNUT NYLON 1/4 20	
200111011, 1172011, 174-20	
- 6 8419 2 SCREW, PHILLIPS, 1/4-20 - 7 1011578 2 FLATWASHER, 1/4	
- 8 8463 2 LONG BAG STRAP	
2 LONG BAG STRAF	
	İ
	i
	ļ
	ļ





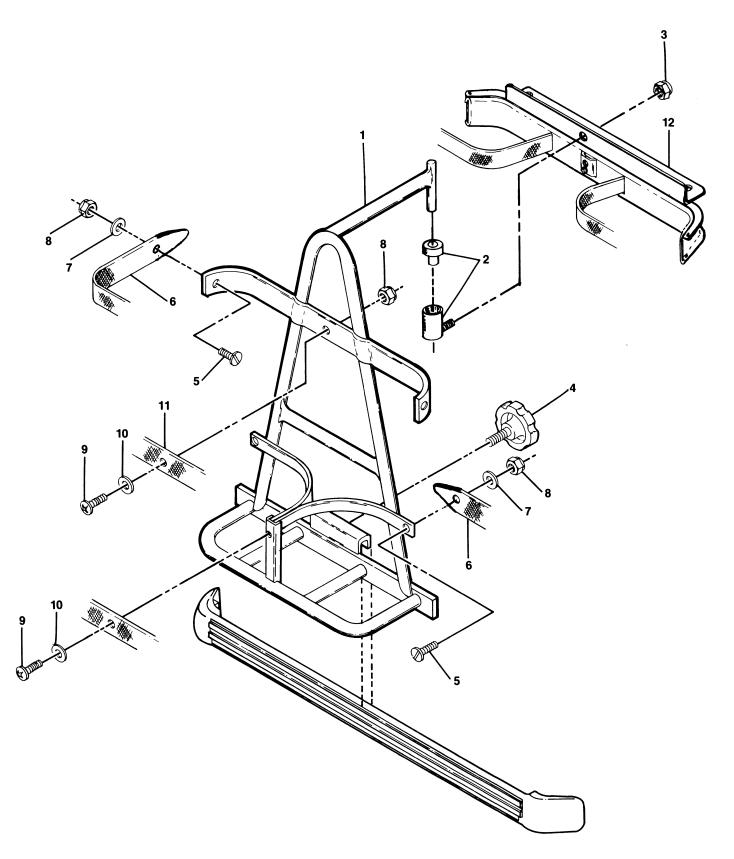


FIGURE 6-10. 4-BAG ATTACHMENT KIT (2-PASSENGER). SEE LIST 6-10.



4-BAG ATTACHMENT KIT (2-PASSENGER)

-	FIGURE- DADY UNITS				
ITEM NUMBER	PART NUMBER	UNITS PER ASM	DESCRIPTION 1 2 3 4		
10 -	1011907		4-BAG ATTACHMENT KIT (2-PASSENGER)		
			INCLUDES ALL ITEMS		
- 1	NO.#		FOR ILLUSTRATION, SEE FIGURE 6-10		
- 2	NO # 1011910	1 1	4-BAG ATTACHMENT WELD ASSEMBLY		
	1011310	'	STEM CAVITY AND BUSHING ASSEMBLY		
- 3	8233	1	INCLUDES ITEM 3 LOCKNUT, NYLON, 1/4-20		
- 4	1011761	1	KNOB		
- 5	1107	4	SCREW, FLAT HEAD, 1/4-20		
- 6	7935	4	BAG RACK STRAP		
- 7	332	4	FLATWASHER, 1/4		
- 8	8233	6	LOCKNUT, NYLON, 1/4-20		
- 9	8419	2	SCREW, PHILLIPS, 1/4-20		
- 10	1011578	2	Flatwasher, 1/4		
- 11	8463	2	LONG BAG STRAP		
- 12	1014402	1	MOUNTING BRACKET		
		i			





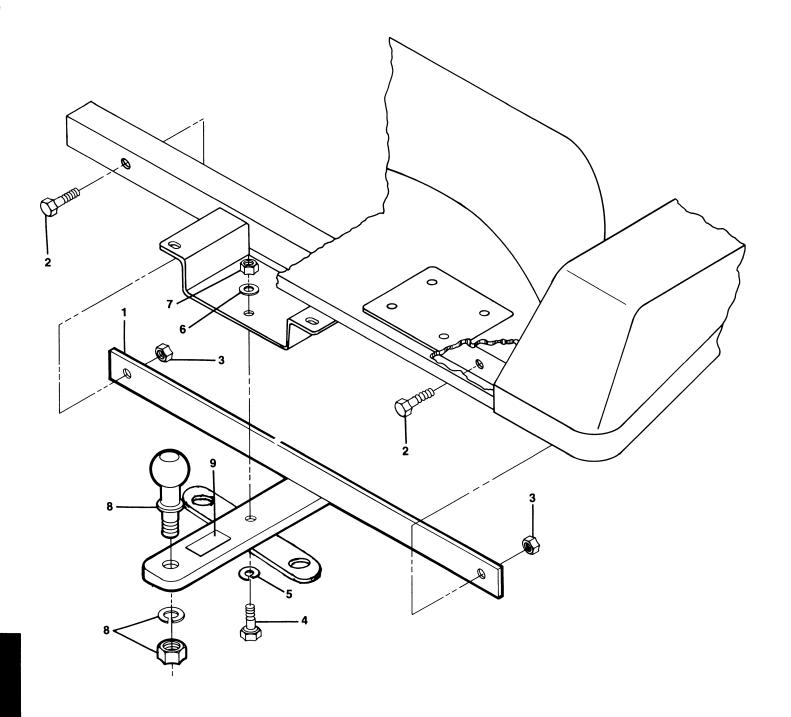


FIGURE 6-11. TRAILER HITCH. SEE LIST 6-11.

ClubCar ®

TRAILER HITCH

FIGURE- ITEM NUMBER	PART NUMBER	UNITS PER ASM	1 2 3 4
11 -	1011522		TRAILER HITCH KIT INCLUDES ITEMS 1 THRU 9
			FOR ILLUSTRATION, SEE FIGURE 6-11
- 1	1011550	1	TRAILER HITCH WELD ASSEMBLY
- 2 - 3	1218	2	BOLT, HEX HEAD, 5/16-18 x 1-1/4"
- 4	7473 1624	2	LOCKNUT, NYLON, 5/16-18
- 5	357	1 1	BOLT, HEX HEAD, 3/8-16 x 1-1/2"
- 6	808	'	LOCKNUT, 3/8
- 7	706	1	FLATWASHER, 3/8 NUT, HEX, 3/8-16
- 8	1011546	1 1	TRAILER BALL W/NUT AND LOCKWASHER
- 9	1011553	1	TRAILER HITCH DECAL
			THE REPORT OF SECAL
		1 ,	
1			
1			
		1 1	
		1 1	
1			
		1 1	
		1 1	
1			





6-19

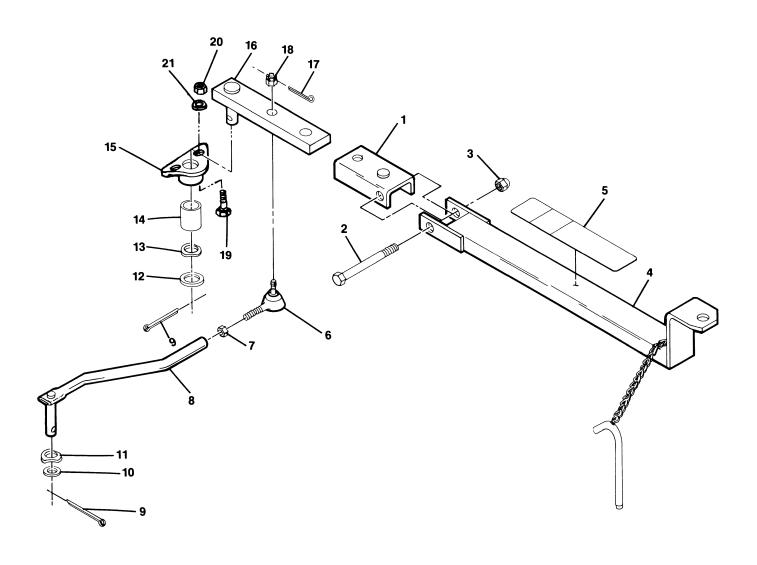


FIGURE 6-12. 1980 PERMANENT TYPE TOWING. SEE LIST 6-12.



PERMANENT TYPE TOWING

FIGURE-	8	UNITS	
ITEM NUMBER	PART NUMBER	PER ASM	DESCRIPTION
12 -	1010037	1	TOW BAR ASSEMBLY
		j	INCLUDES ITEMS 1 THRU 5
-	1014378	1	PERMANENT TOWING INSTALLATION KIT
	404000		INCLUDES ITEMS 6 THRU 21
- 1 - 2	1010034	1	CHANNEL WELD ASSEMBLY
- 3	8755	1 1	BOLT, HEX HEAD, 3/8-16 x 3"
- 4	8754 1010032		LOCKNUT, NYLON, 3/8-16 UNC
- 5	1010032	1 1	TOW BAR WELD ASSEMBLY
- 6	7539	1	TOW BAR LABEL
·	7333	'	SOCKET ASSEMBLY, RIGHT HAND
- 7	1308	1	INCLUDES ITEM 18
- 8	1010029	1	NUT, HEX, 1/2-20 UNF
- 9	7910	2	STEERING ARM WELD ASSEMBLY PIN, COTTER, 5/32 x 1"
- 10	1010028	1	FLATWASHER, 1/2"
- 11	1010039	1	WAVE SPRING WASHER, 1/2"
- 12	1010005	1	FLATWASHER, 3/4"
- 13	1010040	1	WAVE SPRING WASHER, 3/4"
- 14	1014282	1	BRONZE BEARING
- 15	1014278	1	PERMANENT TOWING ATTACHMENT INCLUDES ITEM 14
- 16	1010035	1	TOWING LUG WELD ASSEMBLY
- 17	1035	1	PIN, COTTER, 3/32" x 1"
- 18	7602	1	NUT, SLOTTED HEX, 3/8-24 UNF
- 19	320	2	SCREW, 3/8-16 X 1.00 HEX HEAD
- 20	706	2	NUT, HEX 3/8"
- 21	357	2	LOCKWASHER, 3/8"
Ì			
		1 1	
		1 1	





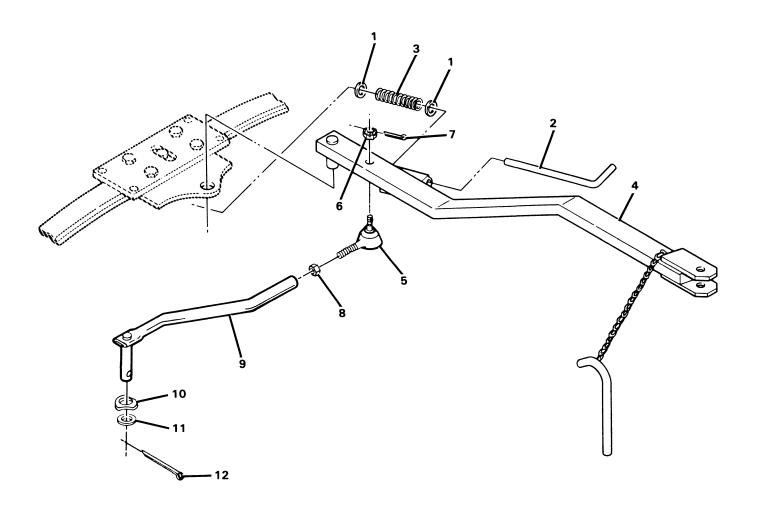


FIGURE 6-13. LIGHT DUTY TOW BAR. SEE LIST 6-13.



LIGHT DUTY TOW BAR

FIGURE-		HAUTE	
ITEM NUMBER	PART NUMBER	UNITS PER ASM	DESCRIPTION
13 -	8708	ł	LIGHT DUTY TOW BAR COMPLETE
			INCLUDES ITEMS 1 THRU 12
			FOR ILLUSTRATION, SEE FIGURE 6-13
- 1	334	2	FLATWASHER, 3/8 (SPECIAL)
- 2	8725	1	SAFETY PLUNGER
- 3	1010317	1	COMPRESSION SPRING
- 4	8701	1	TOW BAR BODY SUB ASSEMBLY
- 5	7539	1	SOCKET ASSEMBLY, RIGHT HAND
			INCLUDES ITEM 6
- 6	7602	1	NUT, SLOTTED HEX, 3/8-24 UNF
- 7	1035	2	PIN, COTTER, 3/32 x 1"
- 8	1308	1	NUT, HEX, 1/2-20
- 9	1010029	1	STEERING ARM WELD ASSEMBLY
- 10	1010039	1	WAVE SPRING WASHER
- 11	1010028	1	WASHER
- 12	7910	1	PIN, COTTER, 5/32 x 1"
		1 1	
		1 1	
:			
		1 1	
Ì			
		1 1	
		1 1	
		1 !	





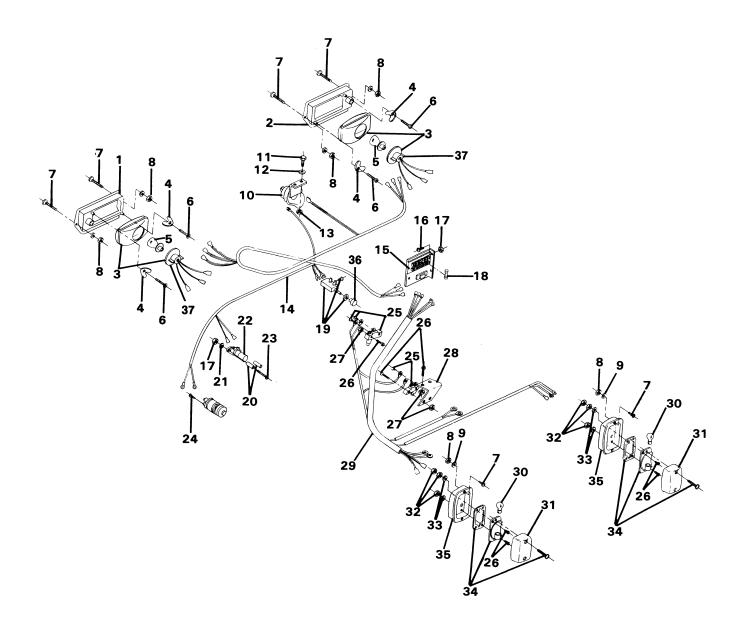


FIGURE 6-14. LIGHTING PACKAGE. SEE LIST 6-14.



LIGHTING PACKAGE

FIGURE- ITEM PART NUMBER		PART PER DESCRIPTION		
NUMBER		ASM	1 2 3 4	
14 -	1013804	1	LIGHTING PACKAGE COMPLETE	
- 1	1014176		LIGHTING PACKAGE — COMPLETE BEZEL & REFLECTOR ASSEMBLY — LEFT	
- 2	1014177	l i	BEZEL & REFLECTOR ASSEMBLY — RIGHT	
- 3	1014167	2	HEADLAMP	
		-	INCLUDES ITEMS 5 AND 37	
- 4	1014156	4	BRACKET — LAMP MOUNTING	
- 5	1014180	2	BULB — HEADLAMP	
- 6	1010715	4	SCREW — #10-14 TRI-LOB TRUSS HEAD	
- 7	1011498	8	SCREW — #8-32 OVAL COUNTERSUNK HEAD MACHINE	
- 8	1011571	8	NUT — #8-32 HEX	
- 9	1011610	5	FLATWASHER — #8	
- 10	4029	1	HORN AND BRACKET ASSEMBLY	
- 11	304	2	BOLT, HEX HEAD, 1/4-20 UNC x 1"	
- 12	332	2	FLATWASHER, 1/4"	
- 13	8233	2	LOCKNUT, 1/4-20 NYLON	
- 14 15	1013795	1	WIRE HARNESS HEADLIGHT	
- 15 16	1011502	1	TERMINAL BLOCK AND FUSE PANEL ASSEMBLY	
- 16 - 17	8104	2	SCREW, ROUND HEAD, #10-32 x 3/4"	
- 17 - 18	7893	4	NUT, HEX, #10-32	
	8106	3	FUSE, 20 AMP	
- 19	4034	1	LIGHT SWITCH	
- 20	1010010		INCLUDES ITEM 36	
- 20	1010910	2	STAND OFF DIMMER SWITCH	
- 22	8049 1010889	2	LOCKWASHER, #10 INTERNAL TOOTH	
- 23		1	DIMMER SWITCH	
- 24	1010909	2	SCREW, ROUND HEAD, #10-32 x 1-1/4"	
- 25	1013443 1011439	1	HORN BUTTON — FLOOR MOUNTED	
- 26	1011557	2 10	OVERTRAVEL PLUNGER SWITCH	
- 27	1011229	6	SCREW, SLOTTED PAN HEAD, #6-32 x 1" LOCKNUT, "K", #6-32 UNC	
- 28	1011742	1		
- 29	1015516	1 1	BRAKE LIGHT SWITCH BRACKET WIRE HARNESS TAILLIGHT	
- 30	1011582	2	TAILLIGHT BULB	
- 31	1011843	2	TAILLIGHT LENS	
- 32	1011558	6	NUT, HEX HEAD, #6-32 UNC	
- 33	7591	4	FLATWASHER, #6	
- 34	1016618	2	TAILLIGHT	
		-	INCLUDES ITEMS 30 AND 31	
- 35	1011497	2	TAILLIGHT BEZEL	
- 36	1013857	1	KNOB — LIGHT SWITCH	
- 37	1015575	2	HEADLAMP SOCKET	
- 38	8990	9	TIE WRAP	
- 39	1014179		HEADLIGHT ASSEMBLY — LEFT	
1			INCLUDES ITEMS 1, 2, 3, 4, AND 6	
- 40	1014178		HEADLIGHT ASSEMBLY — RIGHT	
1			INCLUDES ITEMS 2, 3, 4, AND 6	
ļ				
İ				
ı				
ŀ				
1				
i				
1				
1] 1		
į		1 1		
		1 1		





Section VII MAINTENANCE SERVICE TOOLS

DESCRIPTION	PART NO.
Internal Retaining Pliers	4040500
Buttery Load Tester, 12 VOIL	
Cidtor forsion Spring 1001	404000
Brake Adjusting Tool	1012806
Fiberglass Repair Kit	1013582
Volt Ohm Meter	1012093
Continuity lester	
Retaining Ring Pliers (45° External) Retaining Ring Pliers (90° Internal)	1011273
Retaining Ring Pliers (90° Internal)	1012549
Keyswitch Tool	1012560
Seal Puller	1012801
Bearing Puller Wedge Attachment	1012809
Bearing Puller Wedge Attachment	1012811
Tachometer	1012812
Flywheel Puller Drive Clutch Puller	1012800
Drive Clutch Puller	1012802
Clutch Alignment Tool	1012803
Touch-Up Paint - Beige	1012805
Touch-Up Paint - White	1011981
Transmission Tool Kit	1013145
Drive and Driven Clutch 1001 Kit	101111
Drive Unit Pinion Seal Tool	1014114
Drive Unit Axle Seal Tool	1014161
Throttle Pivot Bushing Tool	1014162
Steering Column Bearing Press Tool	1014163
Steering Column Retaining Ring Tool	1014261
Battery Terminal Protector	1014259
Dry Graphite Lubricant	1014305
Governor Guard	1016040
Flexible Cowl Repair Kit	1014000
Flexible Cowl Paint Repair Kit	1015491

Please refer to the appropriate Maintenance and Service Manual for proper tool application.

